





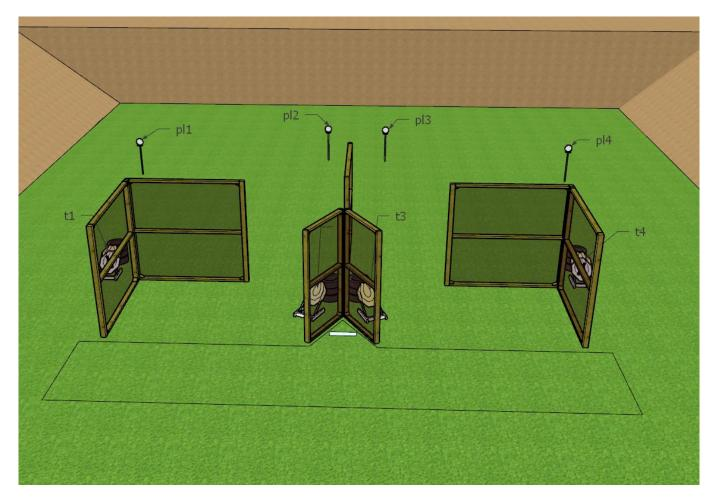


| COF | | STAGE 1 | | | | | |
|---------------------|-------------------|---|--------------|-----------------------|-------------------|--|--|
| Targets | IPSC Targets | IPSC Mini-Targets | IPSC Poppers | IPSC Mini- Poppers | IPSC Metal Plates | | |
| Targets | 9 | - | 5 | - | 1 | | |
| Rounds to be Scored | | | 24 | | | | |
| Gun Ready Position | Loaded (Option | 1). | | | | | |
| Start Position | Standing anywh | ere inside the desig | nated area | | | | |
| Start Signal | Audible signal | | | | | | |
| Procedure | After the audible | After the audible start signal, engage all targets. | | | | | |
| Remarks | - | | | | | | |







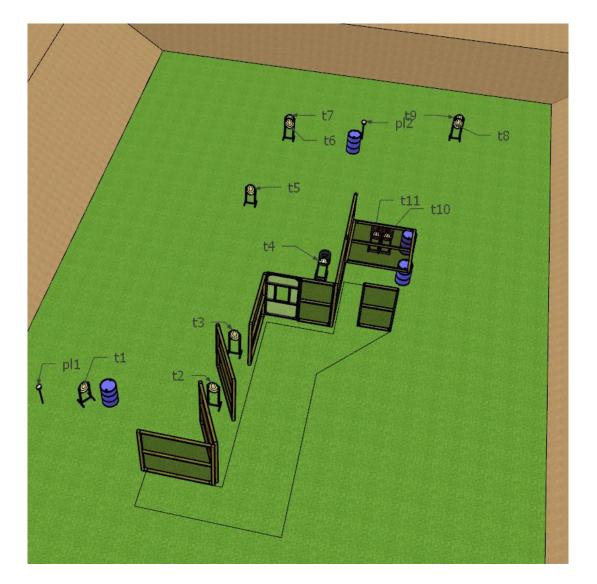


| COF | STAGE 2 | | | | | | |
|---------------------|-------------------|---|-------------------|-----------------------|-------------------|--|--|
| Targets | IPSC Targets | IPSC Mini-Targets | IPSC Poppers | IPSC Mini- Poppers | IPSC Metal Plates | | |
| Targets | 4 | - | - | - | 4 | | |
| Rounds to be Scored | | | 12 | | | | |
| Gun Ready Position | Unloaded (Optio | on 3). Chamber and | Magwell empty. | | | | |
| Start Position | Standing inside | the designated area, | toes touching the | e mark. | | | |
| Start Signal | Audible signal | | | | | | |
| Procedure | After the audible | After the audible start signal, engage all targets. | | | | | |
| Remarks | - | | | | | | |







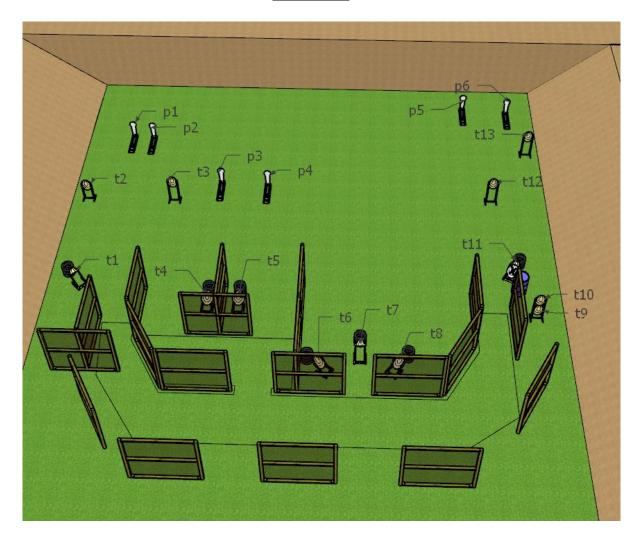


| COF | STAGE 3 | | | | | | |
|---------------------|-------------------|----------------------|----------------|-----------------------|-------------------|--|--|
| Targets | IPSC Targets | IPSC Mini-Targets | IPSC Poppers | IPSC Mini- Poppers | IPSC Metal Plates | | |
| | 11 | - | - | - | 2 | | |
| Rounds to be Scored | | 24 | | | | | |
| Gun Ready Position | Loaded (Option | 1) | | | | | |
| Start Position | Standing anywhe | ere inside the desig | nated area | | | | |
| Start Signal | Audible signal | | | | | | |
| Procedure | After the audible | start signal, engag | e all targets. | | | | |
| Remarks | - | | | | | | |










| COF | STAGE 4 | | | | | |
|---------------------|-------------------|---|--------------|-----------------------|-------------------|--|
| Targets | IPSC Targets | IPSC Mini-Targets | IPSC Poppers | IPSC Mini- Poppers | IPSC Metal Plates | |
| Turgets | 13 | - | 6 | - | - | |
| Rounds to be Scored | | | 32 | | | |
| Gun Ready Position | Loaded (Option | 1) | | | | |
| Start Position | Standing anywh | ere inside the design | nated area | | | |
| Start Signal | Audible signal | | | | | |
| Procedure | After the audible | After the audible start signal, engage all targets. | | | | |
| Remarks | - | | | | | |







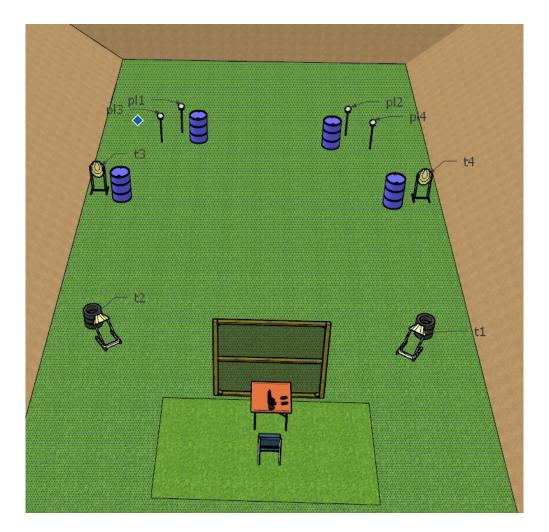


| COF | STAGE 5 | | | | | |
|---------------------|-------------------|---|--------------|-----------------------|-------------------|--|
| Targets | IPSC Targets | IPSC Mini-Targets | IPSC Poppers | IPSC Mini- Poppers | IPSC Metal Plates | |
| Targets | 5 | - | - | - | 2 | |
| Rounds to be Scored | | | 12 | | | |
| Gun Ready Position | Loaded (Option | 1) | | | | |
| Start Position | Standing anywh | ere inside the desig | nated area | | | |
| Start Signal | Audible signal | | | | | |
| Procedure | After the audible | After the audible start signal, engage all targets. | | | | |
| Remarks | - | | | | | |







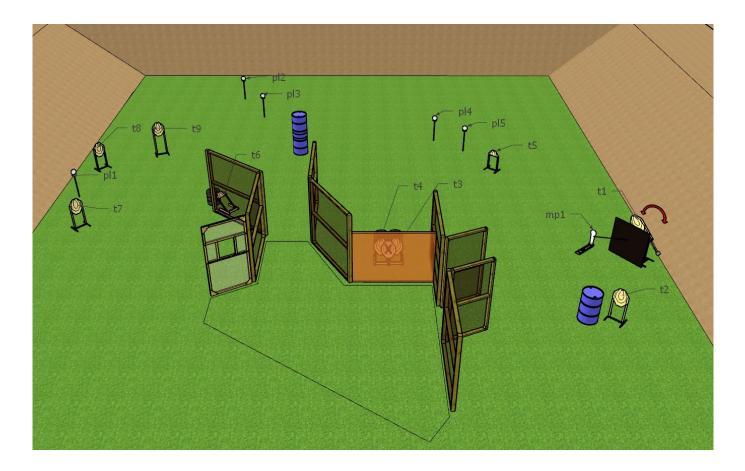


| COF | | STAGE 6 | | | | | | |
|---------------------|-------------------|---|------------------|-----------------------|-------------------|--|--|--|
| Targets | IPSC Targets | IPSC Mini-Targets | IPSC Poppers | IPSC Mini- Poppers | IPSC Metal Plates | | | |
| Turgets | 5 | - | - | 2 | - | | | |
| Rounds to be Scored | | | 12 | | | | | |
| Gun Ready Position | Loaded (Option | 1), Loaded gun and | magazines on the | e table. | | | | |
| Start Position | Standing anywh | ere inside the design | nated area | | | | | |
| Start Signal | Audible signal | | | | | | | |
| Procedure | After the audible | After the audible start signal, engage all targets. | | | | | | |
| Remarks | - | | | | | | | |







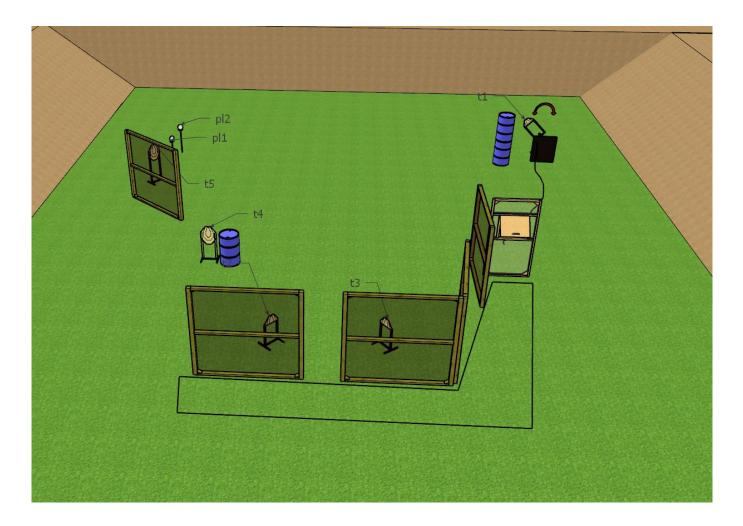


| COF | | | STAGE 7 | | | | | |
|---------------------|-------------------|-----------------------|--------------------|-----------------------|-------------------|--|--|--|
| Targets | IPSC Targets | IPSC Mini-Targets | IPSC Poppers | IPSC Mini- Poppers | IPSC Metal Plates | | | |
| Targets | 9 | - | - | 1 | 4 | | | |
| Rounds to be Scored | | 24 | | | | | | |
| Gun Ready Position | Loaded (Option | 1) | | | | | | |
| Start Position | Standing anywh | ere inside the design | nated area | | | | | |
| Start Signal | Audible signal | | | | | | | |
| Procedure | After the audible | e start signal, engag | e all targets. | | | | | |
| Remarks | IPSC mini popp | er mp1 activates mo | oving target t1 as | indicated. Targe | t stays visible | | | |










| COF | | STAGE 8 | | | | | | |
|---------------------|-------------------|-----------------------|--------------------|-----------------------|-------------------|--|--|--|
| Targets | IPSC Targets | IPSC Mini-Targets | IPSC Poppers | IPSC Mini- Poppers | IPSC Metal Plates | | | |
| | 5 | - | - | - | 2 | | | |
| Rounds to be Scored | | 12 | | | | | | |
| Gun Ready Position | Loaded (Option | Loaded (Option 1) | | | | | | |
| Start Position | Standing anywh | ere inside the design | nated area | | | | | |
| Start Signal | Audible signal | | | | | | | |
| Procedure | After the audible | e start signal, engag | e all targets. | | | | | |
| Remarks | Window activate | es moving target t1 | as indicated. Targ | get stays visible. | | | | |





<u>CCP</u>




| COF | STAGE 6 | | | | | | |
|---------------------|---|-----------------------|--------------------|-----------------------|-------------------|--|--|
| Targets | IPSC Targets | IPSC Mini-Targets | IPSC Poppers | IPSC Mini- Poppers | IPSC Metal Plates | | |
| Targets | 4 | - | 6 | - | - | | |
| Rounds to be Scored | | 12 | | | | | |
| Gun Ready Position | Loaded (Option 2). Magazine filled and fitted, chamber empty and the action | | | | | | |
| Gun Keauy I Oshion | closed | | | | | | |
| Start Position | Feets on marks, | weak hand touchin | g the sword facing | g downrange as o | demonstrated. | | |
| Start Signal | Audible signal | | | | | | |
| Procedure | After the audible | e start signal, engag | e all targets. | | | | |
| Remarks | | activates moving ta | | | visible. | | |
| | IPSC popper p2 | activates BONUS | moving target tb a | is indicated. | | | |









| COF | | STAGE 10 | | | | | | |
|---------------------|-------------------|-----------------------|---------------------|-----------------------|-------------------|--|--|--|
| Targets | IPSC Targets | IPSC Mini-Targets | IPSC Poppers | IPSC Mini- Poppers | IPSC Metal Plates | | | |
| Targets | | 1 | - | | | | | |
| Rounds to be Scored | | 24 | | | | | | |
| Gun Ready Position | Loaded (Option | 1) | | | | | | |
| Start Position | Standing anywh | ere inside the design | nated area | | | | | |
| Start Signal | Audible signal | | | | | | | |
| Procedure | After the audible | e start signal, engag | e all targets. | | | | | |
| Remarks | IPSC mini popp | er p1 activates mov | ing target t1 as in | dicated. Target s | tays visible. | | | |










| COF | STAGE 11 | | | | | | |
|---------------------|-------------------|-----------------------|-------------------|-----------------------|-------------------|--|--|
| Targets | IPSC Targets | IPSC Mini-Targets | IPSC Poppers | IPSC Mini- Poppers | IPSC Metal Plates | | |
| Targets | 6 | - | - | - | - | | |
| Rounds to be Scored | | 12 | | | | | |
| Gun Ready Position | Unloaded (Optio | on 3). Chamber and | Magwell empty. | | | | |
| Start Position | Standing inside | the designated area, | toes touching the | mark. | | | |
| Start Signal | Audible signal | | | | | | |
| Procedure | After the audible | e start signal, engag | e all targets. | | | | |
| Remarks | - | | | | | | |










| COF | STAGE 12 | | | | | |
|---------------------|-------------------|---|-------------------|-----------------------|-------------------|--|
| Targets | IPSC Targets | IPSC Mini-Targets | IPSC Poppers | IPSC Mini- Poppers | IPSC Metal Plates | |
| Targets | 11 | - | - | - | 2 | |
| Rounds to be Scored | | | 24 | | | |
| Gun Ready Position | (Option 1). Load | led Gun on table. | | | | |
| Start Position | Standing inside | the designated area, | heels touching th | e mark. | | |
| Start Signal | Audible signal | | | | | |
| Procedure | After the audible | After the audible start signal, engage all targets. | | | | |
| Remarks | - | | | | | |







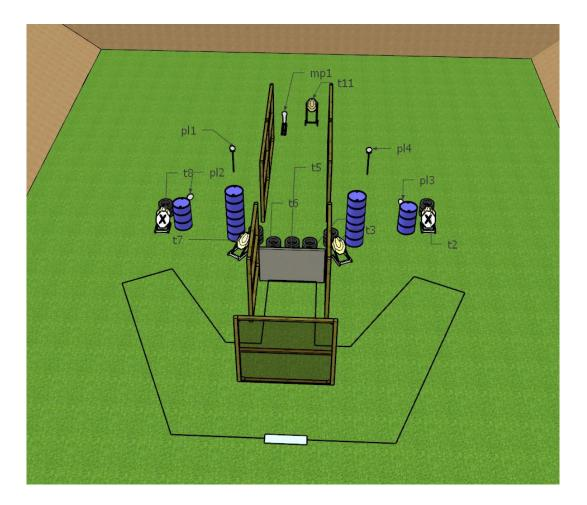


| COF | STAGE 13 | | | | | |
|---------------------|---|-------------------|--------------|-----------------------|-------------------|--|
| Targets | IPSC Targets | IPSC Mini-Targets | IPSC Poppers | IPSC Mini- Poppers | IPSC Metal Plates | |
| | 4 | - | - | - | 3 | |
| Rounds to be Scored | 11 | | | | | |
| Gun Ready Position | Loaded (Option 1) | | | | | |
| Start Position | Standing anywhere inside the designated area | | | | | |
| Start Signal | Audible signal | | | | | |
| Procedure | After the audible start signal, engage all targets. | | | | | |
| Remarks | Window w1 activates moving target t1 as indicated. Target stays visible. Window w2 activates moving target t2 as indicated. Target stays visible | | | | | |









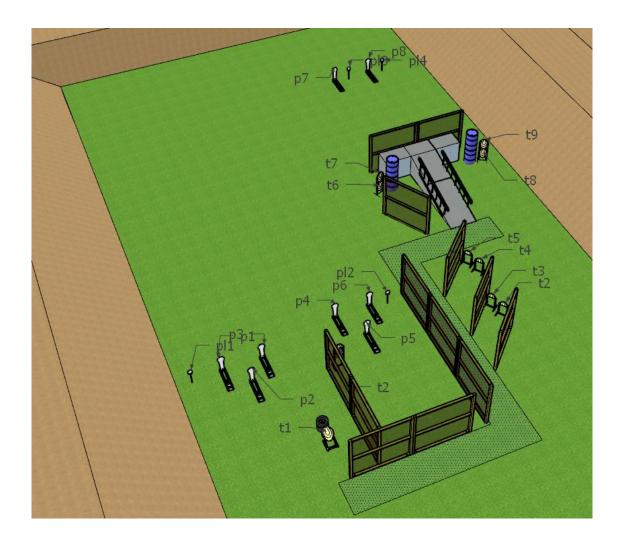
| COF | STAGE 14 | | | | | |
|---------------------------|---|-------------------|--------------|-----------------------|-------------------|--|
| Targets | IPSC Targets | IPSC Mini-Targets | IPSC Poppers | IPSC Mini- Poppers | IPSC Metal Plates | |
| | 8 | - | - | 1 | 4 | |
| Rounds to be Scored | 21 | | | | | |
| Gun Ready Position | Loaded (Option 1) | | | | | |
| Start Position | Standing inside the designated area, heels touching the mark. | | | | | |
| Start Signal | Audible signal | | | | | |
| Procedure | After the audible start signal, engage all targets. | | | | | |
| Remarks | IPSC mini popper p1 activates moving target t1 and t2 as indicated. Target stays visible. | | | | | |









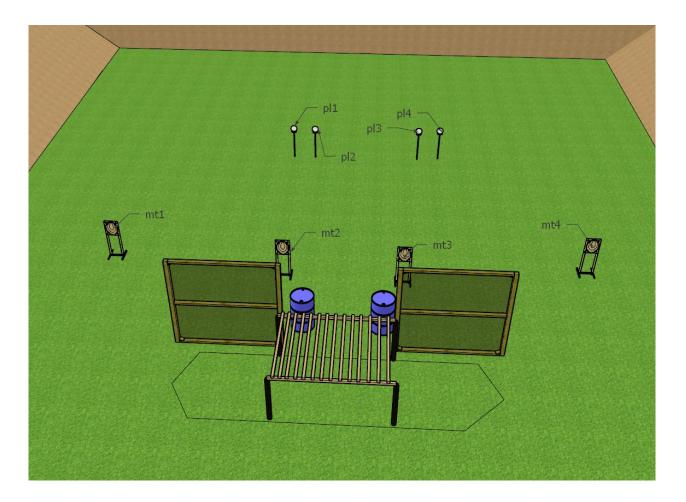


| COF | STAGE 15 | | | | | |
|---------------------|---|-------------------|--------------|-----------------------|-------------------|--|
| Targets | IPSC Targets | IPSC Mini-Targets | IPSC Poppers | IPSC Mini- Poppers | IPSC Metal Plates | |
| | 10 | - | 8 | - | 4 | |
| Rounds to be Scored | 32 | | | | | |
| Gun Ready Position | Loaded (Option 1) | | | | | |
| Start Position | Standing anywhere inside the designated area | | | | | |
| Start Signal | Audible signal | | | | | |
| Procedure | After the audible start signal, engage all targets. | | | | | |
| Remarks | - | | | | | |









| COF | STAGE 16 | | | | | |
|---------------------|---|-------------------|--------------|-----------------------|-------------------|--|
| Targets | IPSC Targets | IPSC Mini-Targets | IPSC Poppers | IPSC Mini- Poppers | IPSC Metal Plates | |
| | - | 4 | - | - | 4 | |
| Rounds to be Scored | 12 | | | | | |
| Gun Ready Position | Loaded (Option 1) | | | | | |
| Start Position | Standing anywhere inside the designated area | | | | | |
| Start Signal | Audible signal | | | | | |
| Procedure | After the audible start signal, engage all targets. | | | | | |
| Remarks | - | | | | | |