

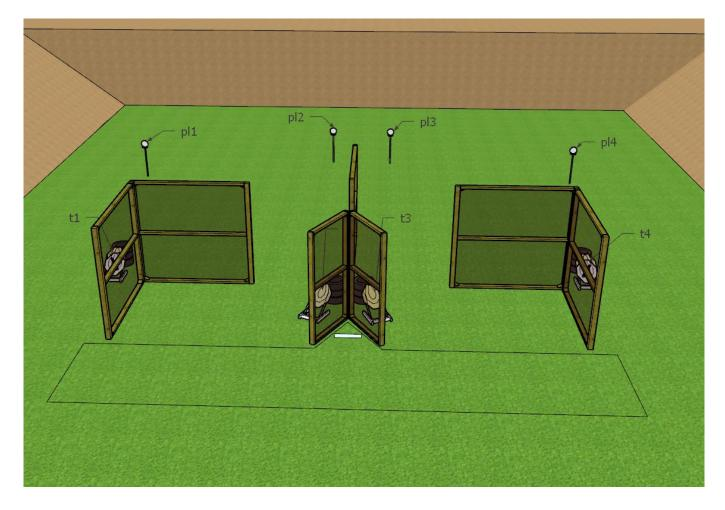




COF	STAGE 1						
Targets	IPSC Targets	IPSC Mini-Targets	IPSC Poppers	IPSC Mini- Poppers	IPSC Metal Plates		
Targets	9	-	5	-	1		
Rounds to be Scored		•	24				
Gun Ready Position	-						
Start Position	Standing anywh	ere inside the desig	nated area				
Start Signal	Audible signal						
Procedure	After the audible	After the audible start signal, engage all targets.					
Remarks	-						



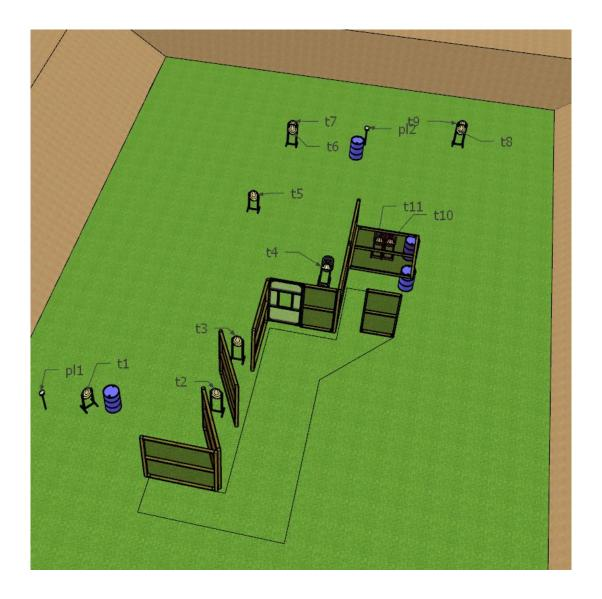




COF	STAGE 2					
Targets	IPSC Targets	IPSC Mini-Targets	IPSC Poppers	IPSC Mini- Poppers	IPSC Metal Plates	
Targets	4	-	-	-	4	
Rounds to be Scored			12			
Gun Ready Position	Chamber and Ma	agwell empty.				
Start Position	Standing inside	he designated area,	toes touching the	e mark.		
Start Signal	Audible signal					
Procedure	After the audible	After the audible start signal, engage all targets.				
Remarks	-					



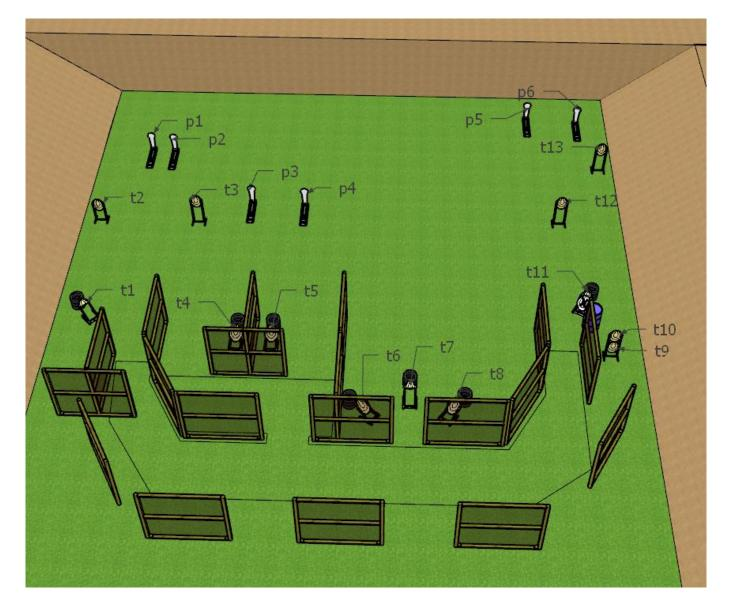




COF	STAGE 3					
Tourota	IPSC Targets	IPSC Mini-Targets	IPSC Poppers	IPSC Mini- Poppers	IPSC Metal Plates	
Targets	11	-	-	-	2	
Rounds to be Scored			24			
Gun Ready Position	-					
Start Position	Standing anywhe	ere inside the desig	nated area			
Start Signal	Audible signal					
Procedure	After the audible	After the audible start signal, engage all targets.				
Remarks	-					








COF	STAGE 4						
Targets	IPSC Targets	IPSC Mini-Targets	IPSC Poppers	IPSC Mini- Poppers	IPSC Metal Plates		
Targets	13	-	6	-	-		
Rounds to be Scored			32				
Gun Ready Position	-	-					
Start Position	Standing anywho	ere inside the desig	nated area				
Start Signal	Audible signal						
Procedure	After the audible start signal, engage all targets.						
Remarks	-						



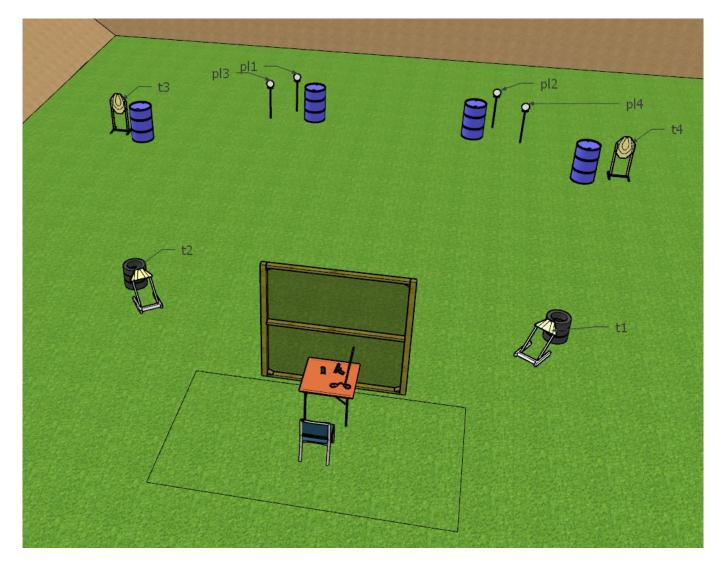




COF	STAGE 5							
Targets	IPSC Targets	IPSC Mini-Targets	IPSC Poppers	IPSC Mini- Poppers	IPSC Metal Plates			
Targets	5	-	-	-	2			
Rounds to be Scored		12						
Gun Ready Position	-							
Start Position	Standing anywh	ere inside the desig	nated area					
Start Signal	Audible signal							
Procedure	After the audible	After the audible start signal, engage all targets.						
Remarks	-							








COF	STAGE 6						
	IPSC Targets	IPSC Mini-Targets	IPSC Poppers	IPSC Mini- Poppers	IPSC Metal Plates		
Targets	5	-	-	2	-		
Rounds to be Scored			12				
Gun Ready Position	Loaded gun and	magazines on the t	able.				
Start Position	Standing anywho	ere inside the desig	nated area				
Start Signal	Audible signal						
Procedure	After the audible	After the audible start signal, engage all targets.					
Remarks	Strong hand with	n handcuff.					



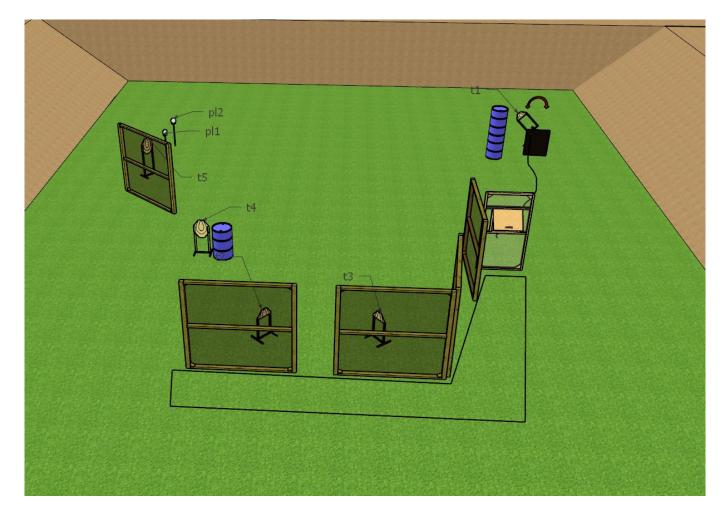




COF	STAGE 7					
Targets	IPSC Targets	IPSC Mini-Targets	IPSC Poppers	IPSC Mini- Poppers	IPSC Metal Plates	
Targets	9	-	-	1	5	
Rounds to be Scored			24			
Gun Ready Position	-					
Start Position	Standing anywh	ere inside the desig	nated area			
Start Signal	Audible signal					
Procedure	After the audible	e start signal, engag	e all targets.			
Remarks	IPSC mini popp	er mp1 activates mo	oving target t1 as i	indicated. Target	stays visible	



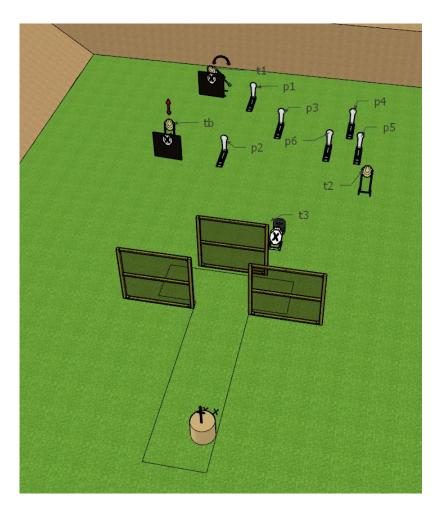




COF		STAGE 8						
Targets	IPSC Targets	IPSC Mini-Targets	IPSC Poppers	IPSC Mini- Poppers	IPSC Metal Plates			
Targets	5	-	-	-	2			
Rounds to be Scored			12					
Gun Ready Position	-							
Start Position	Standing anywh	ere inside the design	nated area					
Start Signal	Audible signal							
Procedure	After the audible	e start signal, engag	e all targets.					
Remarks	Window activat	es moving target t1	as indicated. Targ	get stays visible.				



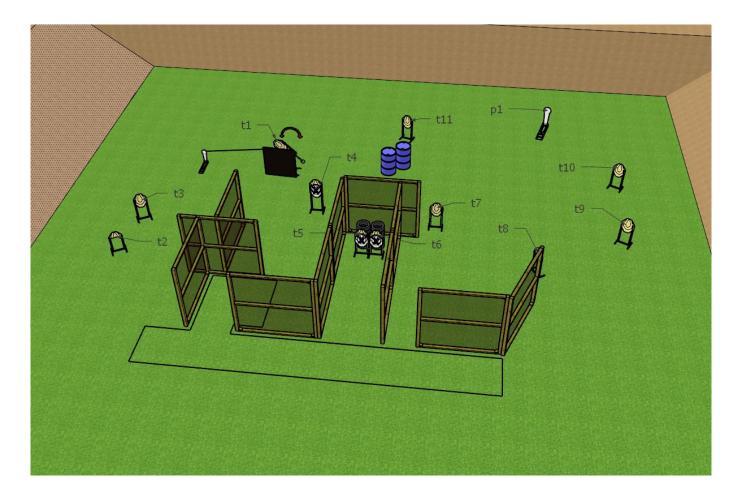




COF	STAGE 9					
Targets	IPSC Targets	IPSC Mini-Targets	IPSC Poppers	IPSC Mini- Poppers	IPSC Metal Plates	
Targets	4	-	6	-	-	
Rounds to be Scored			14			
Gun Ready Position	-					
Start Position	Feet on the mark	s, touching the swo	ord as demonstrate	ed.		
Start Signal	Audible signal					
Procedure	After the audible	e start signal, engag	e all targets.			
	IPSC popper p1 activates moving target t1 as indicated. Target stays visible.					
Remarks	IPSC popper p2 activation.	activates tb moving	g target tb as indic	cated. Target disa	appear after	







COF	STAGE 10							
Targets	IPSC Targets	IPSC Mini-Targets	IPSC Poppers	IPSC Mini- Poppers	IPSC Metal Plates			
1 al gets	11	-	1	1	-			
Rounds to be Scored		24						
Gun Ready Position	-							
Start Position	Standing anywh	ere inside the desig	nated area					
Start Signal	Audible signal							
Procedure	After the audible	e start signal, engag	e all targets.					
Remarks	IPSC mini popp	er p1 activates mov	ing target t1 as in	dicated. Target s	tays visible.			







COF	STAGE 11						
Targets	IPSC Targets	IPSC Mini-Targets	IPSC Poppers	IPSC Mini- Poppers	IPSC Metal Plates		
Targets	6	-	-	-	-		
Rounds to be Scored		12					
Gun Ready Position	Empty chamber	Empty chamber, magazine filled and fitted.					
Start Position	Standing anywhe	ere inside the desig	nated area				
Start Signal	Audible signal						
Procedure	After the audible	After the audible start signal, engage all targets.					
Remarks	-						



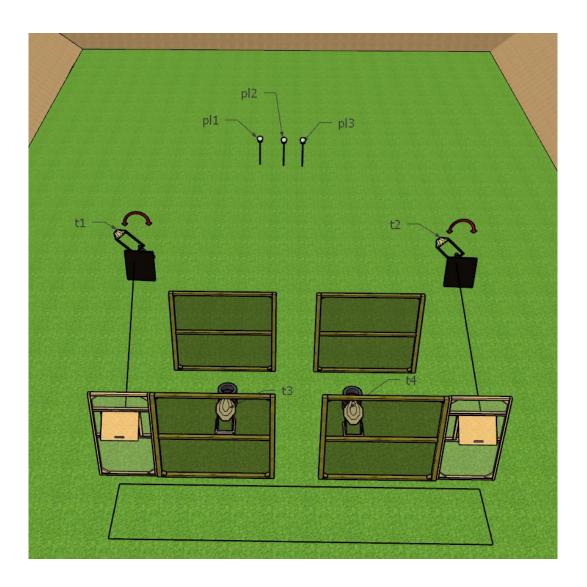




COF	STAGE 12						
Targets	IPSC Targets	IPSC Mini-Targets	IPSC Poppers	IPSC Mini- Poppers	IPSC Metal Plates		
Targets	11	-	-	-	2		
Rounds to be Scored			24				
Gun Ready Position	Chamber and M	agwell empty. Gun	and magazines of	n table.			
Start Position	Standing inside	the designated area,	, heels touching th	ne mark.			
Start Signal	Audible signal						
Procedure	After the audible	After the audible start signal, engage all targets.					
Remarks	-						



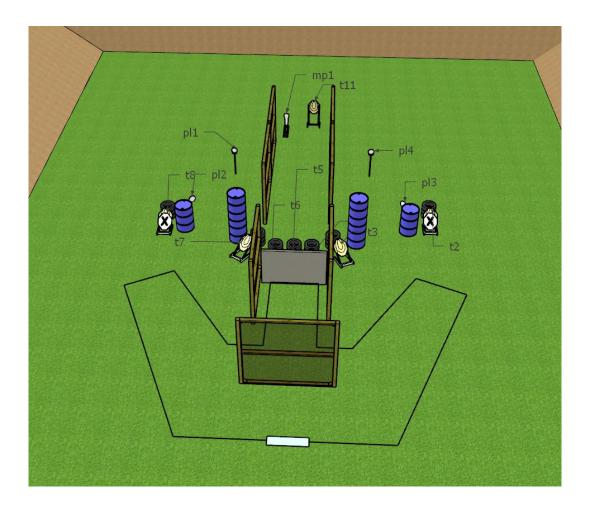




COF	STAGE 13					
Targets	IPSC Targets	IPSC Mini-Targets	IPSC Poppers	IPSC Mini- Poppers	IPSC Metal Plates	
	4	-	-	-	3	
Rounds to be Scored	11					
Gun Ready Position	-					
Start Position	Standing anywhere inside the designated area					
Start Signal	Audible signal					
Procedure	After the audible start signal, engage all targets.					
Remarks	Window w1 activates moving target t1 as indicated. Target stays visible. Window w2 activates moving target t2 as indicated. Target stays visible					



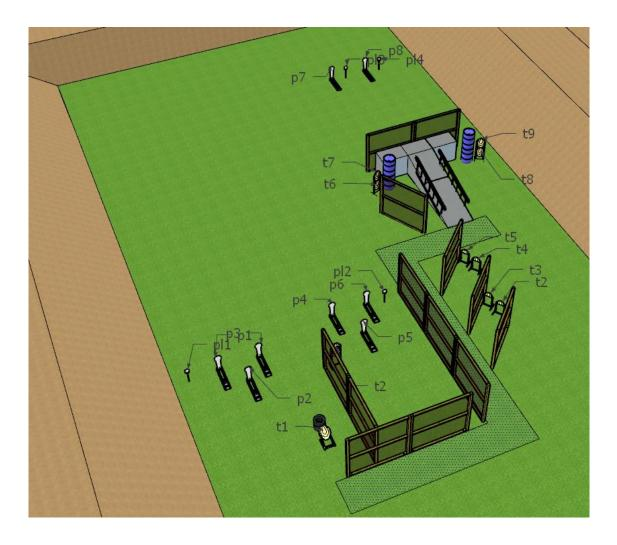




COF	STAGE 14					
Targets	IPSC Targets	IPSC Mini-Targets	IPSC Poppers	IPSC Mini- Poppers	IPSC Metal Plates	
	8	-	-	1	4	
Rounds to be Scored	21					
Gun Ready Position	-					
Start Position	Standing inside the designated area, heels touching the mark.					
Start Signal	Audible signal					
Procedure	After the audible start signal, engage all targets.					
Remarks	IPSC mini popper p1 activates moving target t1 and t2 as indicated. Target stays visible.					



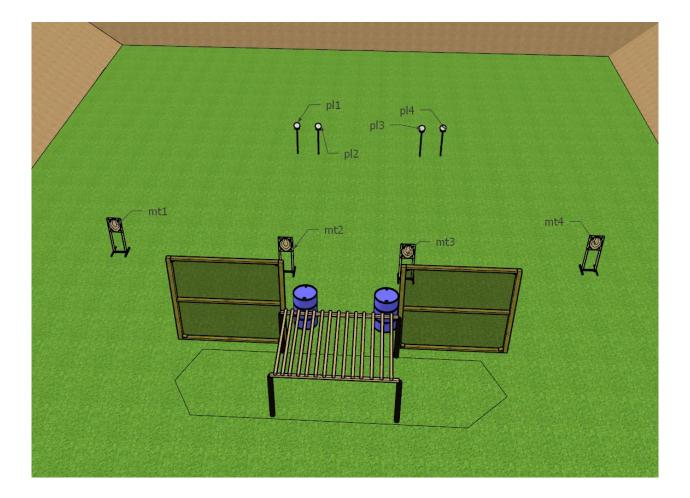




COF	STAGE 15					
Targets	IPSC Targets	IPSC Mini-Targets	IPSC Poppers	IPSC Mini- Poppers	IPSC Metal Plates	
	10	-	8	-	4	
Rounds to be Scored	32					
Gun Ready Position	-					
Start Position	Standing anywhere inside the designated area					
Start Signal	Audible signal					
Procedure	After the audible start signal, engage all targets.					
Remarks	-					







COF	STAGE 16					
Targets	IPSC Targets	IPSC Mini-Targets	IPSC Poppers	IPSC Mini- Poppers	IPSC Metal Plates	
	-	4	-	-	4	
Rounds to be Scored	12					
Gun Ready Position	-					
Start Position	Standing anywhere inside the designated area					
Start Signal	Audible signal					
Procedure	After the audible start signal, engage all targets.					
Remarks	-					