

CLUBE DE ATIRADORES, CAÇADORES E COLECIONADORES ITIQUIRA DE FORMOSA - GOIÁS

2ª ETAPA DO X CAMPEONATO BRASILEIRO DE IPSC MINI RIFLE FORMOSA GO

12 a 15 de MAIO de 2022

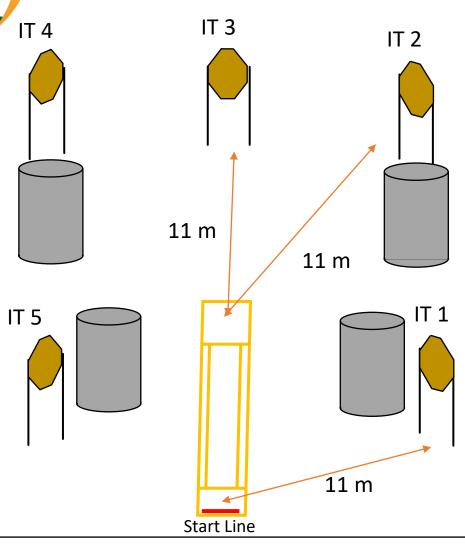
	IPSC MINI RIFLE	SHOTS				
Α	STAGE 1	10				
R	STAGE 2	10				
Ε	STAGE 3	20				
A 1	STAGE 4	24				
	STAGE 5	10				
	STAGE 6	10				
Α	STAGE 7	10				
R	STAGE 8	20				
Ε	STAGE 8 STAGE 9	20 16				
E A						
Ε	STAGE 9	16				
E A	STAGE 9 STAGE 10	16 30				



FORMOSA GO 12 a 15/05/2022







Targets: 5 IPSC Targets.

Minimum number of rounds: 10

Mini Rifle ready condition: Standing upright anywhere within the demarcated area. Your gun will be loaded, MR option 1, and held in two hands at waist level as per rule 8.2.2.1 and as demonstrated.

Time starts: Audible signal

Start position: Standing, heels touching the Start Line, as demonstrated.

Procedure: At the start signal engage the targets from within the designated area and through the seesaw.

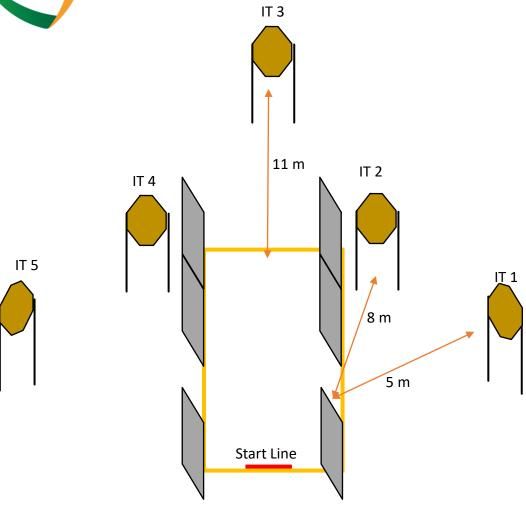
Stage designer: Luis Felipe Holz – 1385 NROI



FORMOSA GO 12 a 15/05/2022







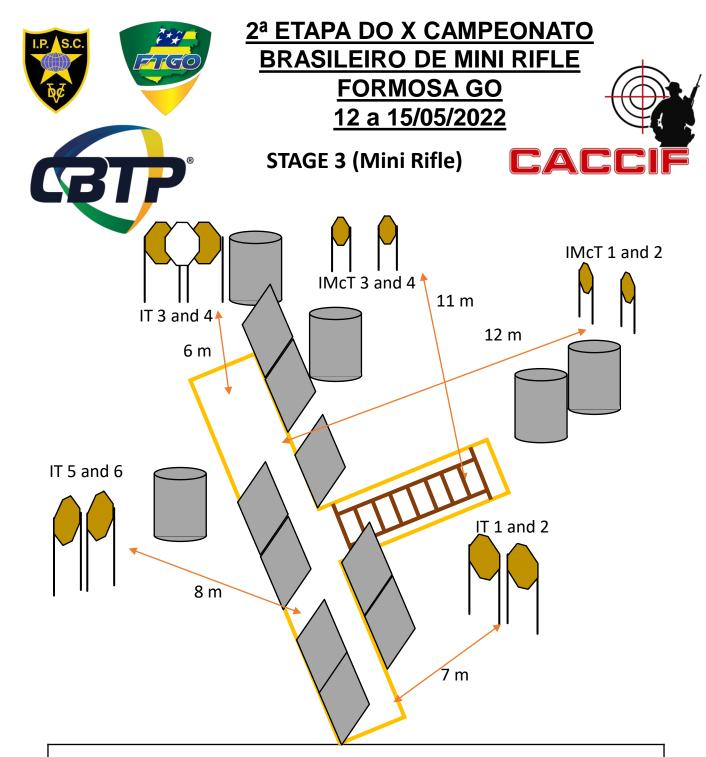
Targets: 5 IPSC Targets.

Minimum number of rounds: 10

Mini Rifle ready condition: Standing upright anywhere within the demarcated area. Your gun will be loaded, MR option 1, and held in two hands at waist level as per rule 8.2.2.1 and as demonstrated.

Time starts: Audible signal

Start position: Standing, heels touching the Start Line, as demonstrated.



Targets: 6 IPSC Targets and 4 IPSC Micro Targets.

Minimum number of rounds: 20

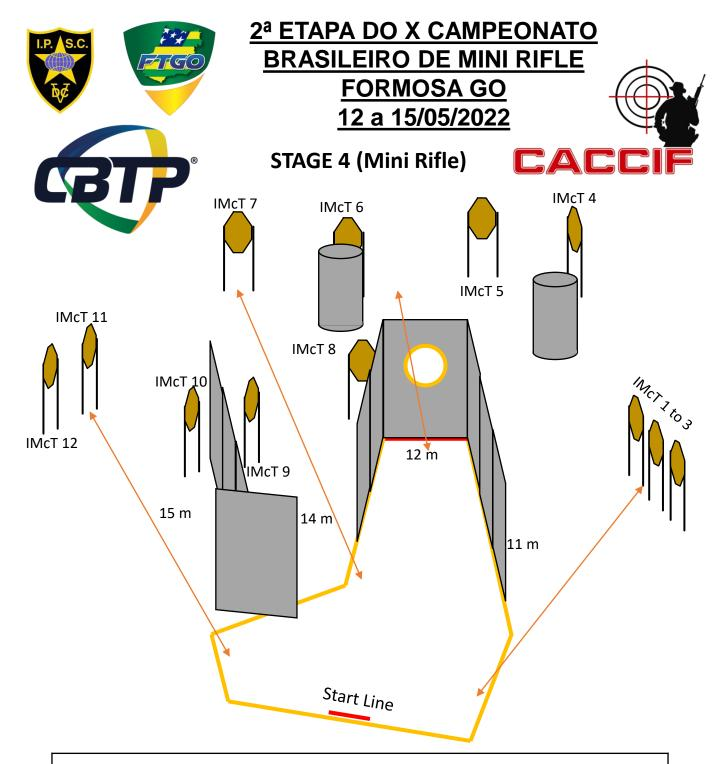
Mini Rifle ready condition: Standing upright anywhere within the demarcated area. Your gun will be loaded, MR option 1, and held in two hands at waist level as per rule 8.2.2.1 and as demonstrated.

Time starts: Audible signal

Start position: Standing, anywhere inside the area, as demonstrated.

Procedure: At the start signal engage the targets from within the designated area and through the bridge.

Stage designer: Luis Felipe Holz - 1385 NROI



Targets: 12 IPSC Micro Targets.

Minimum number of rounds: 24

Mini Rifle ready condition: Standing upright anywhere within the demarcated area. Your gun will be loaded, MR option 1, and held in two hands at waist level as per rule 8.2.2.1 and as demonstrated.

Time starts: Audible signal

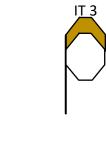
Start position: Standing, heels touching the Start Line, as demonstrated.

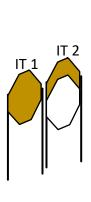


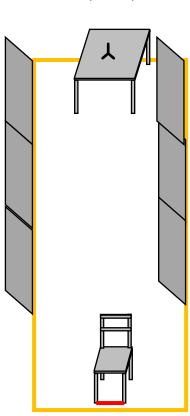
FORMOSA GO 12 a 15/05/2022

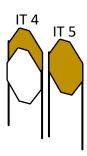
STAGE 5 (Mini Rifle)











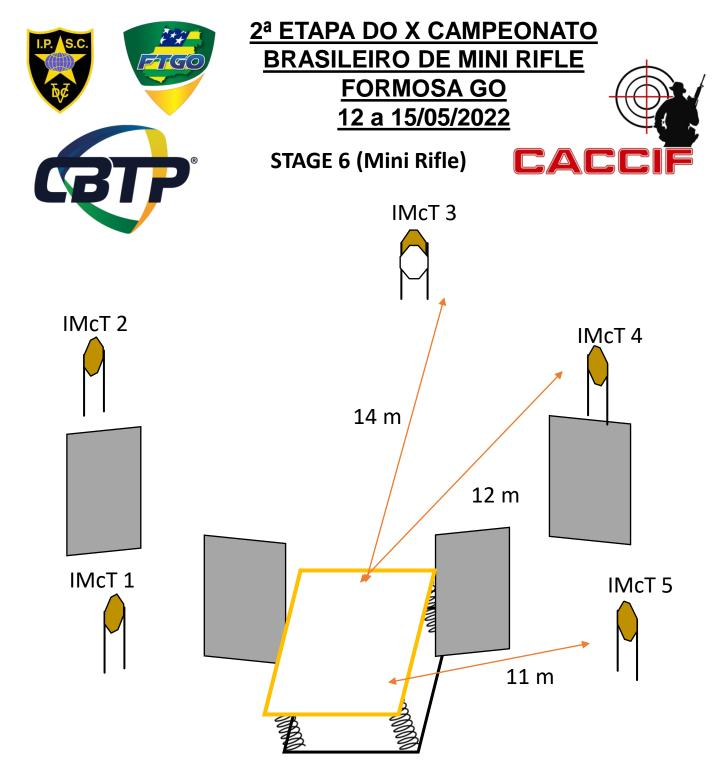
Targets: 5 IPSC Targets.

Minimum number of rounds: 10

Mini Rifle ready condition: Unloaded (Option 3): Mini Rifle on the mark, fixed magazine must be empty, detachable magazines removed and chamber must be empty. The action may be open or closed.

Time starts: Audible signal.

Start position: Seating on chair, hands over knees and heels touching the start line, as demonstrated.



Targets: 5 IPSC Micro Targets.

Minimum number of rounds: 10

Mini Rifle ready condition: Standing upright anywhere within the demarcated area. Your gun will be loaded, MR option 1, and held in two hands at waist level as per rule 8.2.2.1 and as demonstrated.

Time starts: Audible signal

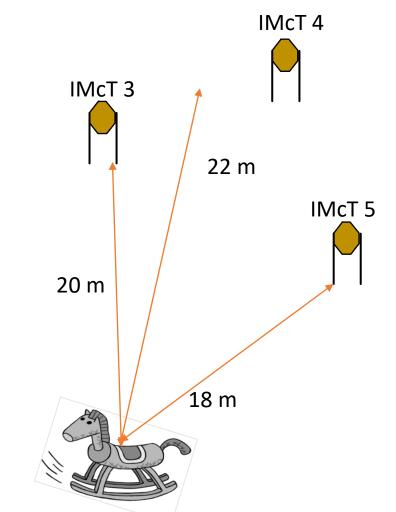
Start position: Standing, anywhere inside the área, as demonstrated.



FORMOSA GO 12 a 15/05/2022

STAGE 7 (Mini Rifle)





IMcT 1

Targets: 5 IPSC Micro Targets.

Minimum number of rounds: 10

Mini Rifle ready condition: Loaded (Option 2): magazine filled and fitted (if

applicable), chamber empty and the action closed.

Time starts: Audible signal

Start position: Sitting on horse, feet inside stirrups, Mini Rifle held with the STRONG hand only, on the leg, weak hand holding the reins, as demonstrated.

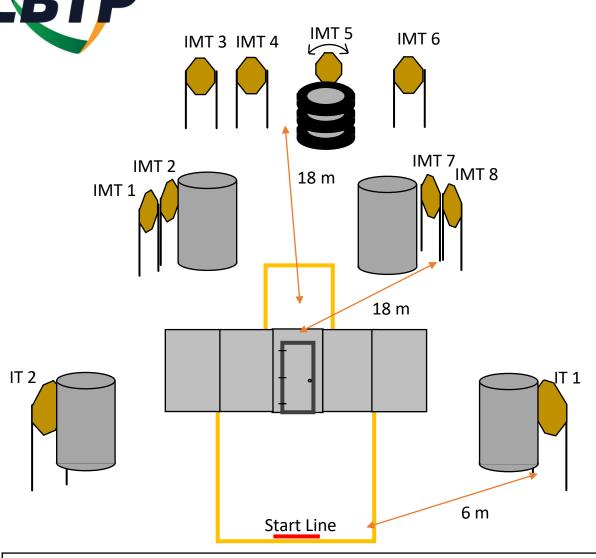
Procedure: At the start signal engage the targets sitting on horse.



FORMOSA GO 12 a 15/05/2022







Targets: 2 IPSC Targets and 8 IPSC Mini Targets.

Minimum number of rounds: 20

Mini Rifle ready condition: Standing upright anywhere within the demarcated area. Your gun will be loaded, MR option 1, and held in two hands at waist level as per rule 8.2.2.1 and as demonstrated.

Time starts: Audible signal

Start position: Standing, heels touching the Start Line, as demonstrated.

Procedure: At the start signal engage the targets from within the designated area.

NOTE: The door must be open with the hand, it activate IMT5 which remains visible at rest.

visible at rest.

Stage designer: Luis Felipe Holz - 1385 NROI



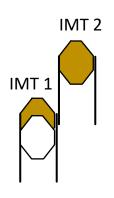


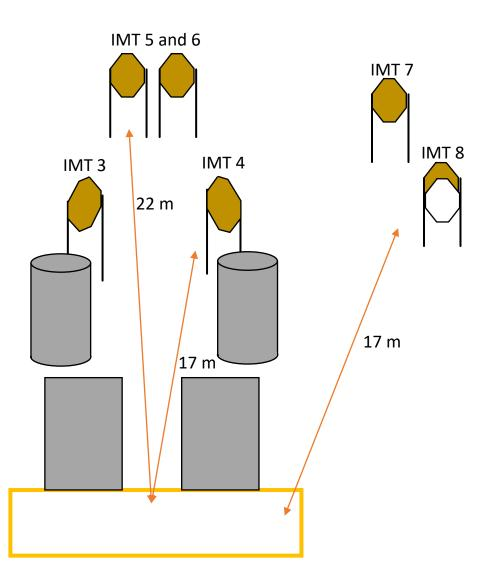
FORMOSA GO 12 a 15/05/2022



STAGE 9 (Mini Rifle)







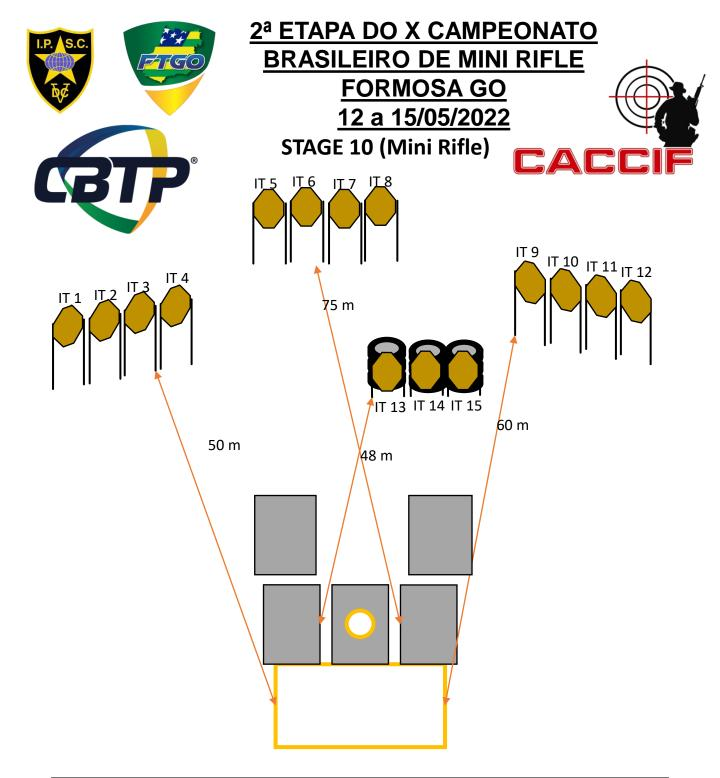
Targets: 8 IPSC Mini Targets.

Minimum number of rounds: 16

Mini Rifle ready condition: Standing upright anywhere within the demarcated area. Your gun will be loaded, MR option 1, and held in two hands at waist level as per rule 8.2.2.1 and as demonstrated.

Time starts: Audible signal

Start position: Standing, anywhere inside the área, as demonstrated.



Targets: 15 IPSC Targets.

Minimum number of rounds: 30

Mini Rifle ready condition: Standing upright anywhere within the demarcated area. Your gun will be loaded, MR option 1, and held in two hands at waist level as per rule 8.2.2.1 and as demonstrated.

Time starts: Audible signal

Start position: Standing, anywhere inside the area, as demonstrated.



2ª ETAPA DO X CAMPEONATO

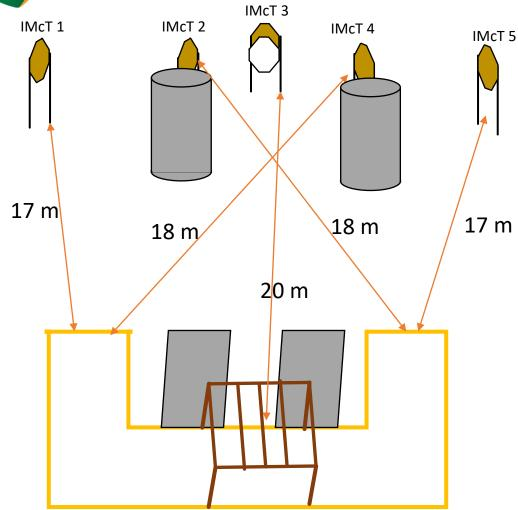
BRASILEIRO DE MINI RIFLE

FORMOSA GO 12 a 15/05/2022



STAGE 11 (Mini Rifle)





Targets: 5 IPSC Micro Targets.

Minimum number of rounds: 10

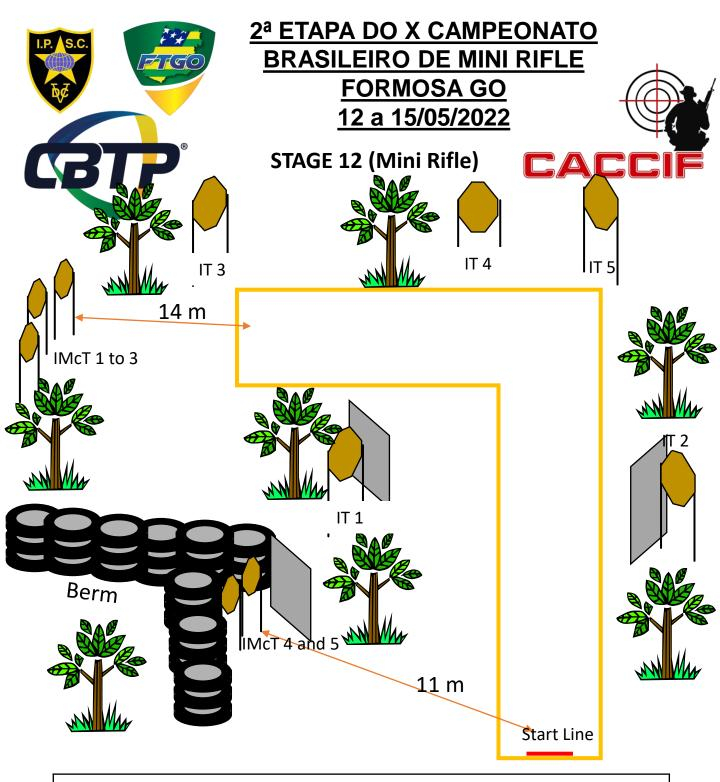
Mini Rifle ready condition: Standing upright anywhere within the demarcated area. Your gun will be loaded, MR option 1, and held in two hands at waist level as per rule 8.2.2.1 and as demonstrated.

Time starts: Audible signal

Start position: Standing, anywhere inside the area, Mini Rifle held with the WEAK hand only, as demonstrated.

Procedure: At the start signal engage the targets from within the designated area and through the Cooper Tunnel (Rule 2.2.5).

Stage designer: Luis Felipe Holz - 1385 NROI



Targets: 5 IPSC Targets and 5 IPSC Micro Targets

Minimum number of rounds: 20

Mini Rifle ready condition: Standing upright anywhere within the demarcated area. Your gun will be loaded, MR option 1, and held in two hands at waist level as per rule 8.2.2.1 and as demonstrated.

Time starts: Audible signal

Start position: Standing, heels touching the Start Line, as demonstrated.





FORMOSA GO 12 a 15/05/2022





TARGET SIZE-DISTANCE

CORRESPONDENCE										
	Target	Mini Target	Micro Target							
Size	57	37,5	22,8							
Dist. (m)	100%	66%	40%							
10	10	15,2	25							
12	12	18,24	30							
14	14	21,28	35 40 45							
16	16	24,32								
18	18	27,36								
20	20	30,4	50							
22	22	22 33,44								
24	24	36,48	60							
26	26	39,52	65							
28	28	42,56	70							
30	30	45,6	75							
32	32	48,64	80							
34	34	51,68	85							
36	36	54,72	90							
38	38	57,76	95							
40	40	60,8	100							

Targets Use Summary														
Stages	1	2	3	4	5	6	7	8	9	10	11	12	190	Shots
Less than 25m	5	5	6		5			2				5	56	29,5%
25 to 40m			4	12		5	5	8	8			5	94	49,5%
More than 40m										15	5		40	21,1%
Used Target Size														
Stages	1	2	3	4	5	6	7	8	9	10	11	12	95	Targets
Micro target			4	12		5	5				5	5	36	37,9%
Mini target								8	8				16	16,8%
Target	5	5	6		5			2		15		5	43	45,3%
Metal	0	0	0	0	0	0	0	0	0	0	0	0		