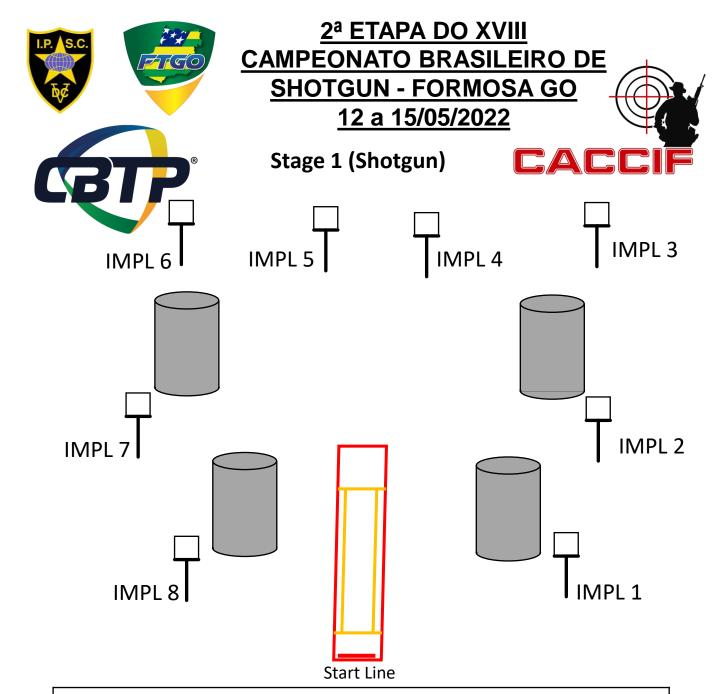


### CLUBE DE ATIRADORES, CAÇADORES E COLECIONADORES ITIQUIRA DE FORMOSA - GOIÁS

## 2ª ETAPA DO XVIII CAMPEONATO BRASILEIRO DE IPSC SHOTGUN FORMOSA GO 12 a 15 de MAIO de 2022

	IPSC SHOTGUN	SHOTS
A R	STAGE 1	8
	STAGE 2	8
Ε	STAGE 3	16
Α	STAGE 4	24
1	STAGE 5	8
	STAGE 6	14
Α	STAGE 7	8
R	STAGE 8	16
Ε	STAGE 9	14
A	STAGE 10	5(SLUG)
2	STAGE 11	8
	STAGE 12	28
TOTAL		157



Targets: 8 IPSC Metal Plates.

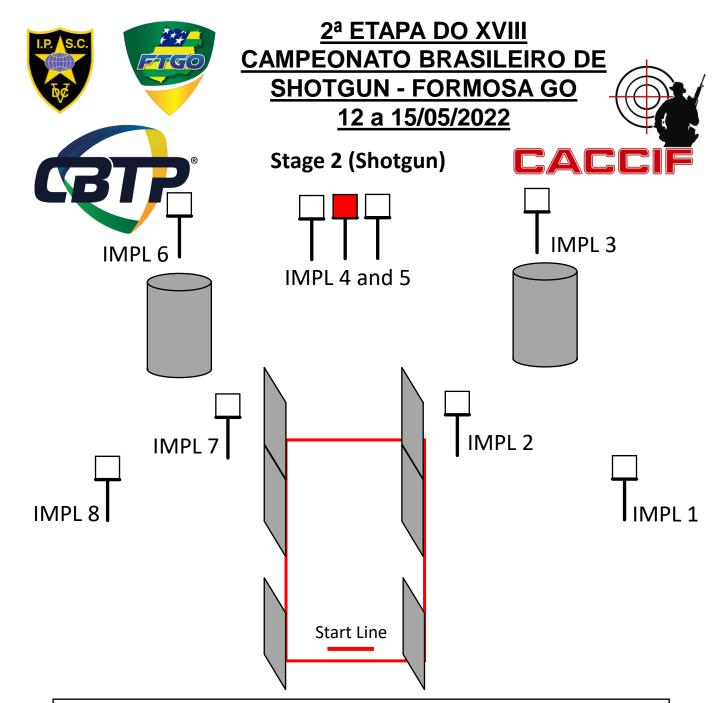
Minimum number of rounds: 8

**Shotgun ready condition:** Loaded (Option 1) start position: Standing erect with the shotgun in the ready condition held in both hands, stock touchin the competitor at hip level, trigger guard downwards, muzzle pointing downrange and fingers outside the trigger guard.

Time starts: Audible signal

**Start position:** Standing, heels touching the Start Line, as demonstrated.

**Procedure:** At the start signal engage the targets from within the designated area and through the seesaw.



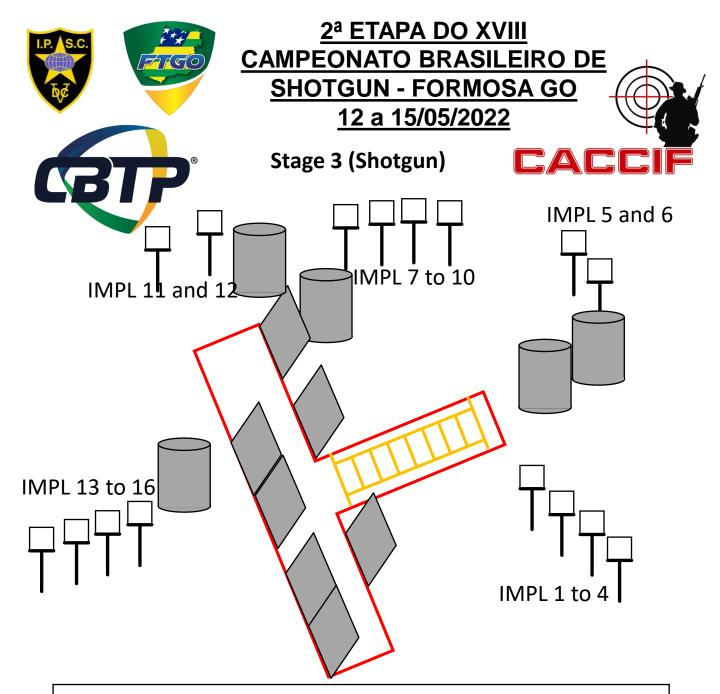
**Targets:** 8 IPSC Metal Plates.

Minimum number of rounds: 8

**Shotgun ready condition:** Loaded (Option 1) start position: Standing erect with the shotgun in the ready condition held in both hands, stock touchin the competitor at hip level, trigger guard downwards, muzzle pointing downrange and fingers outside the trigger guard.

Time starts: Audible signal

Start position: Standing, heels touching the Start Line, as demonstrated.



Targets: 16 IPSC Metal Plates.

Minimum number of rounds: 16

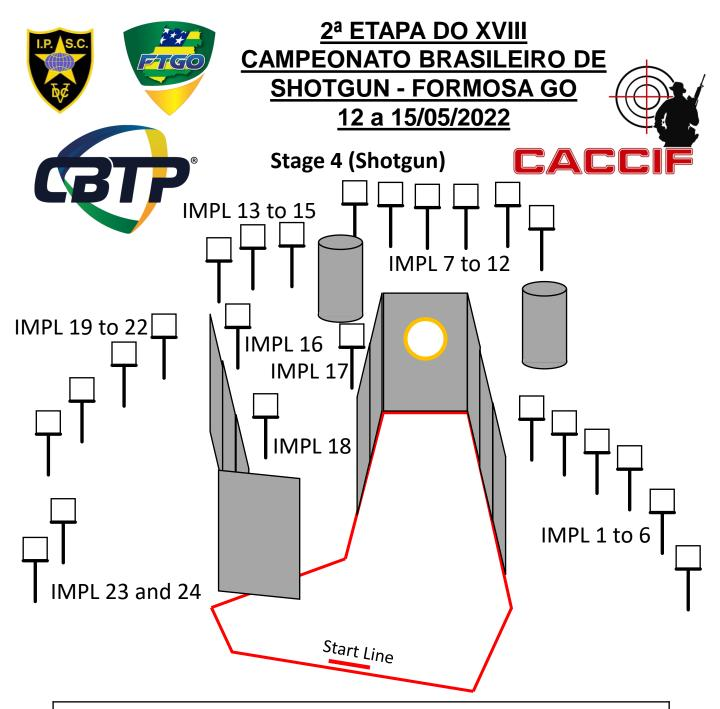
**Shotgun ready condition:** Loaded (Option 1) start position: Standing erect with the shotgun in the ready condition held in both hands, stock touchin the competitor at hip level, trigger guard downwards, muzzle pointing downrange and fingers outside the trigger guard.

Time starts: Audible signal

**Start position:** Standing, anywhere inside the area, as demonstrated.

**Procedure:** At the start signal engage the targets from within the designated area and through the bridge.

Stage designer: Luis Felipe Holz – 1385 NROI



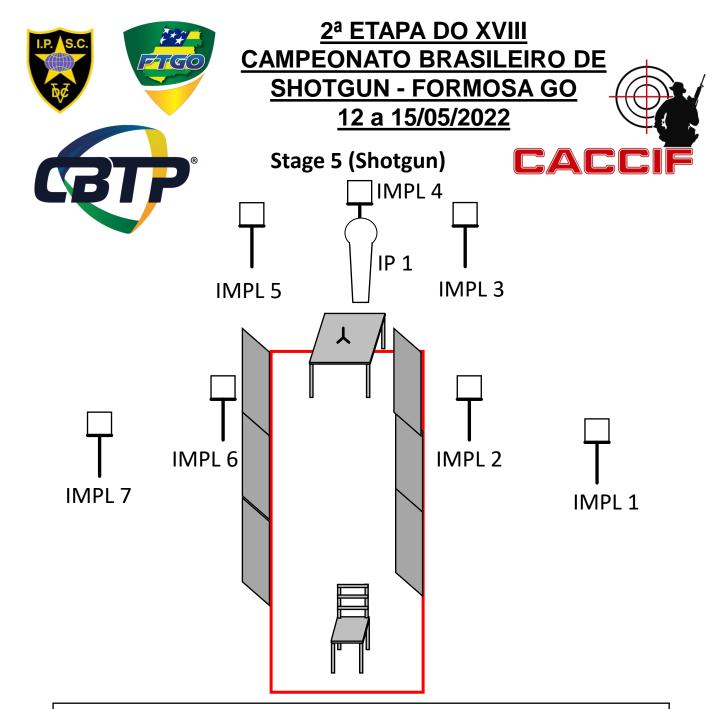
Targets: 24 IPSC Metal Plates.

Minimum number of rounds: 24

**Shotgun ready condition:** Loaded (Option 1) start position: Standing erect with the shotgun in the ready condition held in both hands, stock touchin the competitor at hip level, trigger guard downwards, muzzle pointing downrange and fingers outside the trigger guard.

Time starts: Audible signal

Start position: Standing, heels touching the Start Line, as demonstrated.



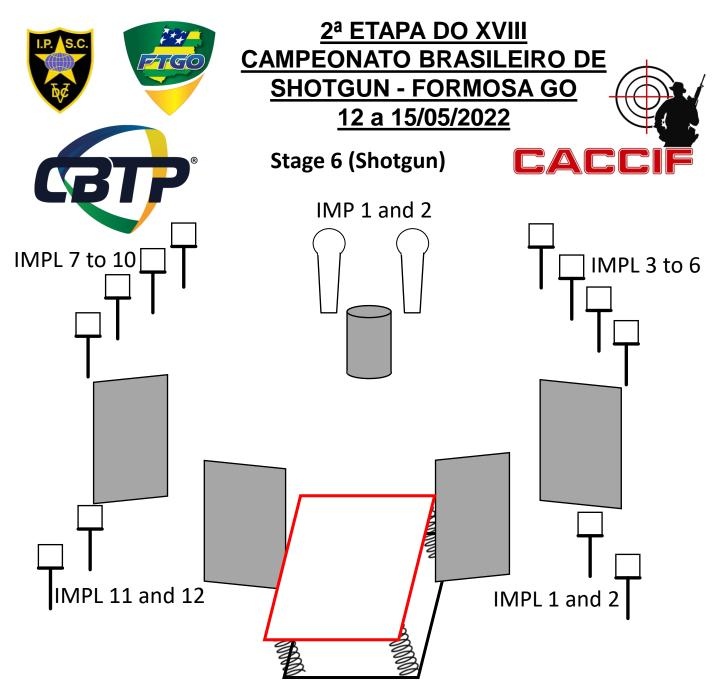
**Targets:** 7 IPSC Metal Plates and 1 IPSC Popper.

Minimum number of rounds: 8

**Shotgun ready condition:** Unloaded (Option 3): fixed magazine must be empty, detachable magazines removed and chamber(s) must be empty. The action/bolt may be open or closed.

Time starts: Audible signal

**Start position:** Seating on chair, hands over knees, heels touching the marked feet of the chair, as demonstrated. Shotgun on the table at mark.



Targets: 12 IPSC Metal Plates and 2 IPSC Mini Poppers.

Minimum number of rounds: 14

**Shotgun ready condition:** Loaded (Option 1) start position: Standing erect with the shotgun in the ready condition held in both hands, stock touchin the competitor at hip level, trigger guard downwards, muzzle pointing downrange and fingers outside the trigger guard.

Time starts: Audible signal

**Start position:** Standing, anywhere inside the area, as demonstrated.





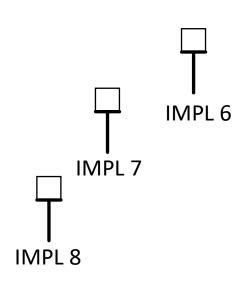
### CAMPEONATO BRASILEIRO DE **SHOTGUN - FORMOSA GO** 12 a 15/05/2022

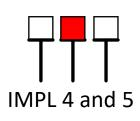
2ª ETAPA DO XVIII



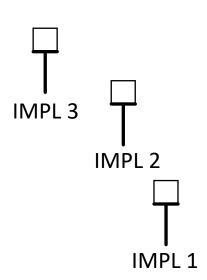
Stage 7 (Shotgun)











**Ammunition type:** Birdshot

Targets: 8 IPSC Metal Plates.

Minimum number of rounds: 8

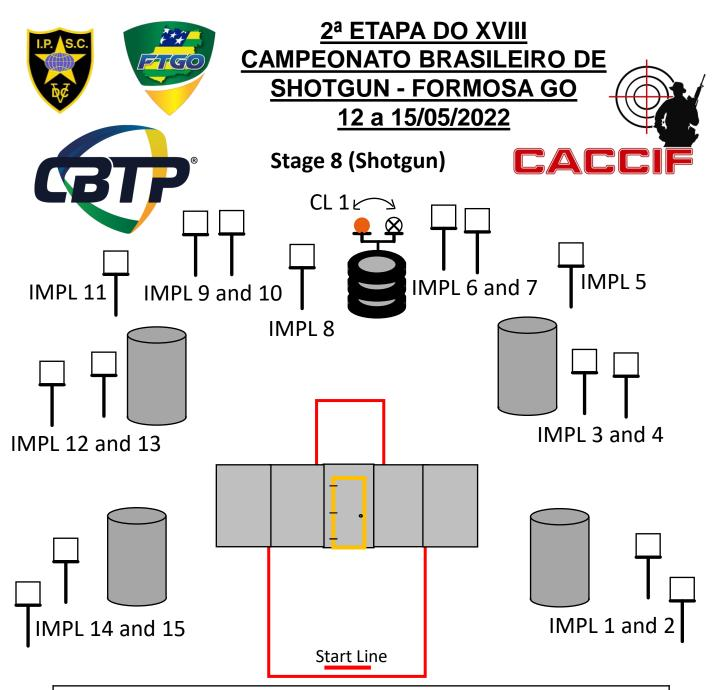
Shotgun ready condition: Loaded (Option 2): magazine filled and fitted (if applicable), chamber(s) empty and the action closed. Start position: Seated, with the shotgun in the ready condition, stock touchin the competitor at hip level, trigger guard downwards, muzzle pointing downrange and fingers outside the trigger guard.

Time starts: Audible signal

**Start position:** Sitting on horse, feet inside stirrups, shotgun held with the STRONG hand only, on the leg and weak hand holding the reins, as demonstrated.

**Procedure:** At the start signal engage the targets sitting on horse.

Stage designer: Luis Felipe Holz - 1385 NROI



Targets: 15 IPSC Metal Plates and 1 Clay.

Minimum number of rounds: 16

**Shotgun ready condition:** Loaded (Option 1) start position: Standing erect with the shotgun in the ready condition held in both hands, stock touchin the competitor at hip level, trigger guard downwards, muzzle pointing downrange and fingers outside the trigger guard.

Time starts: Audible signal

Start position: Standing, heels touching the Start Line, as demonstrated.

**Procedure:** At the start signal engage the targets from within the designated area.

(NOTE: Opening door activates CL 1 which remains visible at rest).

# I.P. S.C.

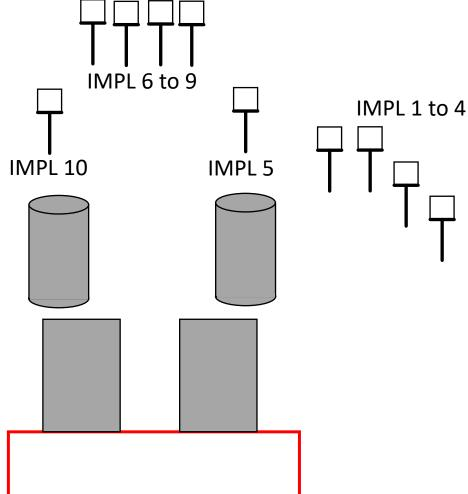
IMPL 11 to 14

### 2ª ETAPA DO XVIII CAMPEONATO BRASILEIRO DE SHOTGUN - FORMOSA GO

12 a 15/05/2022

### Stage 9 (Shotgun)





**Ammunition type:** Birdshot

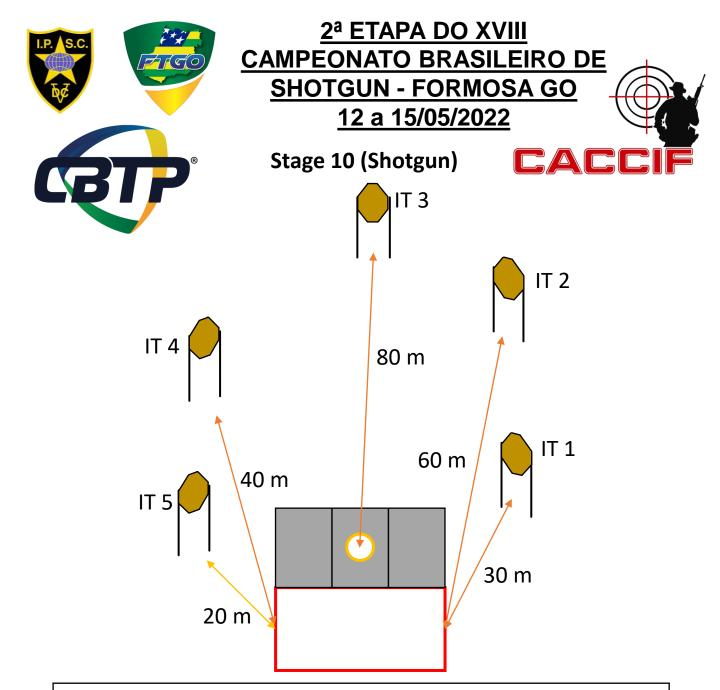
Targets: 14 IPSC Metal Plates.

Minimum number of rounds: 14

**Shotgun ready condition:** Loaded (Option 1) start position: Standing erect with the shotgun in the ready condition held in both hands, stock touchin the competitor at hip level, trigger guard downwards, muzzle pointing downrange and fingers outside the trigger guard.

Time starts: Audible signal

Start position: Standing, anywhere inside the area, as demonstrated.



Ammunition type: SLUG

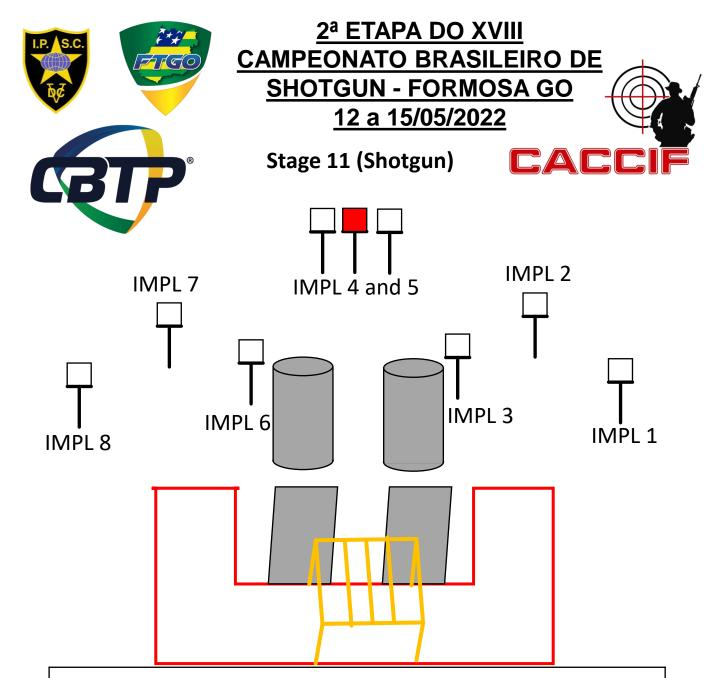
Targets: 5 IPSC Targets.

Minimum number of rounds: 5

**Shotgun ready condition:** Loaded (Option 2): magazine filled and fitted (if applicable), chamber(s) empty and the action closed. Start position: Standing erect with the shotgun in the ready condition held in both hands, stock touchin the competitor at hip level, trigger guard downwards, muzzle pointing downrange and fingers outside the trigger guard.

Time starts: Audible signal

**Start position:** Standing, anywhere inside the area, as demonstrated.



Targets: 8 IPSC Metal Plates.

#### Minimum number of rounds: 8

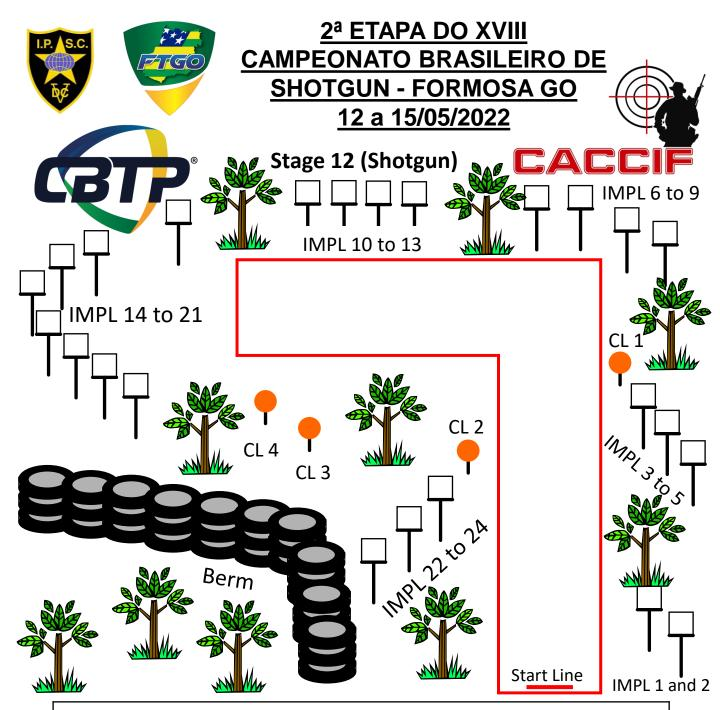
**Shotgun ready condition:** Loaded (Option 1) start position: Standing erect with the shotgun in the ready condition held naturally in the WEAK hand only, barrel parallel to the ground, trigger guard downwards, muzzle pointing downrange with fingers outside the trigger guard and strong hand hanging naturally at the side.

Time starts: Audible signal

**Start position:** Standing, anywhere inside the area, as demonstrated.

**Procedure:** At the start signal engage the targets from within the designated area and through the Cooper Tunnel (Rule 2.2.5).

Stage designer: Luis Felipe Holz - 1385 NROI



Targets: 24 IPSC Metal Plates and 4 Clays.

Minimum number of rounds: 28

**Shotgun ready condition:** Loaded (Option 1) start position: Standing erect with the shotgun in the ready condition held in both hands, stock touchin the competitor at hip level, trigger guard downwards, muzzle pointing downrange and fingers outside the trigger guard.

Time starts: Audible signal

Start position: Standing, heels touching the Start Line, as demonstrated.