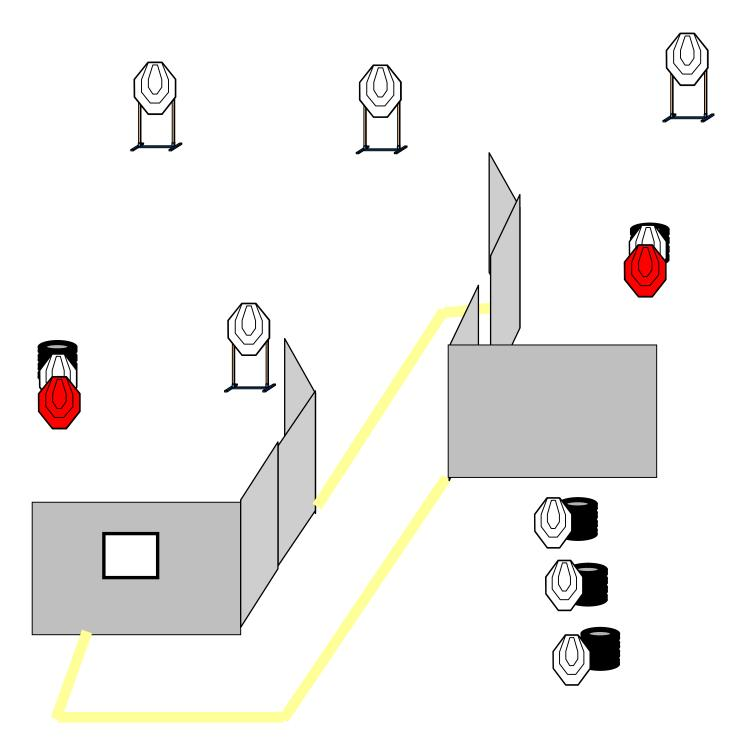
STAGE 01	MEDIUM COURSE	18	8,57%	
STAGE 02	SHORT COURSE	12	5,72%	
STAGE 03	SHORT COURSE	12	5,72%	
STAGE 04	SHORT COURSE	12	5,72%	
STAGE 05	MEDIUM COURSE	14	6,66%	
STAGE 06	MEDIUM COURSE	14	6,66%	
STAGE 07	LONG COURSE	26	12,38%	
STAGE 08	SHORT COURSE	12	5,72%	
STAGE 09	SHORT COURSE	10	4,76%	
STAGE 10	SHORT COURSE	12	5,72%	
STAGE 11	MEDIUM COURSE	20	9,52%	
STAGE 12	MEDIUM COURSE	18	8,57%	
STAGE 13	LONG COURSE	30	14,28%	
TOTAL		210	100%	

AREA 1

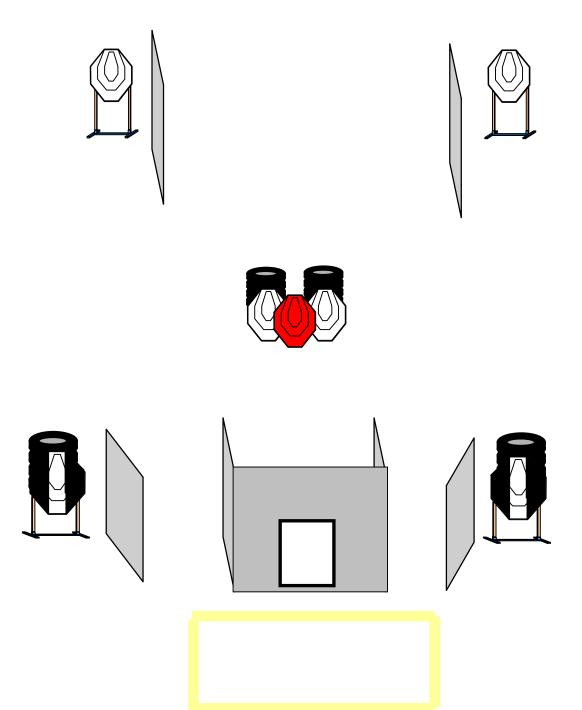
STAGE 01	STAGE 02	STAGE 03	STAGE 04	STAGE 05	STAGE 06	STAGE 07

AREA 2

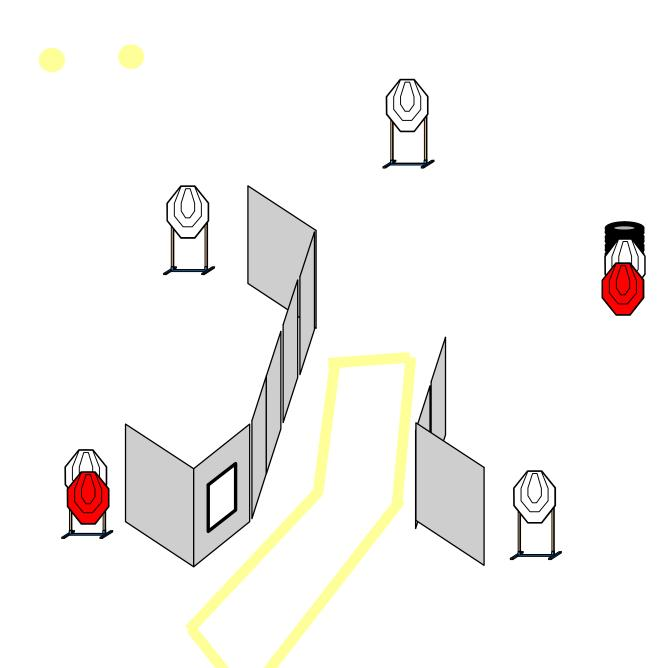
STAGE 08	STAGE 09	STAGE 10	STAGE 11	STAGE 12	STAGE 13	CRONO



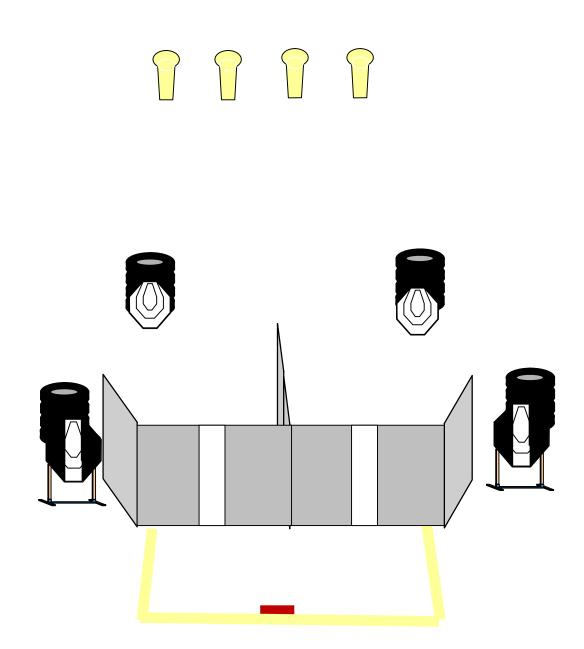
COF:	Medium Cour	se			Stage 1			
Targets:	IPSC targets	IPSC mini-targets	IPSC poppers.	IPSC mini poppers	IPSC metal plates			
	9	-	-	<u> </u>	-			
Distance:		Rounds to be scored:	18	Max. points:	90			
The firearm ready condition:	CONDITION 1							
Start position:	Inside the demarcated area, gun in the ready condition, held in both hes, stock touching the competitor at hip level, barrel parallel to the ground, trigger guard downwards, muzzle pointing downrange with the fingers outside the trigger guard, as demonstrated by RO.							
Start signal:	Audible signal							
Procedure:	At the start signal, engage targets.							
Remarks:								



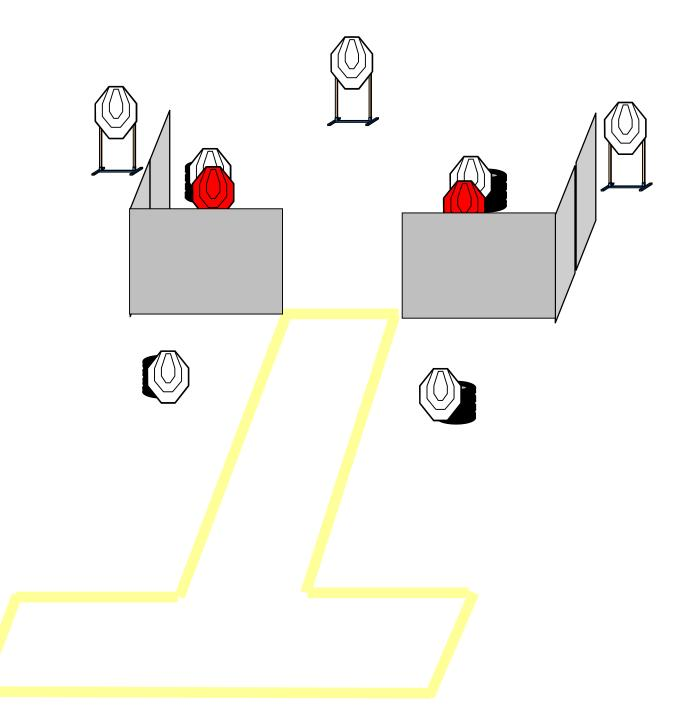
COF:	Short Course				Stage 2				
Targets:	IPSC targets	IPSC mini targets	IPSC poppers.	IPSC mini poppers	IPSC metal plates				
	6	-	-	-	-				
Distance:		Rounds to be scored:	12	Max. points:	60				
The firearm ready condition:	CONDITION	CONDITION 1							
Start position:	competitor at	hip level, barrel para	llel to the ground,	n, held in both hes, stoc trigger guard downward as demonstrated by RC	ds, muzzle pointing				
Start signal:	Audible signa	Audible signal							
Procedure:	At the start sig	At the start signal, engage targets.							
Remarks:									



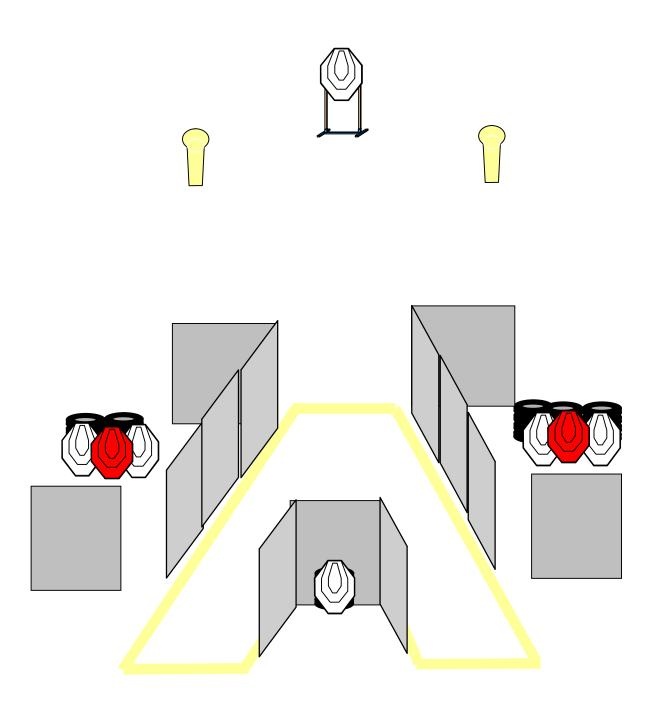
COF:	Short Course				Stage 3		
Targets:	IPSC targets	IPSC mini targets	IPSC poppers.	IPSC mini poppers	IPSC metal plates		
	5	-	-	-	2		
Distance:		Rounds to be scored:	12	Max. points:	60		
The firearm ready condition:	CONDITION 1						
Start position:	competitor at	hip level, barrel para	llel to the ground,	n, held in both hes, stoc trigger guard downward as demonstrated by RC	ds, muzzle pointing		
Start signal:	Audible signal						
Procedure:	At the start signal, engage targets.						
Remarks:							



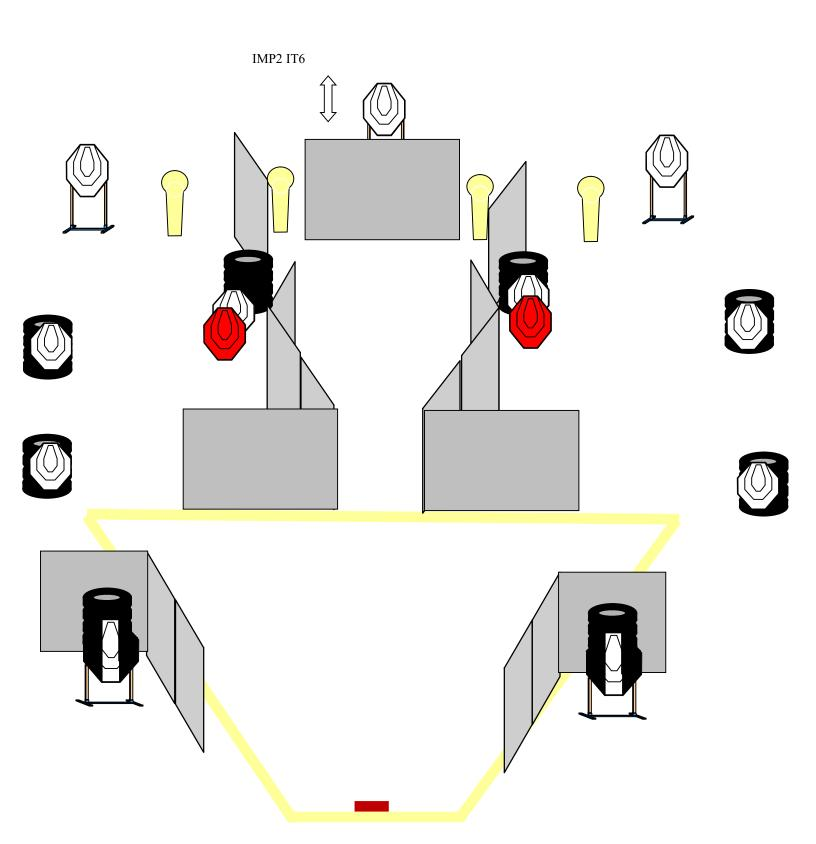
COF:	Short Course				Stage 4				
Targets:	IPSC targets	IPSC mini targets	IPSC poppers.	IPSC mini poppers	IPSC metal plates				
	4	-	-	4	-				
Distance:		Rounds to be scored:	12	Max. points:	60				
The firearm ready condition:	CONDITION	CONDITION 3							
Start position:	the competitor	Standing, heels against the start line, gun in the ready condition, held in both hes, stock touching the competitor at hip level, barrel parallel to the ground, trigger guard downwards, muzzle pointing downrange with the fingers outside the trigger guard, as demonstrated by RO.							
Start signal:	Audible signa	Audible signal							
Procedure:	At the start sig	At the start signal, engage targets.							
Remarks:									



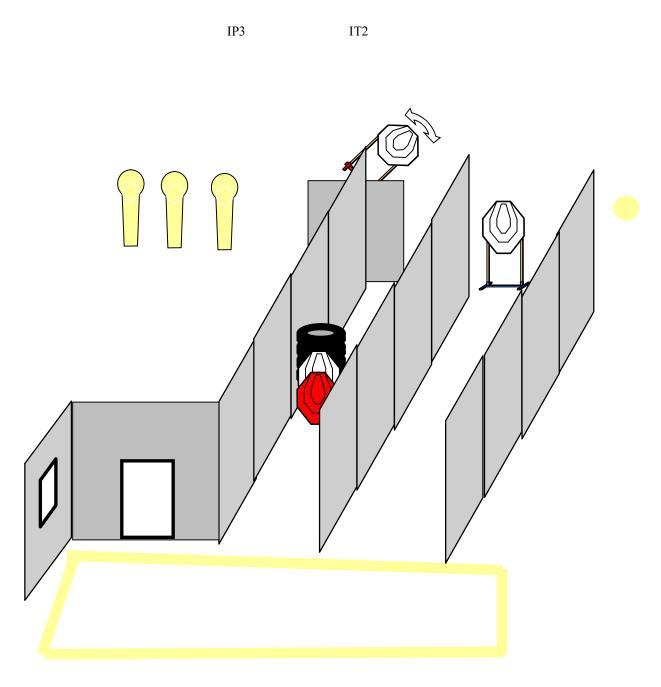
COF:	Medium Cour	se			Stage 5			
Targets:	IPSC targets	IPSC mini targets	IPSC poppers.	IPSC mini poppers	IPSC metal plates			
	7	-	-		-			
Distance:		Rounds to be scored:	14	Max. points:	70			
The firearm ready condition:	CONDITION 1							
Start position:	Inside the demarcated area, gun in the ready condition, held in both hes, stock touching the competitor at hip level, barrel parallel to the ground, trigger guard downwards, muzzle pointing downrange with the fingers outside the trigger guard, as demonstrated by RO.							
Start signal:	Audible signal							
Procedure:	At the start signal, engage targets.							
Remarks:								



COF:	Medium Cour	se			Stage 6		
Targets:	IPSC targets	IPSC mini targets	IPSC poppers.	IPSC mini poppers	IPSC metal plates		
	6	-		6	-		
Distance:		Rounds to be scored:	14	Max. points:	70		
The firearm ready condition:	CONDITION 1						
Start position:	competitor at	hip level, barrel para	llel to the ground,	n, held in both hes, stoc trigger guard downward as demonstrated by RC	ds, muzzle pointing		
Start signal:	Audible signal.						
Procedure:	At the start signal, engage targets.						
Remarks:							

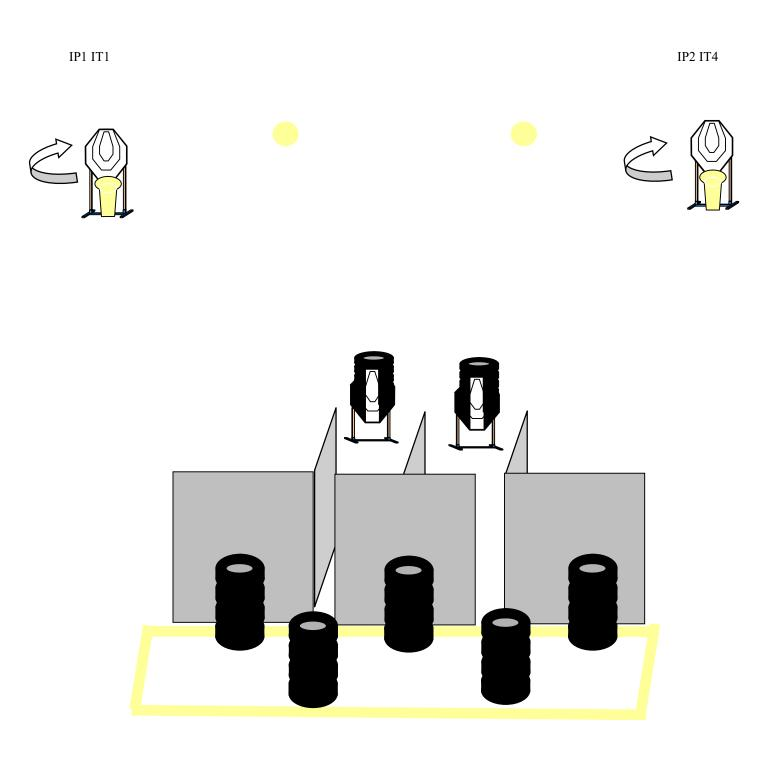


COF:	Long Course				Stage 7			
Targets:	IPSC targets	IPSC mini targets	IPSC poppers.	IPSC mini poppers	IPSC metal plates			
	11	-	-	4	-			
Distance:		Rounds to be scored:	26	Max. points:	130			
The firearm ready condition:	CONDITION 2							
Start position:	Standing, heels against the start line, gun in the ready condition, held in both hes, stock touching the competitor at hip level, barrel parallel to the ground, trigger guard downwards, muzzle pointing downrange with the fingers outside the trigger guard, as demonstrated by RO.							
Start signal:	Audible signa	Audible signal.						
Procedure:	At the start signal, engage targets.							
Remarks:	IMP2 activate	s IT6, which remains	s visible.					

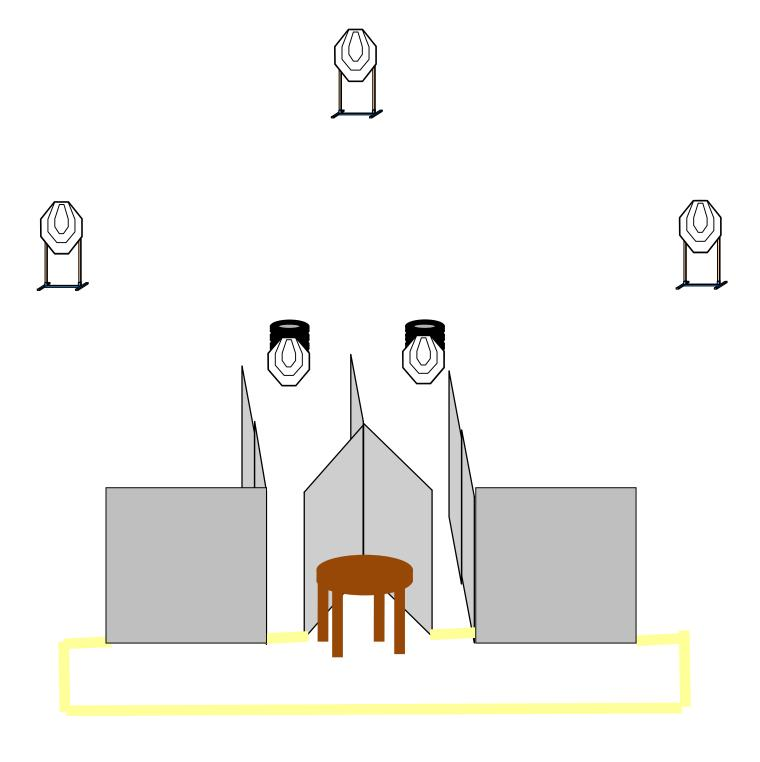




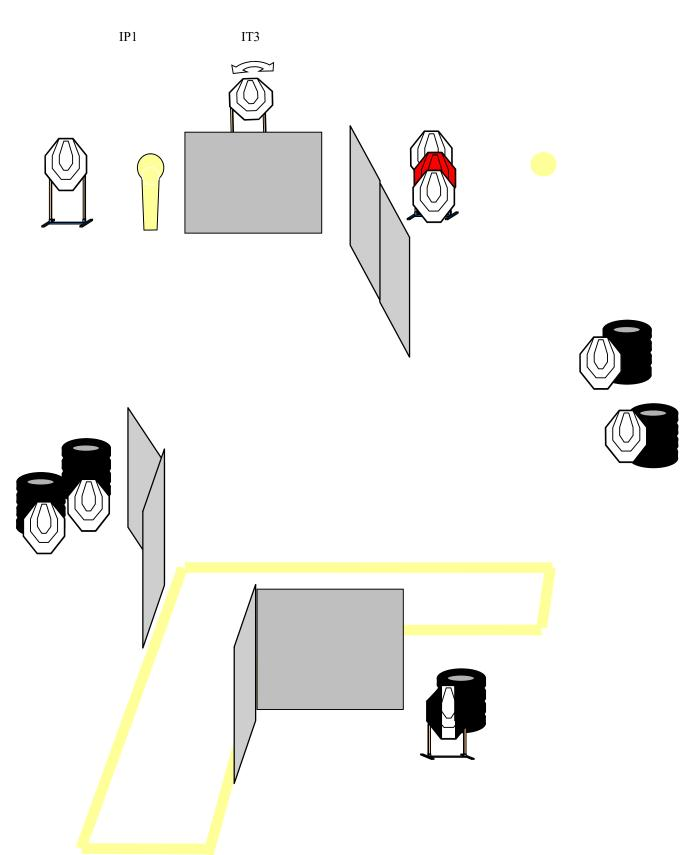
COF:	Short Course				Stage 8				
Targets:	IPSC targets	IPSC mini targets	IPSC poppers.	IPSC mini poppers	IPSC metal plates				
	4	-	3	-	1				
Distance:		Rounds to be scored:	12	Max. points:	60				
The firearm ready condition:	CONDITION	CONDITION 1							
Start position:	competitor at	Inside the demarcated area, gun in the ready condition, held in both hes, stock touching the competitor at hip level, barrel parallel to the ground, trigger guard downwards, muzzle pointing downrange with the fingers outside the trigger guard, as demonstrated by RO.							
Start signal:	Audible signal								
Procedure:	At the start signal, engage targets.								
Remarks:	IP3 activates	T2, which remains v	isible.						



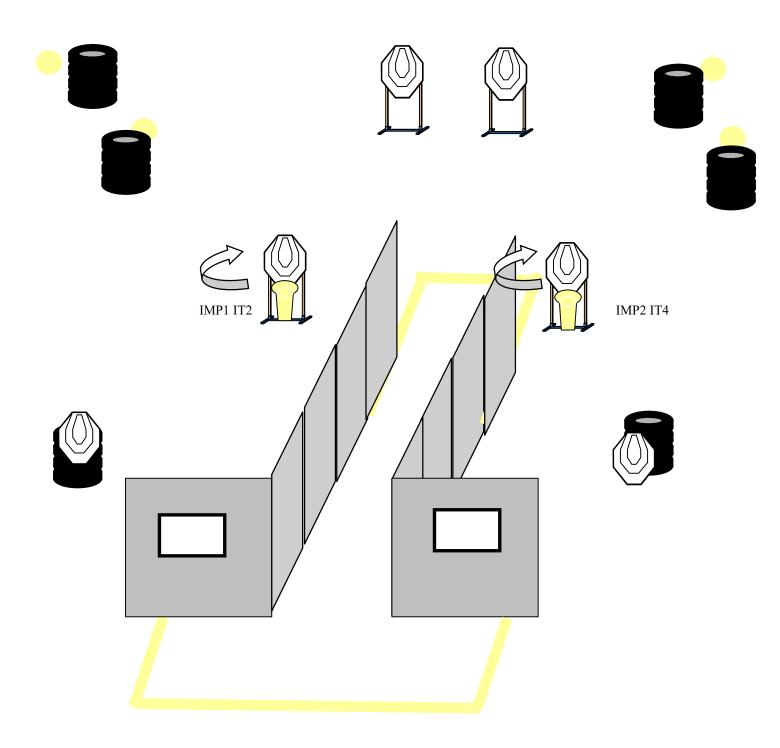
COF:	Short Course				Stage 9		
Targets:	IPSC targets	IPSC mini targets	IPSC poppers.	IPSC mini poppers	IPSC metal plates		
	4	-	-	2	2		
Distance:		Rounds to be scored:	12	Max. points:	60		
The firearm ready condition:	CONDITION 1						
Start position:	competitor at	hip level, barrel para	llel to the ground,	n, held in both hes, stoc trigger guard downward as demonstrated by RC	ds, muzzle pointing		
Start signal:	Audible signal						
Procedure:	At the start signal, engage targets.						
Remarks:	IMP1, IMP2 a	ctivates IT1 and IT4	, which remains vi	sible.			



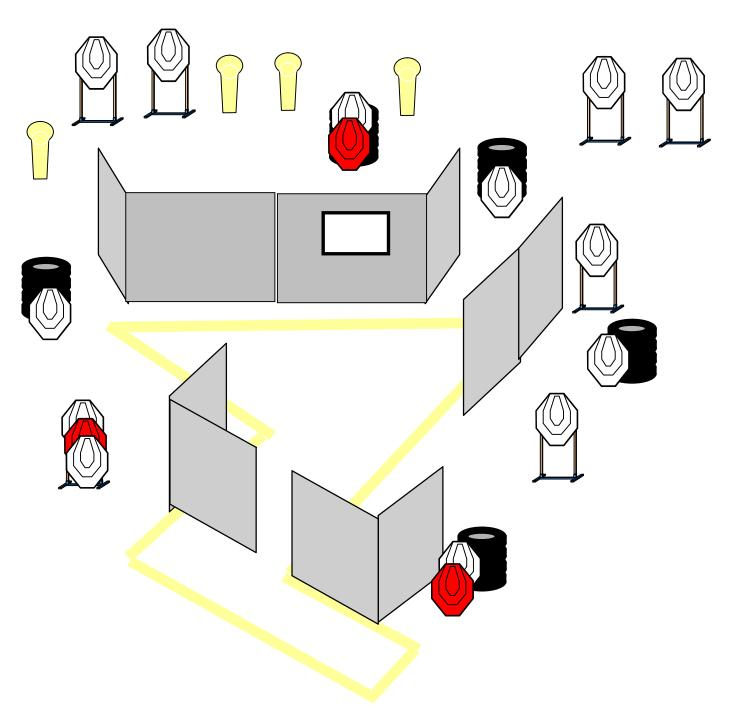
COF:	Short Course				Stage 10	
Targets:	IPSC targets	IPSC mini targets	IPSC poppers.	IPSC mini poppers	IPSC metal plates	
	5	-	-	-	-	
Distance:		Rounds to be scored:	10	Max. points:	50	
The firearm ready condition:	CONDITION 1, on the table.					
Start position:	Inside the demarcated area, as demonstrated by RO.					
Start signal:	Audible signal					
Procedure:	At the start signal, engage targets.					
Remarks:						



COF:	Medium Course				Stage 11
Targets:	IPSC targets	IPSC mini targets	IPSC poppers.	IPSC mini poppers	IPSC metal plates
		-			
	9	-	-	1	1
Distance:		Rounds to be scored:	20	Max. points:	100
The firearm ready condition:	CONDITION 1				
Start position:	Inside the demarcated area, gun in the ready condition, held in both hes, stock touching the competitor at hip level, barrel parallel to the ground, trigger guard downwards, muzzle pointing downrange with the fingers outside the trigger guard, as demonstrated by RO.				
Start signal:	Audible signal				
Procedure:	At the start signal, engage targets.				
Remarks:	IMP1 activates IT4 which remains visible.				



COF:	Medium Course				Stage 12	
Targets:	IPSC targets	IPSC mini targets	IPSC poppers.	IPSC mini poppers	IPSC metal plates	
	6	-	-	2	4	
Distance:		Rounds to be scored:	18	Max. points:	80	
The firearm ready condition:	CONDITION 1					
Start position:	Inside the demarcated area, gun in the ready condition, held in both hes, stock touching the competitor at hip level, barrel parallel to the ground, trigger guard downwards, muzzle pointing downrange with the fingers outside the trigger guard, as demonstrated by RO.					
Start signal:	Audible signal.					
Procedure:	At the start signal, engage targets.					
Remarks:	IMP1, IMP2 activates IT2 and IT4, which remains visible.					



COF:	Long Course				Stage 13	
Targets:	IPSC targets	IPSC mini targets	IPSC poppers.	IPSC mini poppers	IPSC metal plates	
	13		4	-	-	
Distance:		Rounds to be scored:	30	Max. points:	150	
The firearm ready condition:	CONDITION 1					
Start position:	Inside the demarcated area, gun in the ready condition, held in both hes, stock touching the competitor at hip level, barrel parallel to the ground, trigger guard downwards, muzzle pointing downrange with the fingers outside the trigger guard, as demonstrated by RO.					
Start signal:	Audible signal.					
Procedure:	At the start signal, engage targets.					
Remarks:						