V STAGE OF THE XXXV BRAZILIAN CHAMPIONSHIP AND INTERNATIONAL OPEN OF IPSC HANDGUN APTIRO COUNTRY CLUB — PARAIBA

COURSES OF FIRE:				
STAGE	COURSE TYPE	SHOTS	POINTS	PERCENTAGE OF TOTAL
STAGE 1	LONG COURSE	32	160	11,42%
JINGL I	EONG COOKSE	32	100	11,4270
STAGE 2	SHORT COURSE	12	60	4,29%
STAGE 3	MEDIUM COURSE	24	120	8,57%
STAGE 4	MEDIUM COURSE	24	120	8,57%
STAGE 5	SHORT COURSE	12	60	4,29%
STAGE 6	MEDIUM COURSE	24	120	8,57%
STAGE 7	SHORT COURSE	12	60	4,29%
STAGE 8	SHORT COURSE	12	60	4,29%
STAGE 9	MEDIUM COURSE	24	120	8,57%
STAGES	WEDIOW COOKSE	24	120	8,5770
STAGE 10	LONG COURSE	32	160	11,42%
STAGE 11	MEDIUM COURSE	24	120	8,57%
STAGE 12	SHORT COURSE	12	60	4,29%
STAGE 13	SHORT COURSE	12	60	4,29%
3,,,,,,,,	3			1,2570
STAGE 14	MEDIUM COURSE	24	120	8,57%
TOTAL		280	1400	100,00%
AREA 1		140	720	50,00%
AREA 2		140	720	50,00%
STAGES RATIO - 6 (SHORTS) + 6 (MEDIUM) + 2 (LONG)				



STAGE 01

TARGETS: 14 IPSC TARGETS, 2 IPSC METAL PLATE E 2 IPSC POPPERS.

NUMBER OF ROUNDS TO BE SCORED = 32

START POSITION: INSIDE THE AREA AS DEMONSTRATED BY RO.

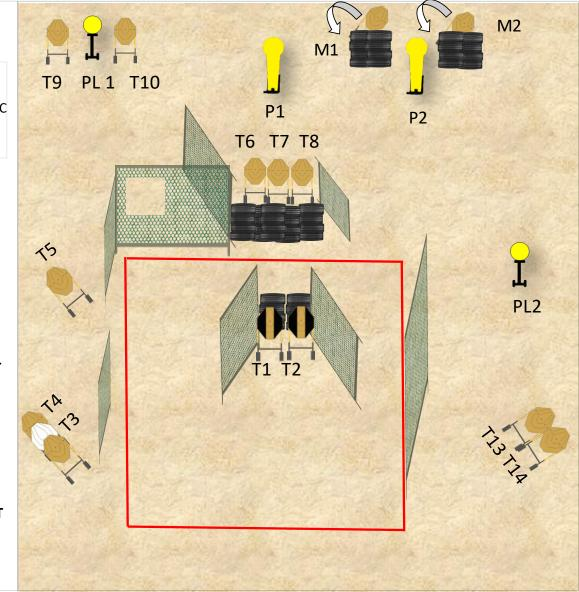
TIME STARTS: AUDIBLE SIGNAL

PROCEDURE: AT THE START

SIGNAL, ENGAGE

TARGETS.

PS: P2 ACTIVATE M1 AND M2 WHICH WILL REMAIN VISIBLE AT REST.





STAGE 2

TARGETS: 03 IPSC TARGETS, 01 IPSC POPPER, 05 IPSC PLATE

NUMBER OF ROUNDS TO BE SCORED = 12

START POSITION: INSIDE THE AREA. HEELS TOUCHING THE START-LINE AS DEMONSTRATED BY RO.

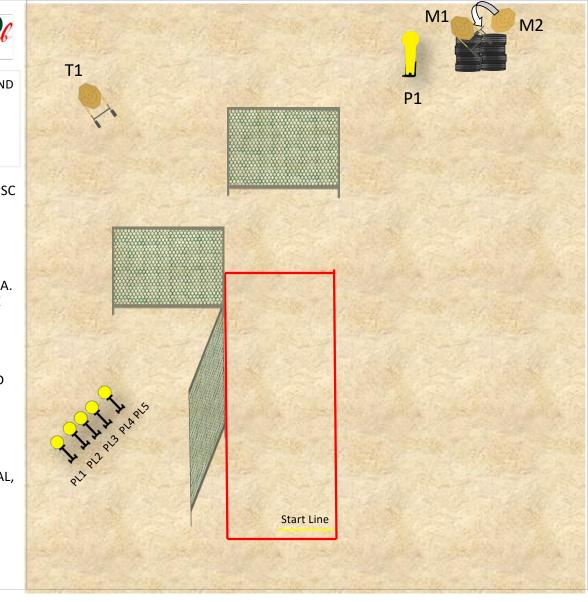
HANDGUN READY CONDITION: HANDGUN CHAMBER EMPTY, MAGAZINE INSERTED, HOLSTERED

TIME STARTS: AUDIBLE SIGNAL, GUN ONLY MAGAZINE INSERT, CHAMBERS EMPTY.

PROCEDURE: AT THE START SIGNAL, ENGAGE

TARGETS.

PS: P1 ACTIVATE M1 AND M2 WHICH WILL REMAIN VISIBLE AT REST.





STAGE 3

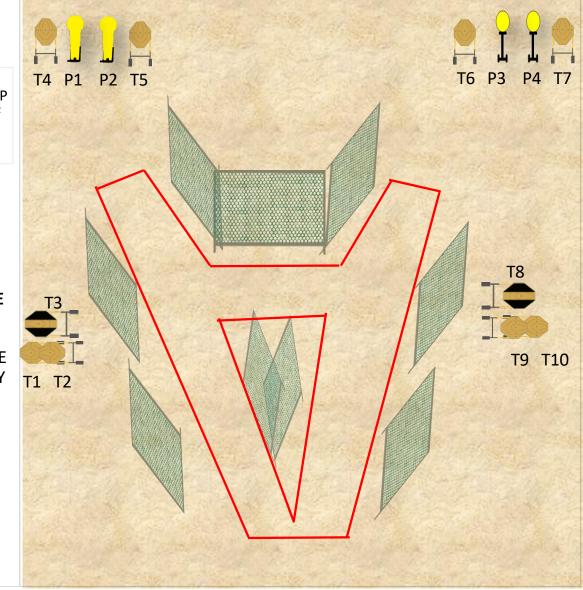
TARGETS: 10 IPSC TARGETS, 02 IPSC POPPER, 02 IPSC PLATE

NUMBER OF ROUNDS TO BE SCORED = 24

START POSITION: INSIDE THE AREA AS DEMONSTRATED BY RO

TIME STARTS: AUDIBLE SIGNAL

PROCEDURE: AT THE START SIGNAL, ENGAGE







STAGE 4

TARGETS: 11 IPSC TARGETS, 02 IPSC PLATE

NUMBER OF ROUNDS TO BE SCORED = 24

START POSITION: INSIDE THE AREA AS DEMONSTRATED BY RO

TIME STARTS: AUDIBLE SIGNAL

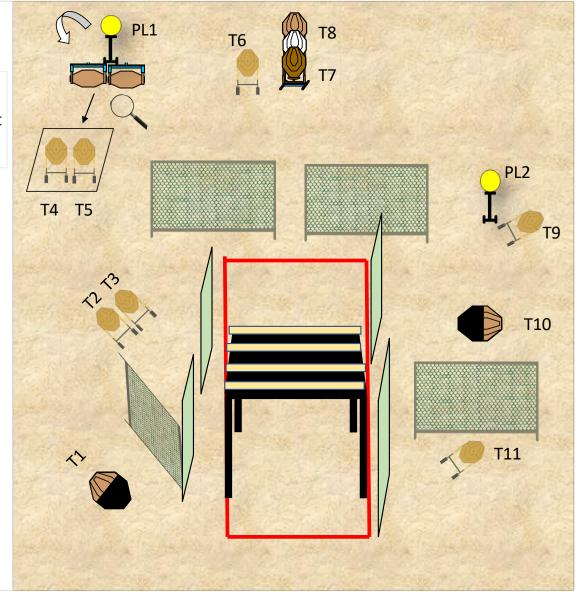
PROCEDURE: AT THE START

SIGNAL, ENGAGE

TARGETS.

PS: IN THIS STAGE WE HAVE A

COOPER TUNNEL





JOAO PESSOA – PARAIBA

STAGE 5

TARGETS: 05 IPSC TARGETS, 01 IPSC PLATE AND IPSC POPPER

NUMBER OF ROUNDS TO BE SCORED = 12

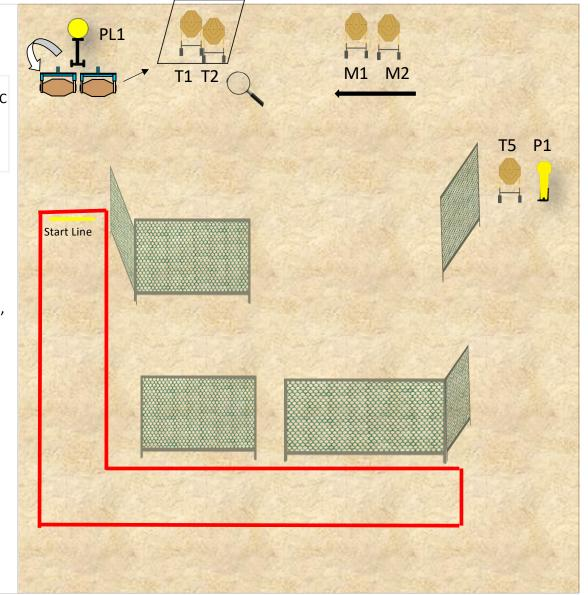
START POSITION: STANDING, INSIDE THE DESIGNATED AREA, TOES TOUCHING THE START LINE, AS DEMONSTRATED BY THE RO.

HANDGUN READY CONDITION: HANDGUN CHAMBER EMPTY, MAGAZINE INSERTED, HOLSTERED.

TIME STARTS: AUDIBLE SIGNAL

PROCEDURE: AT THE START SIGNAL, ENGAGE TARGETS.

PS: PL1 ACTIVATE T1 AND T2. P1 ACTIVATE M1 AND M2 WHICH WILL REMAIN VISIBLE AT REST.





STAGE 6

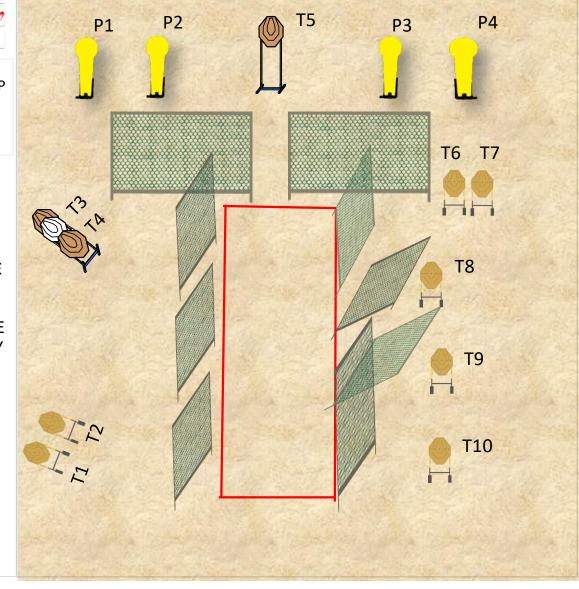
TARGETS: 10 IPSC TARGETS AND 04 IPSC POPPER.

NUMBER OF ROUNDS TO BE SCORED = 24

START POSITION: INSIDE THE AREA AS DEMONSTRATED BY RO.

TIME STARTS: AUDIBLE SIGNAL

PROCEDURE: AT THE START SIGNAL, ENGAGE







STAGE 7

TARGETS: 05 IPSC TARGETS, 01 IPSC PLATE AND 01 IPSC POPPER

NUMBER OF ROUNDS TO BE SCORED = 12

START POSITION: STANDING, INSIDE THE DESIGNATED AREA, HANDS TOUCHING THE MARKS, AS DEMONSTRATED BY THE RO.

HANDGUN READY CONDITION: HANDGUN CHAMBER AND MAGWELL EMPTY, HOLSTERED.

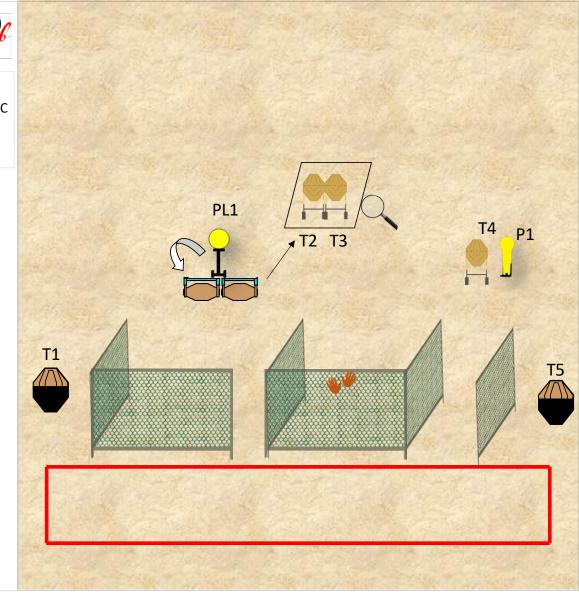
TIME STARTS: AUDIBLE SIGNAL

PROCEDURE: AT THE START

SIGNAL, ENGAGE

TARGETS.

PS: PL1 ACTIVATE T2 AND T3.





STAGE 8

TARGETS: 05 IPSC TARGETS, 01 IPSC PLATE AND 02 IPSC MINI POPPER

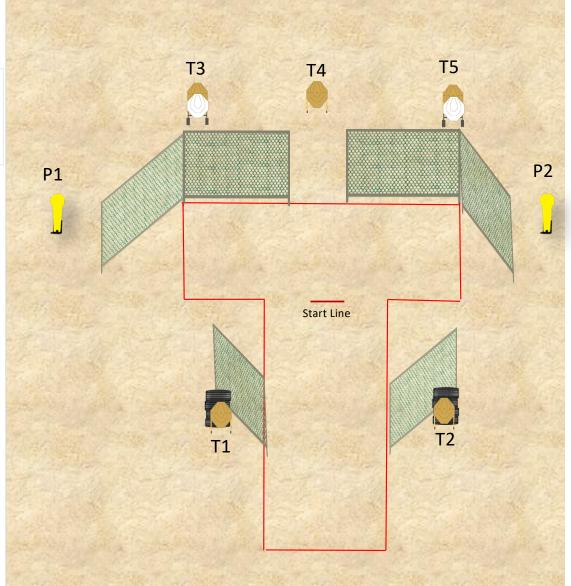
NUMBER OF ROUNDS TO BE SCORED = 12

START POSITION: STANDING, INSIDE THE DESIGNATED AREA, HEELS, TOUCHING THE STARTLINE, AS DEMONSTRATED BY THE RO.

TIME STARTS: AUDIBLE SIGNAL

PROCEDURE: AT THE START

SIGNAL, ENGAGE





STAGE 9

TARGETS: 08 IPSC TARGETS, 04 IPSC PLATE AND 04 IPSC MINI POPPER

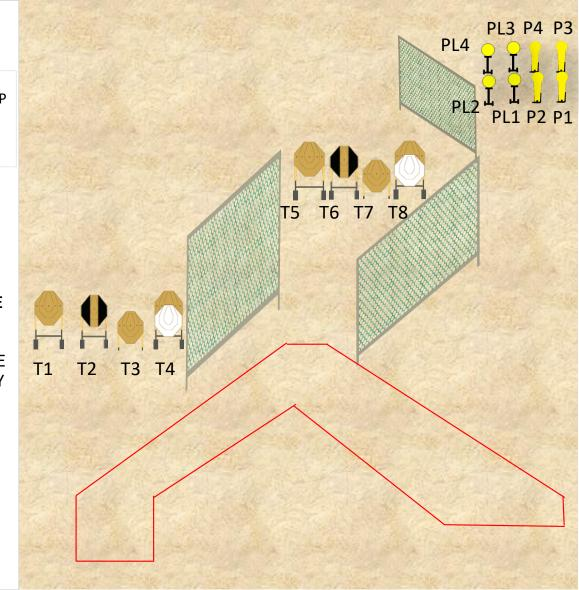
NUMBER OF ROUNDS TO BE SCORED = 24

START POSITION: INSIDE THE AREA AS DEMONSTRATED BY RO.

TIME STARTS: AUDIBLE SIGNAL

PROCEDURE: AT THE START

SIGNAL, ENGAGE





STAGE 10

TARGETS: 15 IPSC TARGETS AND 02 IPSC POPPER

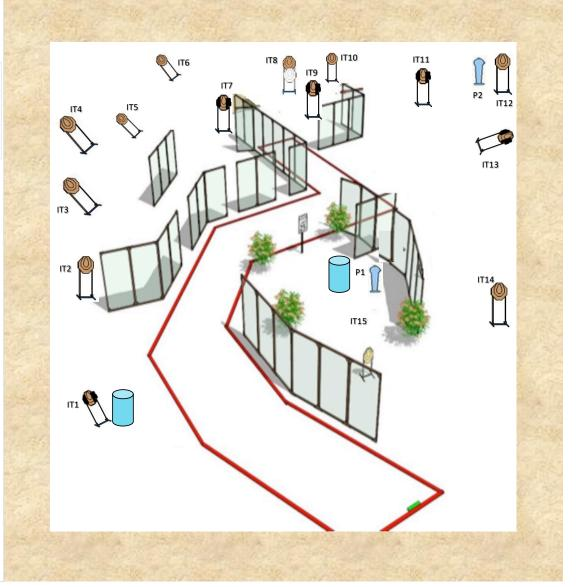
NUMBER OF ROUNDS TO BE SCORED = 32

START POSITION: INSIDE THE AREA AS DEMONSTRATED BY RO

TIME STARTS: AUDIBLE SIGNAL

PROCEDURE: AT THE START

SIGNAL, ENGAGE





STAGE 11

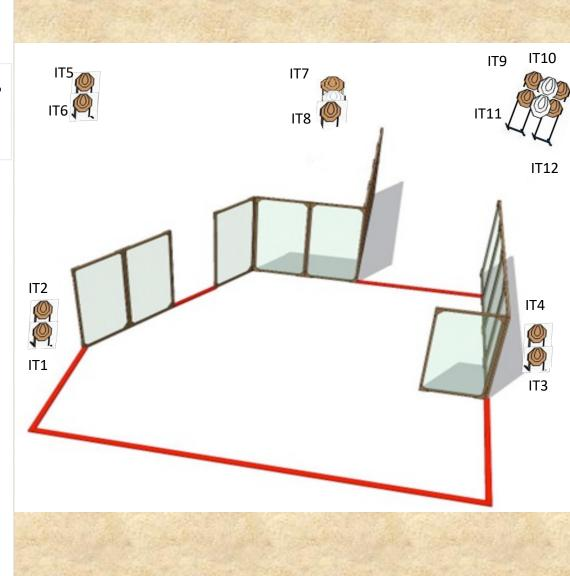
TARGETS: 12 IPSC TARGETS

NUMBER OF ROUNDS TO BE SCORED = 24

START POSITION: INSIDE THE AREA AS DEMONSTRATED BY RO

TIME STARTS: AUDIBLE SIGNAL

PROCEDURE: AT THE START SIGNAL, ENGAGE





STAGE 12

TARGETS: 04 IPSC TARGETS, 04

IPSC PLATE.

NUMBER OF ROUNDS TO BE SCORED = 12

START POSITION: STANDING, INSIDE THE DESIGNATED AREA, FEET TOUCHING THE STARTLINE.

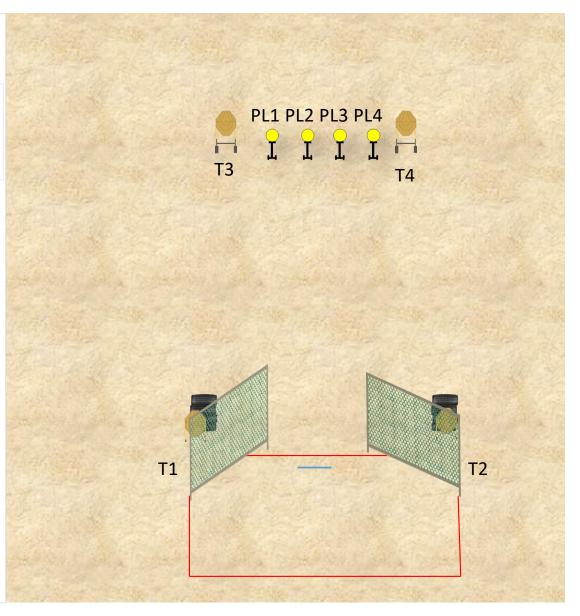
HANDGUN READY CONDITION:

HANDGUN CHAMBER EMPTY, MAGAZINE INSERTED, HOLSTERED

TIME STARTS: AUDIBLE SIGNAL

PROCEDURE: AT THE START

SIGNAL, ENGAGE





STAGE 13

TARGETS: 05 IPSC TARGETS, 02 IPSC MINI POPPER.

NUMBER OF ROUNDS TO BE SCORED = 12

START POSITION: STANDING, INSIDE THE DESIGNATED AREA, HEELS, TOUCHING THE STARTLINE, AS DEMONSTRATED BY THE RO.

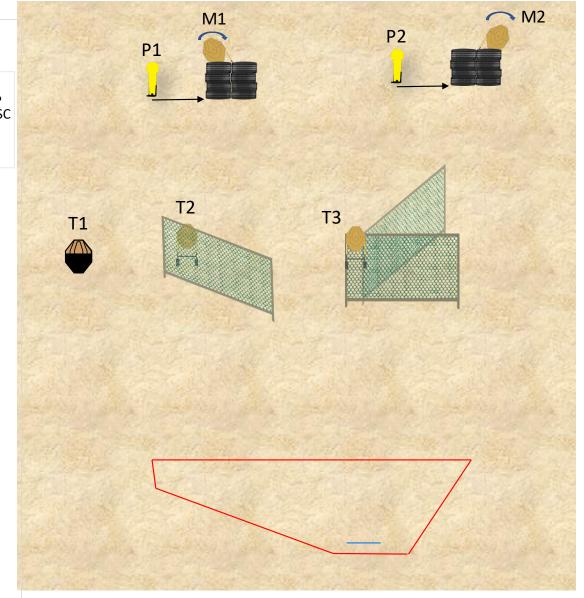
TIME STARTS: AUDIBLE SIGNAL

PROCEDURE: AT THE START

SIGNAL, ENGAGE

TARGETS.

PS: P1 ACTIVATE M1 AND P2 ACTIVATE M2 WHICH WILL REMAIN VISIBLE AT REST.





STAGE 14

TARGETS: 10 IPSC TARGETS, 04 IPSC MINI POPPER.

NUMBER OF ROUNDS TO BE SCORED = 24

START POSITION: INSIDE THE AREA AS DEMONSTRATED BY RO.

TIME STARTS: AUDIBLE SIGNAL

PROCEDURE: AT THE START

SIGNAL, ENGAGE

