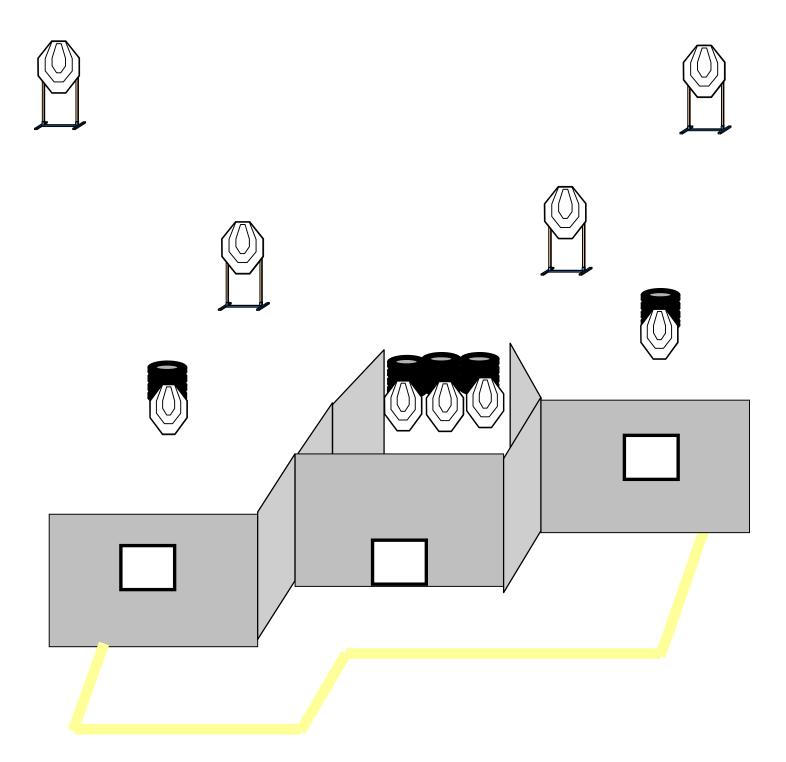
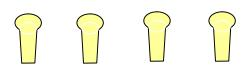
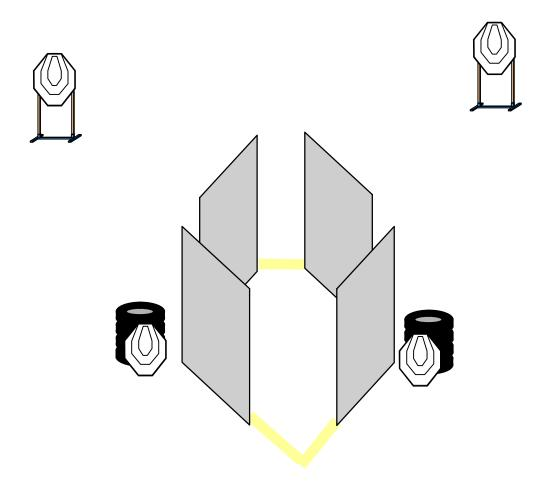
STAGE 01	MEDIUM COURSE	18	6,92%
STAGE 02	SHORT COURSE	12	4,62%
STAGE 03	SHORT COURSE	12	4,62%
STAGE 04	SHORT COURSE	12	4,62%
STAGE 05	MEDIUM COURSE	16	6,15%
STAGE 06	SHORT COURSE	12	4,62%
STAGE 07	MEDIUM COURSE	18	6,92%
STAGE 08	MEDIUM COURSE	22	8,46%
STAGE 09	LONG COURSE	30	11,53%
STAGE 10	SHORT COURSE	12	4,62%
STAGE 11	SHORT COURSE	12	4,62%
STAGE 12	SHORT COURSE	12	4,62%
STAGE 13	MEDIUM COURSE	20	7,69%
STAGE 14	MEDIUM COURSE	20	7,69%
STAGE 15	LONG COURSE	32	12,30%
TOTAL	•	260	100%

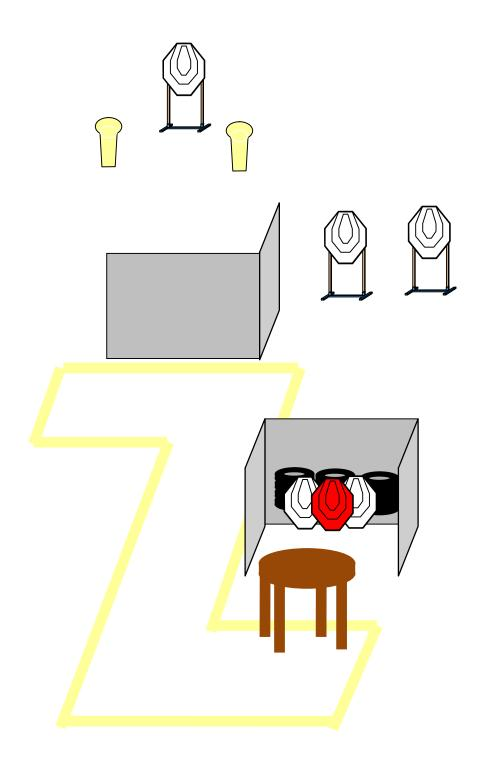


COF:	Medium Cour	rse		Medium Course				
Targets:	IPSC targets	IPSC mini targets	IPSC poppers.	IPSC mini poppers	IPSC metal plates			
	-	9	-	-	-			
Distance:		Rounds to be scored:	18	Max. points:	90			
Handgun ready condition:								
Start position:	Inside the den	narcated area, as dem	onstrated by RO.					
Start signal:	Audible signa	1						
Procedure:	At the start sig	At the start signal, engage targets.						
Remarks:								

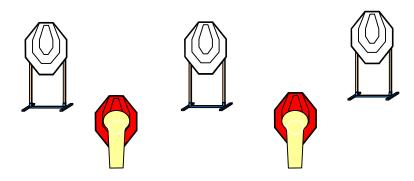


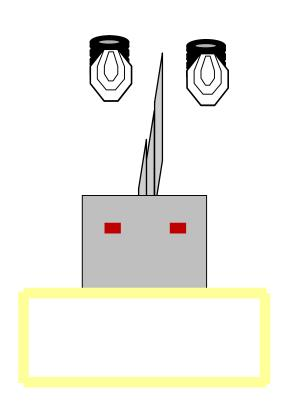


COF:	Short Course				Stage 2		
Targets:	IPSC targets	IPSC mini targets	IPSC poppers.	IPSC mini poppers	IPSC metal plates		
	4	-	-	4	-		
Distance:		Rounds to be scored:	12	Max. points:	60		
Handgun ready condition:							
Start position:	Inside the den	narcated area, as dem	onstrated by RO.				
Start signal:	Audible signal						
Procedure:	At the start sig	At the start signal, engage targets.					
Remarks:		-	<u>-</u>		-		

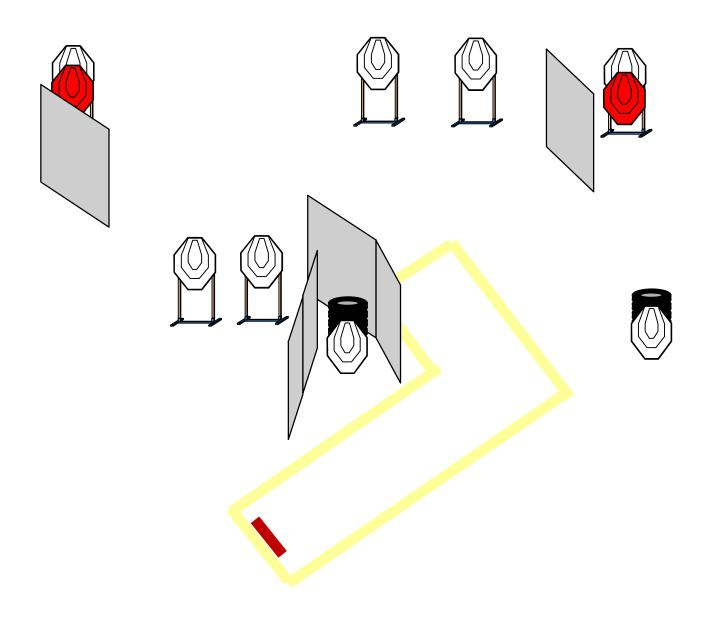


COF:	Short Course				Stage 3		
Targets:	IPSC targets	IPSC mini targets	IPSC poppers.	IPSC mini poppers	IPSC metal plates		
	5	-	-	2	-		
Distance:		Rounds to be scored:	12	Max. points:	60		
Handgun ready condition:	Hangun cham	ber and magwell emp	oty, both on the tab	ble.			
Start position:	Inside the den	narcated area, as dem	onstrated by RO.				
Start signal:	Audible signa	Audible signal					
Procedure:	At the start sig	gnal, engage targets.					
Remarks:							



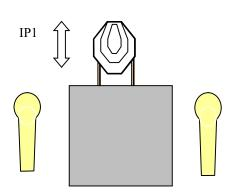


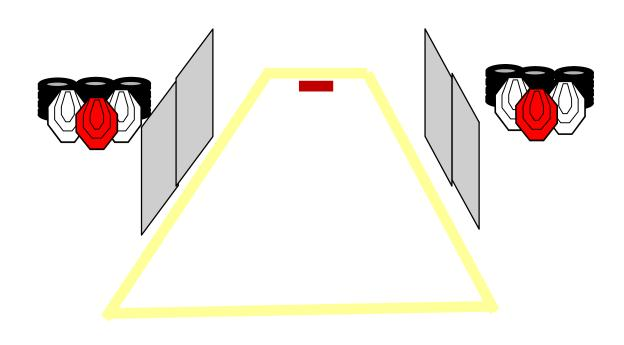
COF:	Short Course				Stage 4	
Targets:	IPSC targets	IPSC mini targets	IPSC poppers.	IPSC mini poppers	IPSC metal plates	
	5	-	-	2	-	
Distance:		Rounds to be scored:	12	Max. points:	60	
Handgun ready condition:						
Start position:	Inside the den	narcated area, with yo	our palms on the m	arks, as demonstrated l	by RO.	
Start signal:	Audible signal					
Procedure:	At the start signal, engage targets.					
Remarks:	ONLY WITH	THE STRONG HA	ND.			



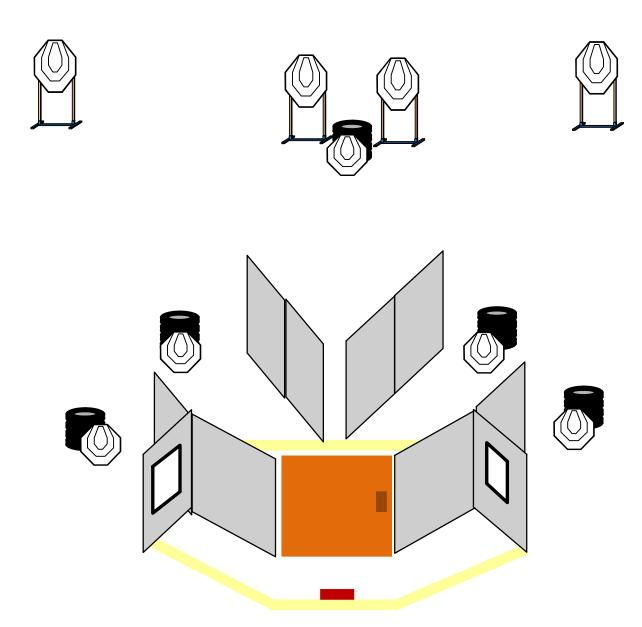
COF:	Medium Cour	Medium Course				
Targets:	IPSC targets	IPSC mini targets	IPSC poppers.	IPSC mini poppers	IPSC metal plates	
	8	-	-	-	-	
Distance:		Rounds to be scored:	16	Max. points:	80	
Handgun ready condition:						
Start position:	Standing, heel	ls against the start lin	e, as demonstrated	by RO.		
Start signal:	Audible signal					
Procedure:	At the start signal, engage targets.					
Remarks:						

IT1

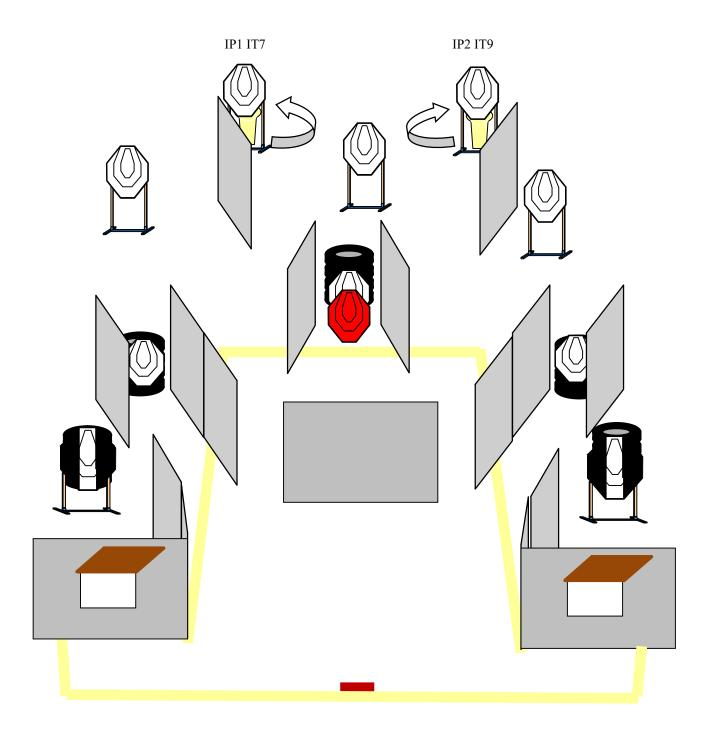




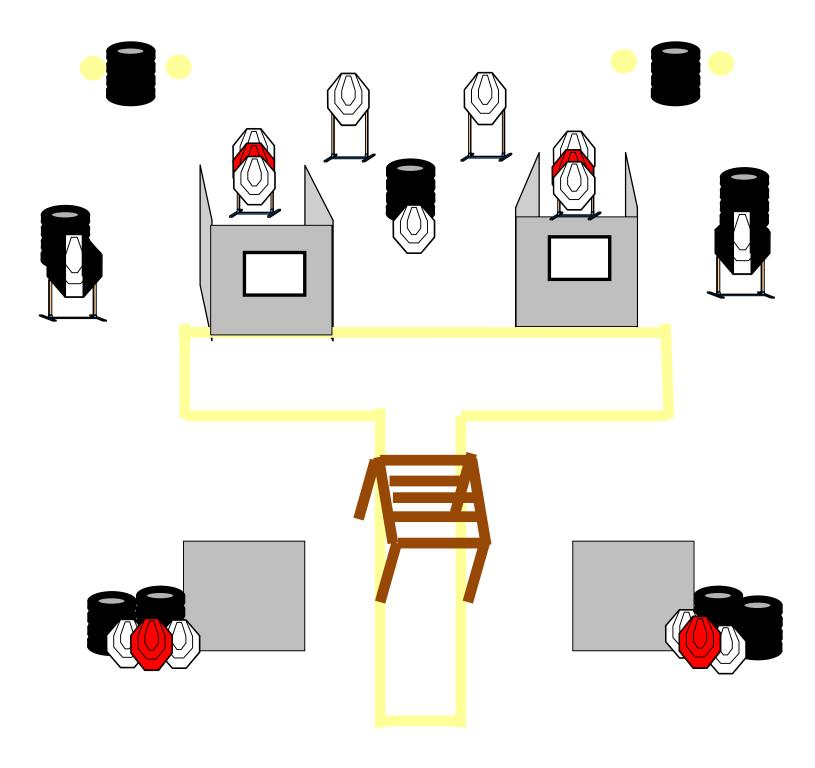
COF:	Short Course				Stage 6		
Targets:	IPSC targets	IPSC mini targets	IPSC poppers.	IPSC mini poppers	IPSC metal plates		
	5	-	2	-	-		
Distance:		Rounds to be scored:	12	Max. points:	60		
Handgun ready condition:							
Start position:	Standing, with	your toes touching	the start line, as de	monstrated by RO.			
Start signal:	Audible signal.						
Procedure:	At the start signal, engage targets.						
Remarks:	IP1 activates	T1, which remains v	isible.				



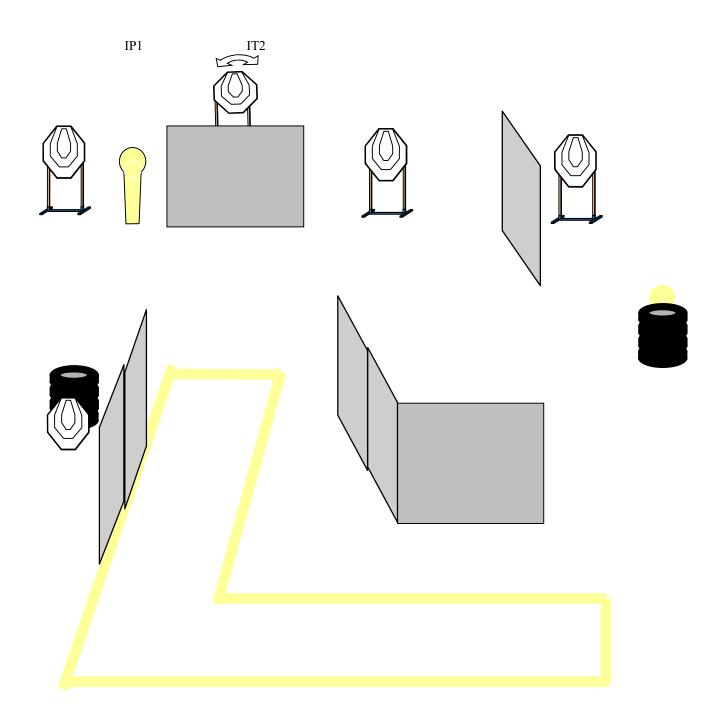
COF:	Medium Cour	rse			Stage 7		
Targets:	IPSC targets	IPSC mini targets	IPSC poppers.	IPSC mini poppers	IPSC metal plates		
		9	-		-		
Distance:		Rounds to be scored:	18	Max. points:	90		
Handgun ready condition:	Handgun char	nber and magazine in	nserted, in holster.				
Start position:	Standing, heel	ls against the start lin	e, as demonstrated	l by RO.			
Start signal:	Audible signa	Audible signal.					
Procedure:	At the start sig	gnal, engage targets.					
Remarks:							



COF:	Medium Cour	se			Stage 8	
Targets:	IPSC targets	IPSC mini targets	IPSC poppers.	IPSC mini poppers	IPSC metal plates	
	10	-	-	2	-	
Distance:		Rounds to be scored:	22	Max. points:	110	
Handgun ready condition:						
Start position:	Standing, hee	ls against the start lin	e, as demonstrated	d by RO.		
Start signal:	Audible signal.					
Procedure:	At the start signal, engage targets.					
Remarks:	IP1, IP2 activ	ates IT7 and IT9, wh	ich remains visible	e.		

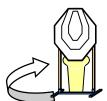


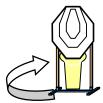
COF:	Long Course	Long Course				
Targets:	IPSC targets	IPSC mini targets	IPSC poppers.	IPSC mini poppers	IPSC metal plates	
	13	-	-	-	4	
Distance:		Rounds to be scored:	30	Max. points:	150	
Handgun ready condition:						
Start position:	Inside the den	narcated area, as dem	onstrated by RO.			
Start signal:	Audible signa	1				
Procedure:	At the start signal, engage targets.					
Remarks:	Cooper Tunne	el				

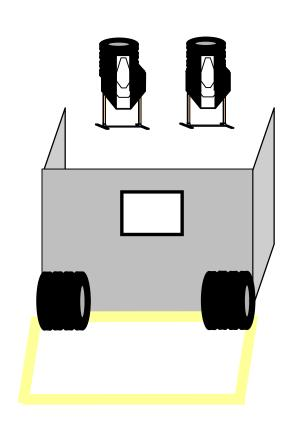


COF:	Short Course				Stage 10		
Targets:	IPSC targets	IPSC mini targets	IPSC poppers.	IPSC mini poppers	IPSC metal plates		
	5	-	1	-	1		
Distance:		Rounds to be scored:	12	Max. points:	60		
Handgun ready condition:							
Start position:	Inside the den	narcated area, as dem	onstrated by RO.				
Start signal:	Audible signal						
Procedure:	At the start signal, engage targets.						
Remarks:	IP1 activates l	T2, which remains v	isible.				

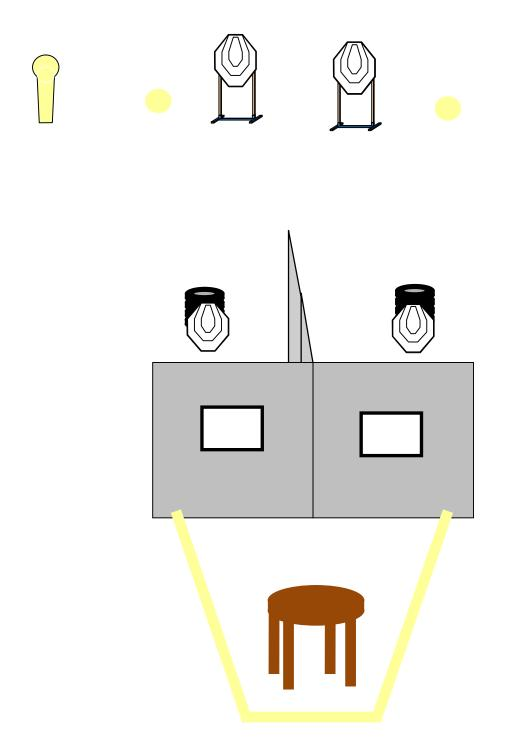
IP1 IT3 IP2 IT4



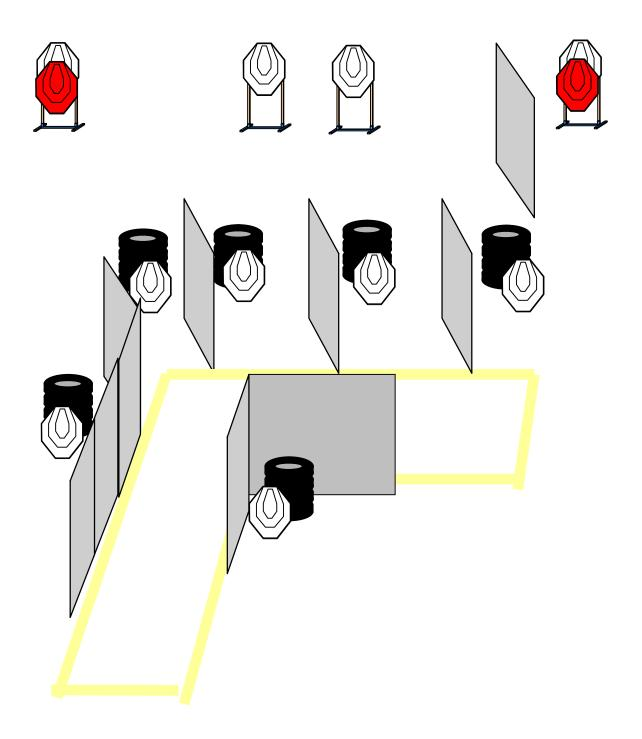




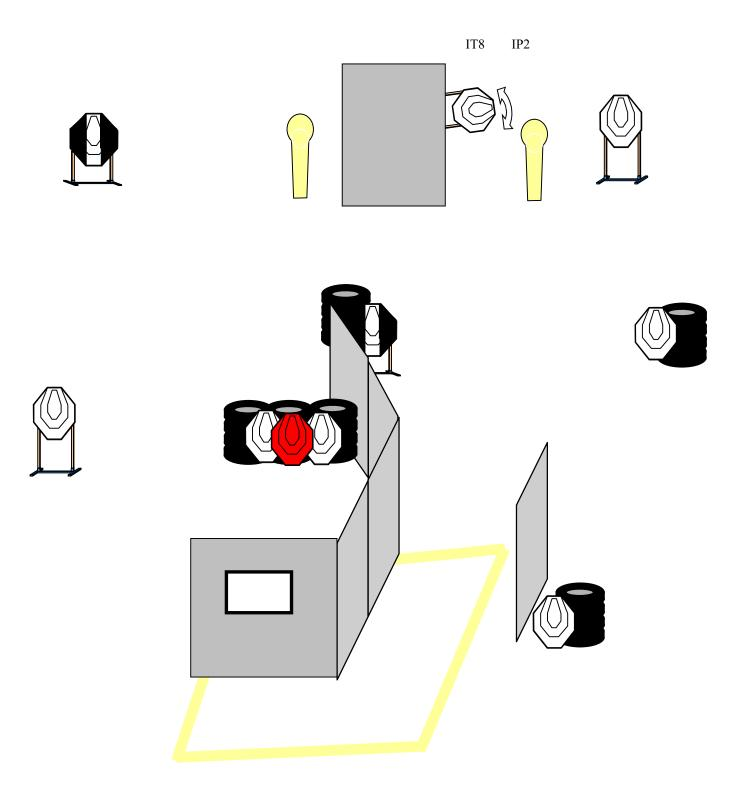
COF:	Short Course				Stage 11		
Targets:	IPSC targets	IPSC mini targets	IPSC poppers.	IPSC mini poppers	IPSC metal plates		
	4	-	-	2	2		
Distance:		Rounds to be scored:	12	Max. points:	60		
Handgun ready condition:							
Start position:	On your kneed by RO.	s, inside the demarca	ted area, both hand	ds touching one the tire	s, as demonstrated		
Start signal:	Audible signal						
Procedure:	At the start sig	At the start signal, engage targets.					
Remarks:	IP1, IP2 activ	ates IT3 and IT4, wh	ich remains visible	2.			



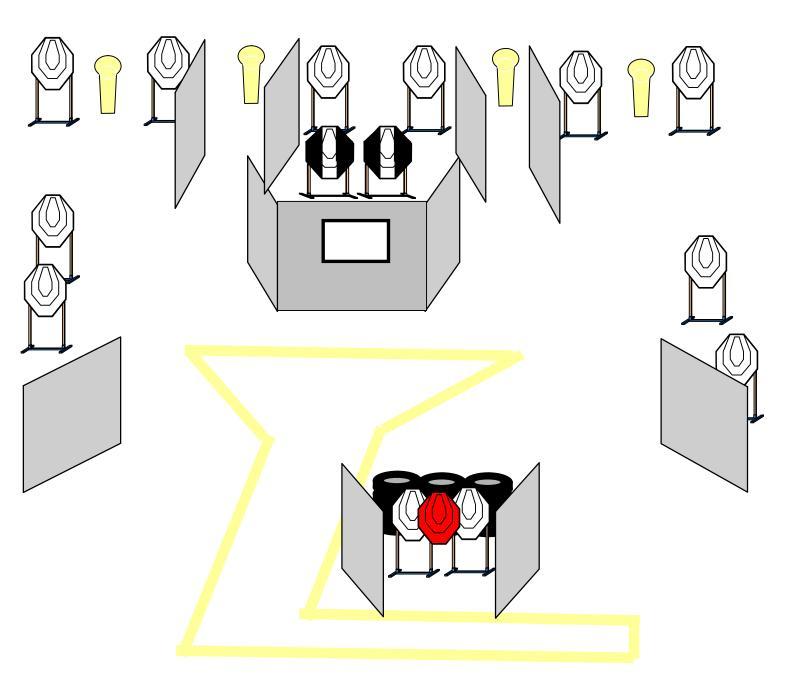
COF:	Short Course				Stage 12	
Targets:	IPSC targets	IPSC mini targets	IPSC poppers.	IPSC mini poppers	IPSC metal plates	
	4	-	2	-	2	
Distance:		Rounds to be scored:	12	Max. points:	60	
Handgun ready condition:	Gun loaded on the table.					
Start position:	Inside the demarcated area, as demonstrated by RO.					
Start signal:	Audible signal					
Procedure:	At the start signal, engage targets.					
Remarks:	ONLY WITH THE WEAK HAND.					



COF:	Medium Course				Stage 13
Targets:	IPSC targets	IPSC mini targets	IPSC poppers.	IPSC mini poppers	IPSC metal plates
	10	-	-	-	-
Distance:		Rounds to be scored:	20	Max. points:	100
Handgun ready condition:					
Start position:	Inside the demarcated area, as demonstrated by RO.				
Start signal:	Audible signal				
Procedure:	At the start signal, engage targets.				
Remarks:					



COF:	Medium Course				Stage 14	
Targets:	IPSC targets	IPSC mini targets	IPSC poppers.	IPSC mini poppers	IPSC metal plates	
	9	-	2	-	-	
Distance:		Rounds to be scored:	20	Max. points:	100	
Handgun ready condition:						
Start position:	Inside the demarcated area, as demonstrated by RO.					
Start signal:	Audible signal.					
Procedure:	At the start signal, engage targets.					
Remarks:	IP2 activates IT8, which remains visible.					



COF:	Long Course				Stage 15
Targets:	IPSC targets	IPSC mini targets	IPSC poppers.	IPSC mini poppers	IPSC metal plates
	14	-	4	-	-
Distance:		Rounds to be scored:	32	Max. points:	160
Handgun ready condition:					
Start position:	Inside the demarcated area, as demonstrated by RO.				
Start signal:	Audible signal.				
Procedure:	At the start signal, engage targets.				
Remarks:					