

Filie-se a essas entidades do Tiro

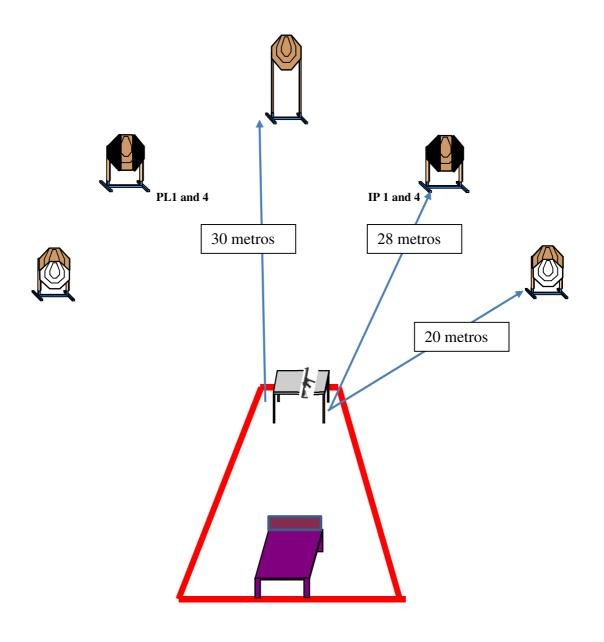
I ETAPA DO XX CAMPEONATO BRASILEIRO DE IPSC RIFLE

22 e 23 de março de 2024 – Guaimbê - SP – Brasil



Stage – IPSC MINI RIFLE

(Stage 1)



Targets	5 IPSC TARGET
Minimum number of rounds	10
The MINI RIFLE ready condition	Loaded (Option 1) Magazine full and installed (if applicable), chamber loaded, hammer and/or trigger cocked, and safety applied (i.e., the firearm is designed to have one) on the mark as shown.
Start Position	Lying in the center of the bed, face up, arms extended along the body, as shown, as demonstrated.
Time Starts	Audible signal
Procedure	At the start signal engage targets.
Observation	



Filie-se a essas

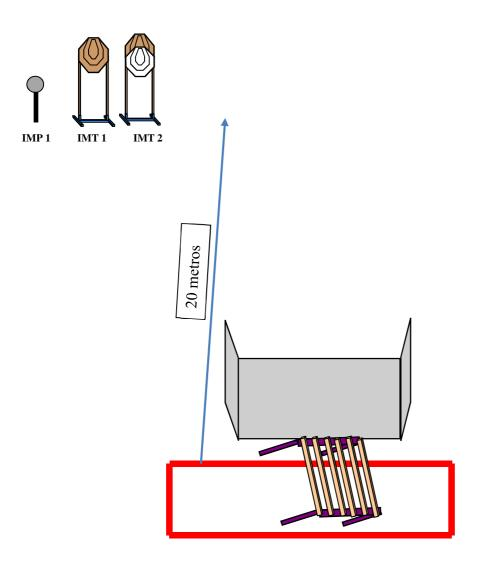
I ETAPA DO XX CAMPEONATO BRASILEIRO DE IPSC RIFLE

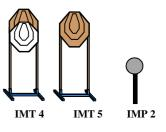
22 e 23 de março de 2024 – Guaimbê - SP – Brasil



entidades do Tiro Stage - IPSC MINI RIFLE

(Stage 02)





Targets	4 IPSC MINI TARGET and 2 IPSC METAL PLATE
Minimum number of rounds	10
The MINI RIFLE ready condition	Loaded (Option 1)
Start Position	Standing, inside the area, MINI RIFLE held ONLY WITH THE WEAK HAND, trigger guard lowered, barrel parallel to the ground, finger off the trigger as shown, as demonstrated.
Time Starts	Audible signal
Procedure	At the starting signal, attack the targets, passing through the Cooper Tunnel.



Filie-se a essas entidades do Tiro

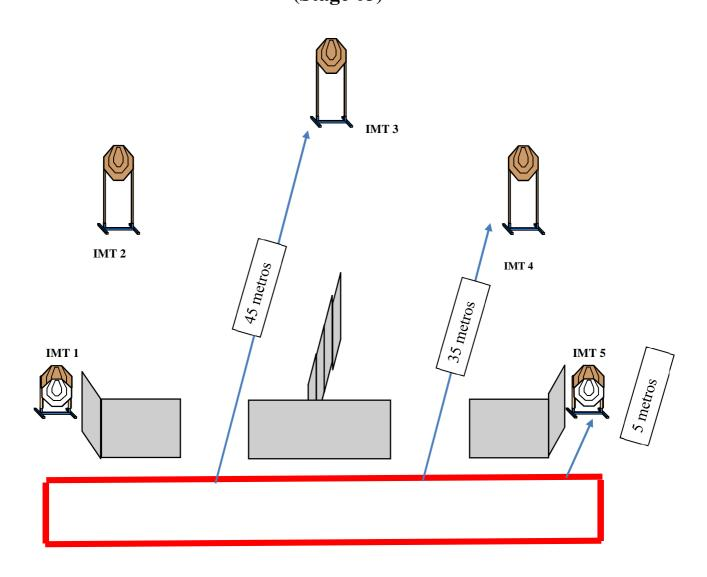
I ETAPA DO XX CAMPEONATO BRASILEIRO DE IPSC RIFLE

22 e 23 de março de 2024 - Guaimbê - SP - Brasil



Stage – IPSC MINI RIFLE

(Stage 03)



Targets	5 IPSC MINI TARGET
Minimum number of rounds	10
The MINI RIFLE ready condition	Unloaded (Option 3) Fixed magazine must be empty, detachable magazines removed and chamber must be empty. The action may be open or chosed.
Start Position	Standing erect, with the MINI RIFLE in the ready condition, held in both hands, stock touching the competitor at hip level, barrel parallel to the ground, trigger guard downwards, muzzle pointing downrange and with the fingers outside the trigger guard, as demonstrated.
Time Starts	Audible signal
Procedure	At the start signal engage targets.
Observation	



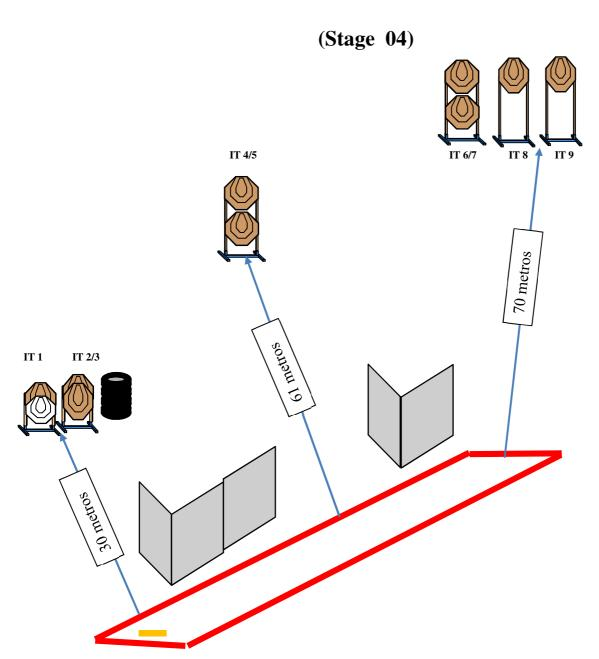
Filie-se a essas entidades do Tiro

I ETAPA DO XX CAMPEONATO BRASILEIRO DE IPSC RIFLE

22 e 23 de março de 2024 - Guaimbê - SP - Brasil



Stage - IPSC MINI RIFLE



Targets	9 IPSC TARGET
Minimum number of rounds	18
The MINI RIFLE ready condition	Loaded (Option 1)
Start Position	Standing erect heels touching the start line, with the MINI RIFLE in the ready condition, held in both hands, stock touching the competitor at hip level, barrel parallel to the ground, trigger guard downwards, muzzle pointing downrange and with the fingers outside the trigger guard, as demonstrated.
Time Starts	Audible signal
Procedure	At the start signal engage targets.



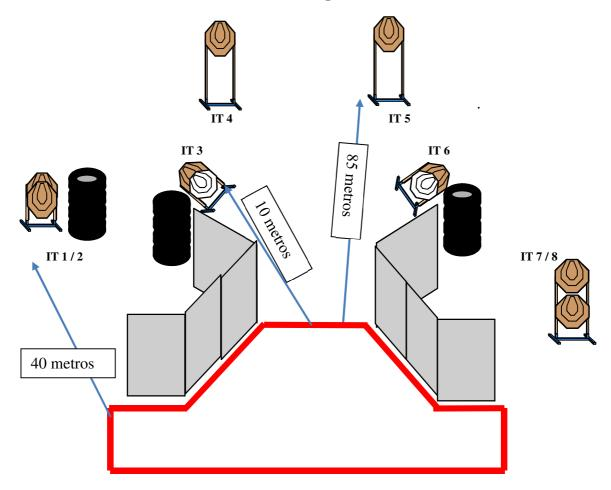
22 e 23 de março de 2024 – Guaimbê - SP – Brasil



Filie-se a essas entidades do Tiro

Stage – IPSC MINI RIFLE

(Stage 5)



Targets	8 IPSC TARGET
Minimum number of rounds	16
The MINI RIFLE ready condition	Loaded (Option 1)
Start Position	Standing erect, with the MINI RIFLE in the ready condition, held in both hands, stock touching the competitor at hip level, barrel parallel to the ground, trigger guard downwards, muzzle pointing downrange and with the fingers outside the trigger guard, as demonstrated.
Time Starts	Audible signal
Procedure	At the start signal engage targets.
Observation	

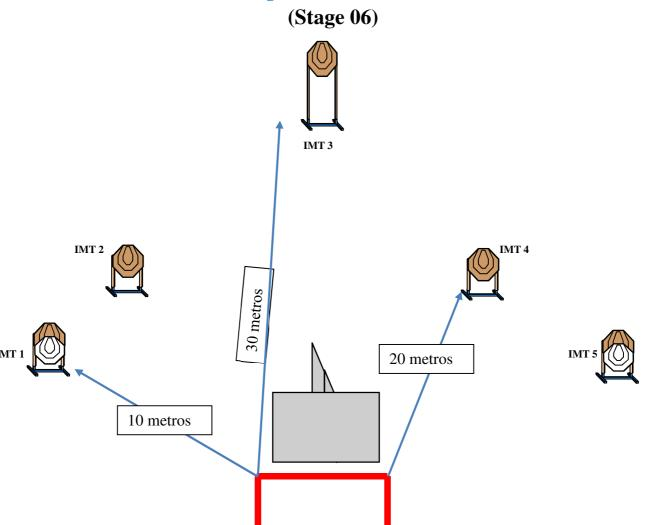


22 e 23 de março de 2024 – Guaimbê - SP – Brasil



Filie-se a essas entidades do Tiro

Stage - IPSC MINI RIFLE



Targets	5 IPSC MINI TARGET
Minimum number of rounds	10
The MINI RIFLE ready condition	Unloaded (Option 3) Fixed magazine must be empty, detachable magazines removed and chamber must be empty. The action may be open or chosed.
Start Position	Standing, inside the area, MINI RIFLE held ONLY WITH THE STRONG HAND, trigger guard lowered, barrel parallel to the ground, finger off the trigger as shown, as demonstrated.
Time Starts	Audible signal
Procedure	At the start signal engage targets.
Observation	

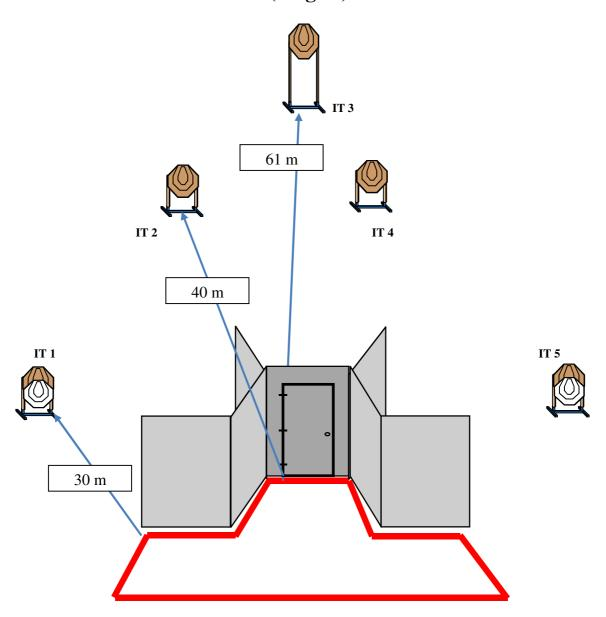


22 e 23 de março de 2024 – Guaimbê - SP – Brasil



Filie-se a essas entidades do Tiro

Stage – IPSC MINI RIFLE (Stage 7)



Targets	5 IPSC TARGET
Minimum number of rounds	10
The MINI RIFLE ready condition	Loaded (Option 1)
Start Position	Standing erect, with the MINI RIFLE in the ready condition, held in both hands, stock touching the competitor at hip level, barrel parallel to the ground, trigger guard downwards, muzzle pointing downrange and with the fingers outside the trigger guard, as demonstrated.
Time Starts	Audible signal
Procedure	At the starting signal, attack the targets, and the door must be opened with one hand.
Observation	

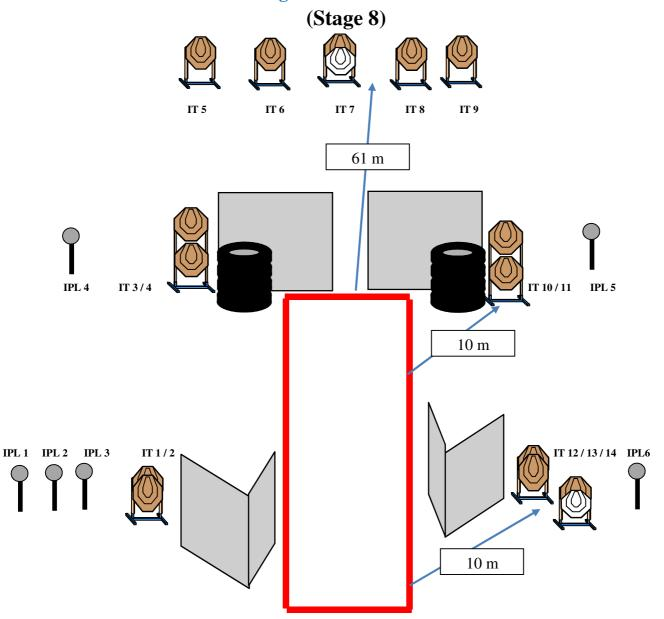


22 e 23 de março de 2024 - Guaimbê - SP - Brasil



Filie-se a essas entidades do Tiro

Stage – IPSC MINI RIFLE



Targets	14 IPSC TARGET and 6IPSC METAL PLATES
Minimum number of rounds	34
The MINI RIFLE ready condition	Loaded (Option 1)
Start Position	Standing erect, with the MINI RIFLE in the ready condition, held in both hands, stock touching the competitor at hip level, barrel parallel to the ground, trigger guard downwards, muzzle pointing downrange and with the fingers outside the trigger guard, as demonstrated.
Time Starts	Audible signal
Procedure	At the start signal engage targets.
Observation	

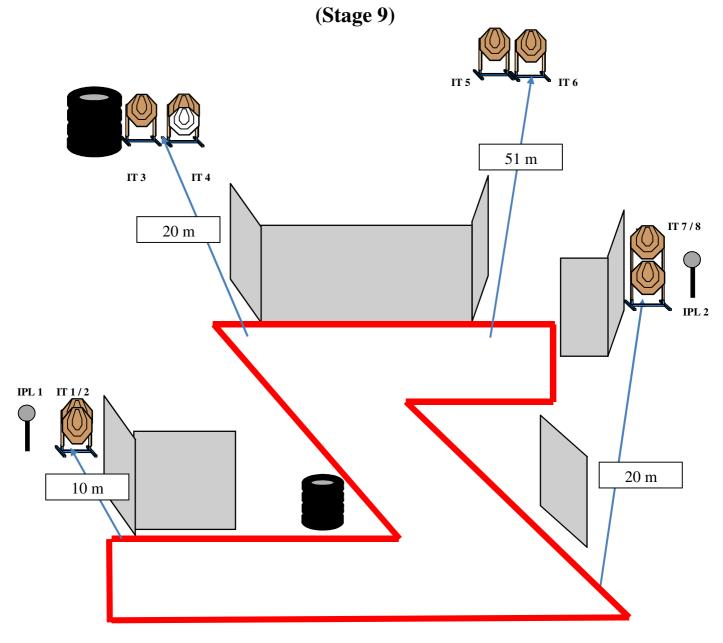


22 e 23 de março de 2024 – Guaimbê - SP – Brasil



Filie-se a essas entidades do Tiro

Stage – IPSC MINI RIFLE



Targets	8 IPSC TARGET and 2IPSC METAL PLATE
Minimum number of rounds	18
The MINI RIFLE ready condition	Loaded (Option 1)
Start Position	Standing erect, with the MINI RIFLE in the ready condition, held in both hands, stock touching the competitor at hip level, barrel parallel to the ground, trigger guard downwards, muzzle pointing downrange and with the fingers outside the trigger guard, as demonstrated.
Time Starts	Audible signal
Procedure	At the start signal engage targets.
Observation	

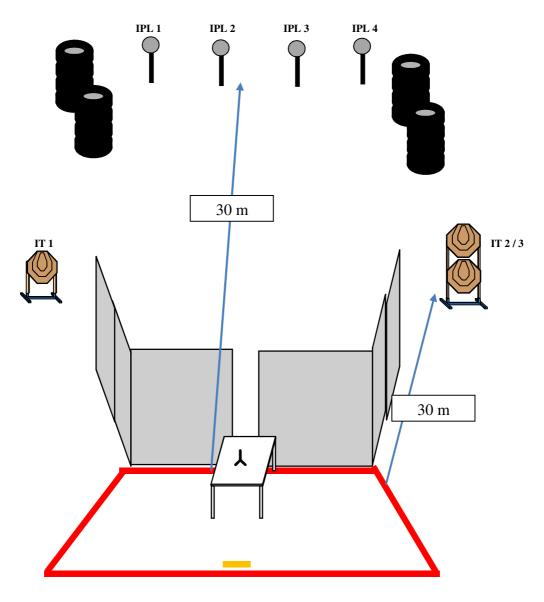


22 e 23 de março de 2024 – Guaimbê - SP – Brasil



Filie-se a essas entidades do Tiro

Stage – IPSC MINI RIFLE (Stage 10)



Targets	3 IPSC TARGET and 4 IPSC METAL PLATE
Minimum number of rounds	10
The MINI RIFLE ready condition	Loaded (OPTION 1), rifle on the table at the mark.
Start Position	Standing erect heels touching the start line, with the MINI RIFLE in the ready condition, held in both hands, stock touching the competitor at hip level, barrel parallel to the ground, trigger guard downwards, muzzle pointing downrange and with the fingers outside the trigger guard, as demonstrated.
Time Starts	Audible signal
Procedure	At the start signal engage targets.



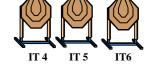
22 e 23 de março de 2024 – Guaimbê - SP – Brasil

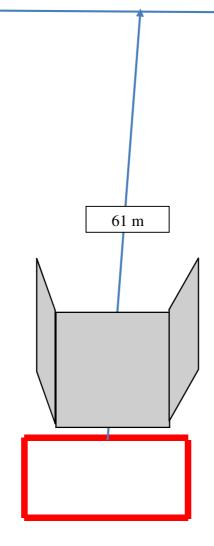


Filie-se a essas entidades do Tiro

Stage – IPSC MINI RIFLE (Stage 11)







Targets	6 IPSC TARGETS
Minimum number of rounds	12
The MINI RIFLE ready condition	Loaded (Option 1)
Start Position	Standing erect heels touching the start line, with the MINI RIFLE in the ready condition, held in both hands, stock touching the competitor at hip level, barrel parallel to the ground, trigger guard downwards, muzzle pointing downrange and with the fingers outside the trigger guard, as demonstrated.
Time Starts	Audible signal
Procedure	At the start signal engage targets.

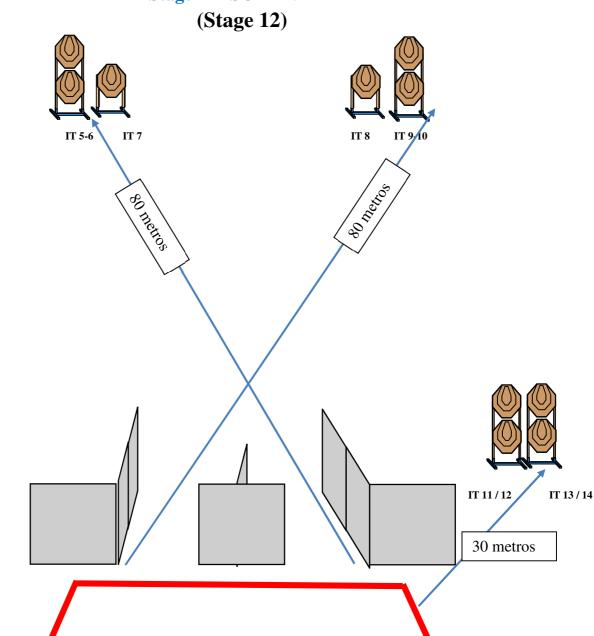


22 e 23 de março de 2024 – Guaimbê - SP – Brasil



Filie-se a essas entidades do Tiro

Stage - IPSC MINI RIFLE



Targets	14 IPSC TARGET
Minimum number of rounds	28
The MINI RIFLE ready condition	Loaded (Option 1)
Start Position	Standing erect, with the MINI RIFLE in the ready condition, held in both hands, stock touching the competitor at hip level, barrel parallel to the ground, trigger guard downwards, muzzle pointing downrange and with the fingers outside the trigger guard, as demonstrated.
Time Starts	Audible signal
Procedure	At the start signal engage targets.