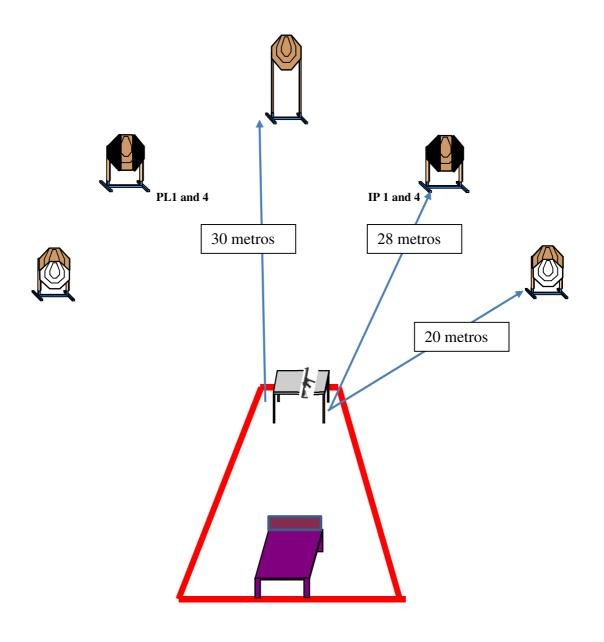


22 e 23 de março de 2024 – Guaimbê - SP – Brasil



Filie-se a essas entidades do Tiro

Stage – IPSC RIFLE (Stage 1)



Targets	5 IPSC MINI TARGET
Minimum number of rounds	5 to MAB – 10 to MAC, SAO and SAS
The RIFLE ready condition	Loaded (Option 1) Magazine full and installed (if applicable), chamber loaded, hammer and/or trigger cocked, and safety applied (i.e., the firearm is designed to have one) on the mark as shown.
Start Position	Lying in the center of the bed, face up, arms extended along the body, as shown, as demonstrated.
Time Starts	Audible signal
Procedure	At the start signal engage targets.
Observation	



Filie-se a essas entidades do Tiro

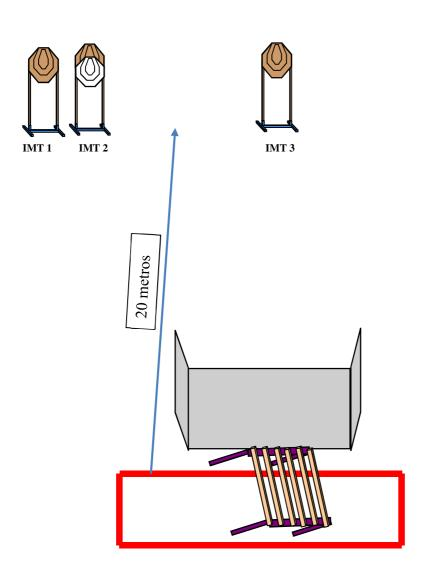
I ETAPA DO XX CAMPEONATO BRASILEIRO DE IPSC RIFLE

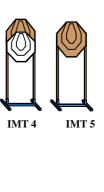
22 e 23 de março de 2024 – Guaimbê - SP – Brasil



Stage – IPSC RIFLE

(Stage 02)





Targets	5 IPSC MINI TARGET
Minimum number of rounds	5 to MAB – 10 to MAC, SAO and SAS
The RIFLE ready condition	Loaded (Option 1)
Start Position	Standing, inside the area, RIFLE held ONLY WITH THE WEAK HAND, trigger guard lowered, barrel parallel to the ground, finger off the trigger as shown, as demonstrated.
Time Starts	Audible signal
Procedure	At the starting signal, attack the targets, passing through the Cooper Tunnel.

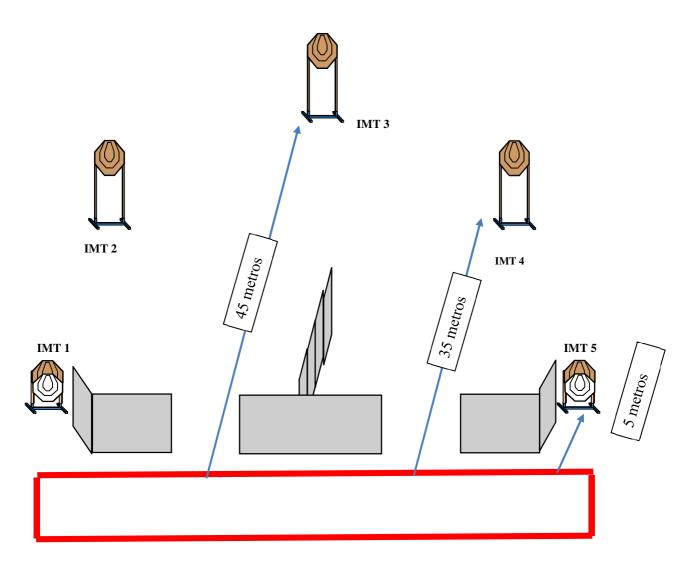


22 e 23 de março de 2024 – Guaimbê - SP – Brasil



Filie-se a essas entidades do Tiro





Targets	5 IPSC MINI TARGET
Minimum number of rounds	5 to MAB – 10 to MAC, SAO and SAS
The RIFLE ready condition	Unloaded (Option 3) Fixed magazine must be empty, detachable magazines removed and chamber must be empty. The action may be open or chosed.
Start Position	Standing erect, with the rifle in the ready condition, held in both hands, stock touching the competitor at hip level, barrel parallel to the ground, trigger guard downwards, muzzle pointing downrange and with the fingers outside the trigger guard, as demonstrated.
Time Starts	Audible signal
Procedure	At the start signal engage targets.
Observation	



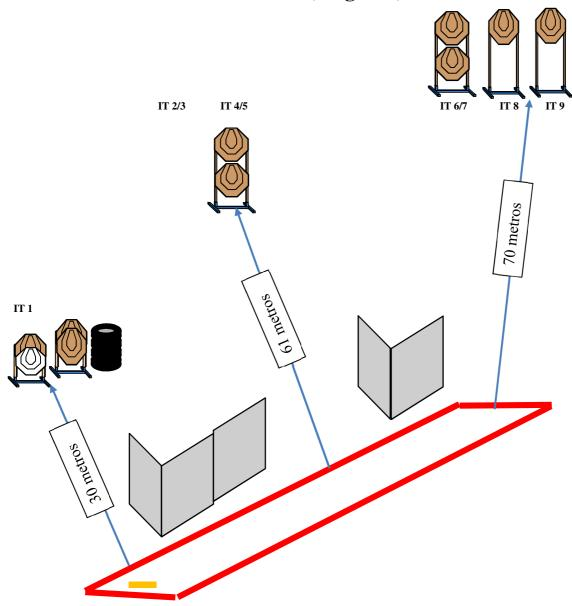
22 e 23 de março de 2024 – Guaimbê - SP – Brasil



Filie-se a essas entidades do Tiro

Stage - IPSC RIFLE

(Stage 04)



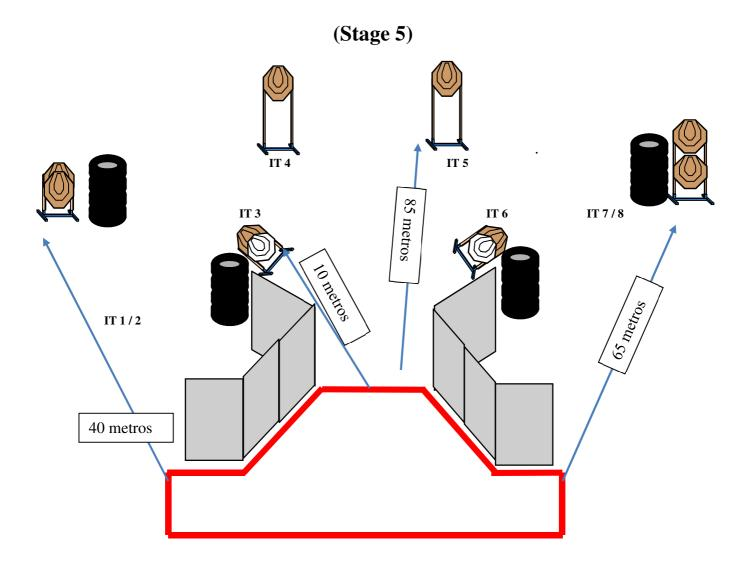
Targets	9 IPSC TARGET
Minimum number of rounds	9 to MAB – 18 to MAC, SAO and SAS
The RIFLE ready condition	Loaded (Option 1)
Start Position	Standing erect heels touching the start line, with the rifle in the ready condition, held in both hands, stock touching the competitor at hip level, barrel parallel to the ground, trigger guard downwards, muzzle pointing downrange and with the fingers outside the trigger guard, as demonstrated.
Time Starts	Audible signal
Procedure	At the start signal engage targets.
Observation	



22 e 23 de março de 2024 – Guaimbê - SP – Brasil



Filie-se a essas entidades do Tiro Stage – IPSC RIFLE



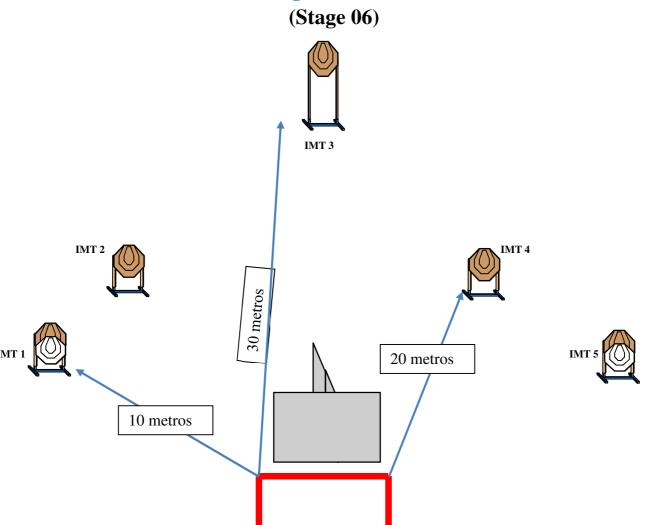
Targets	8 IPSC TARGET
Minimum number of rounds	8 to MAB – 16 to MAC, SAO and SAS
The RIFLE ready condition	Loaded (Option 1)
Start Position	Standing erect, with the rifle in the ready condition, held in both hands, stock touching the competitor at hip level, barrel parallel to the ground, trigger guard downwards, muzzle pointing downrange and with the fingers outside the trigger guard, as demonstrated.
Time Starts	Audible signal
Procedure	At the start signal engage targets.
Observation	



22 e 23 de março de 2024 - Guaimbê - SP - Brasil



Filie-se a essas entidades do Tiro



Targets	5 IPSC MINI TARGET
Minimum number of rounds	5 to MAB – 10 to MAC, SAO and SAS
The RIFLE ready condition	Unloaded (Option 3) Fixed magazine must be empty, detachable magazines
	removed and chamber must be empty. The action may be open or chosed.
Start Position	Standing, inside the area, RIFLE held ONLY WITH THE STRONG HAND,
	trigger guard lowered, barrel parallel to the ground, finger off the trigger as shown,
	as demonstrated.
Time Starts	Audible signal
Procedure	At the start signal engage targets.
Observation	

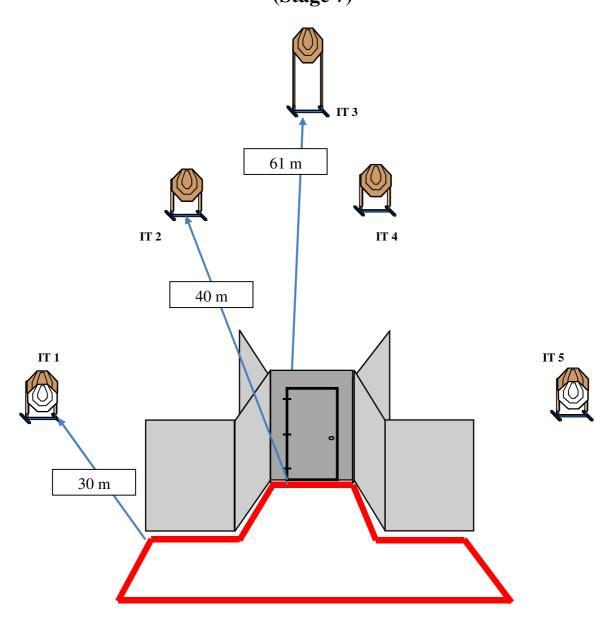


22 e 23 de março de 2024 - Guaimbê - SP - Brasil



Filie-se a essas entidades do Tiro

Stage – IPSC RIFLE (Stage 7)



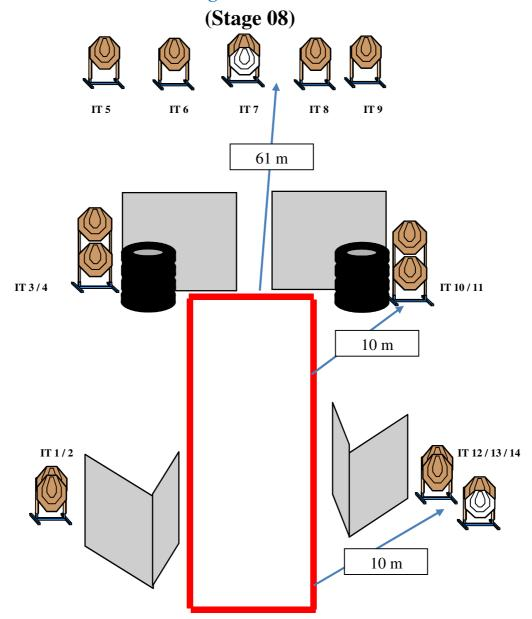
Targets	5 IPSC MINI TARGET
Minimum number of rounds	5 to MAB – 10 to MAC, SAO and SAS
The RIFLE ready condition	Loaded (Option 1)
Start Position	Standing erect, with the rifle in the ready condition, held in both hands, stock touching the competitor at hip level, barrel parallel to the ground, trigger guard downwards, muzzle pointing downrange and with the fingers outside the trigger guard, as demonstrated.
Time Starts	Audible signal
Procedure	At the starting signal, attack the targets, and the door must be opened with one hand.
Observation	



22 e 23 de março de 2024 - Guaimbê - SP - Brasil



Filie-se a essas entidades do Tiro



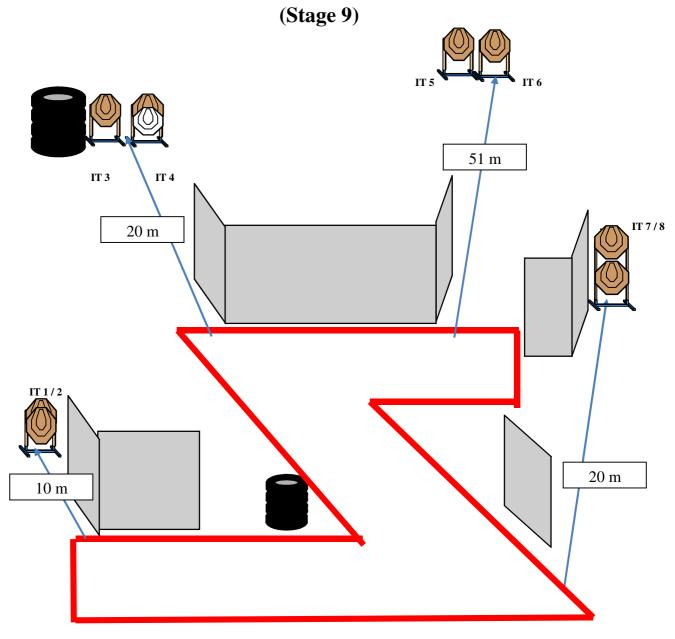
Targets	14 IPSC TARGET
Minimum number of rounds	14 to MAB – 28 to MAC, SAO and SAS
The RIFLE ready condition	Loaded (Option 1)
Start Position	Standing erect, with the rifle in the ready condition, held in both hands, stock touching the competitor at hip level, barrel parallel to the ground, trigger guard downwards, muzzle pointing downrange and with the fingers outside the trigger guard, as demonstrated.
Time Starts	Audible signal
Procedure	At the start signal engage targets.
Observation	



22 e 23 de março de 2024 – Guaimbê - SP – Brasil



Filie-se a essas entidades do Tiro



Targets	8 IPSC TARGET
Minimum number of rounds	8 to MAB – 16 to MAC, SAO and SAS
The RIFLE ready condition	Loaded (Option 1)
Start Position	Standing erect, with the rifle in the ready condition, held in both hands, stock touching the competitor at hip level, barrel parallel to the ground, trigger guard downwards, muzzle pointing downrange and with the fingers outside the trigger guard, as demonstrated.
Time Starts	Audible signal
Procedure	At the start signal engage targets.
Observation	



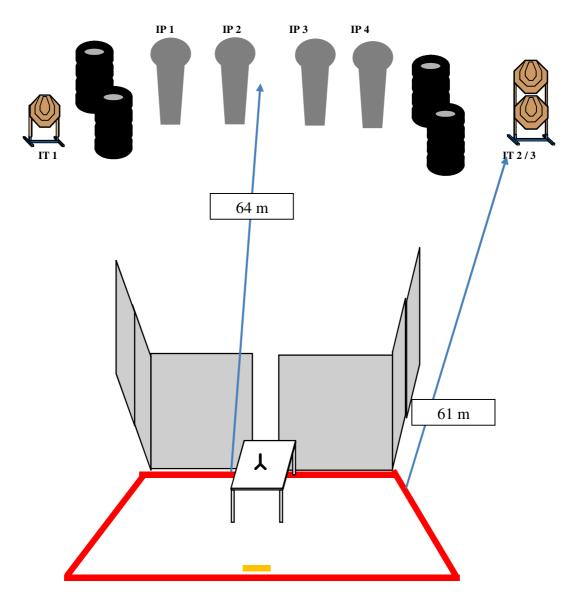
22 e 23 de março de 2024 - Guaimbê - SP - Brasil



Filie-se a essas entidades do Tiro

Stage – IPSC RIFLE

(**Stage 10**)



Targets	3 IPSC TARGET and 4 IPSC POPPERS
Minimum number of rounds	7 to MAB – 10 to MAC, SAO and SAS
The RIFLE ready condition	Loaded (OPTION 1), rifle on the table at the mark.
Start Position	Standing erect heels touching the start line, with the rifle in the ready condition, held in both hands, stock touching the competitor at hip level, barrel parallel to the ground, trigger guard downwards, muzzle pointing downrange and with the fingers outside the trigger guard, as demonstrated.
Time Starts	Audible signal
Procedure	At the start signal engage targets.



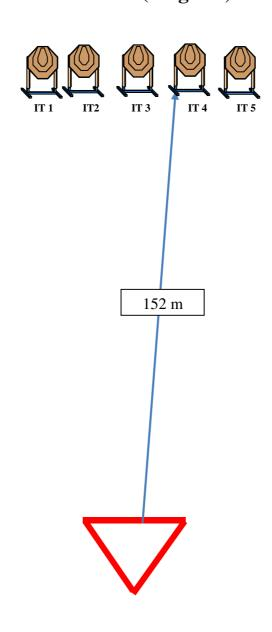


22 e 23 de março de 2024 – Guaimbê - SP – Brasil



Filie-se a essas entidades do Tiro

Stage – IPSC RIFLE (Stage 11)



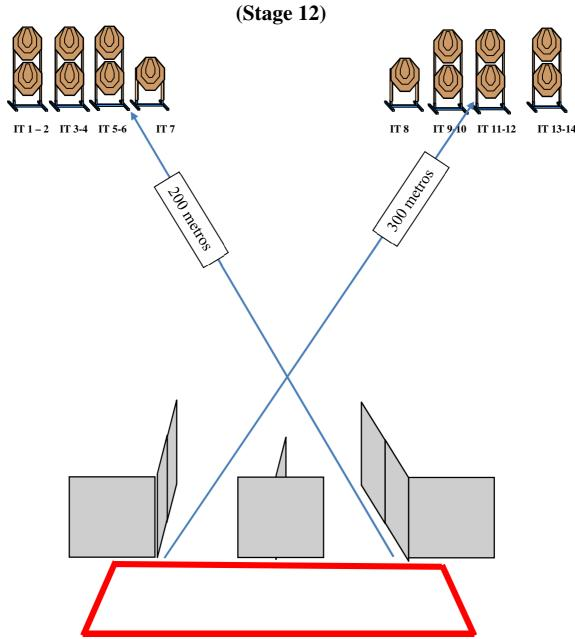
Targets	5 IPSC TARGET
Minimum number of rounds	5 to MAB – 5 to MAC, SAO and SAS
The RIFLE ready condition	Loaded (Option 1)
Start Position	Standing erect heels touching the start line, with the rifle in the ready condition, held in both hands, stock touching the competitor at hip level, barrel parallel to the ground, trigger guard downwards, muzzle pointing downrange and with the fingers outside the trigger guard, as demonstrated.
Time Starts	Audible signal
Procedure	At the start signal engage targets.



22 e 23 de março de 2024 - Guaimbê - SP - Brasil



Filie-se a essas entidades do Tiro



Targets	14 IPSC TARGET
Minimum number of rounds	14 to MAB – 28 to MAC, SAO and SAS
The RIFLE ready condition	Loaded (Option 1)
Start Position	Standing erect, with the rifle in the ready condition, held in both hands, stock touching the competitor at hip level, barrel parallel to the ground, trigger guard downwards, muzzle pointing downrange and with the fingers outside the trigger guard, as demonstrated.
Time Starts	Audible signal
Procedure	At the start signal engage targets.
Observation	-