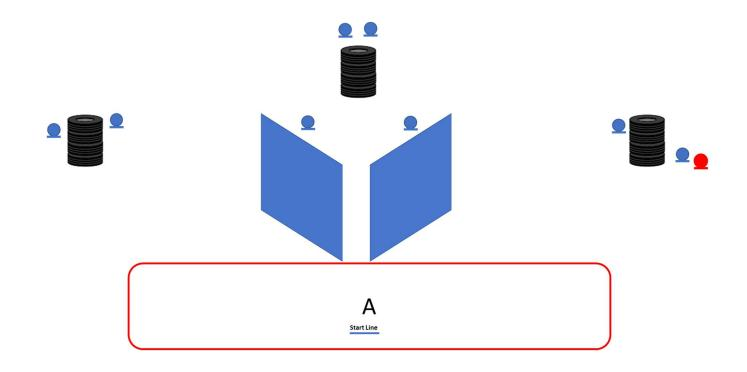






# **SHOTGUN - STAGE 1 (Pista 9 CTA)**

Targets (type & number)	8 IPSC Plates + 1 Noshoot
Minimum number of rounds	8
Ammo	Bird
The shotgun ready condition	Loaded (Option one)
Competitor Ready Condition	Standing erect with the shotgun in the ready condition held in both hands, stock touching the competitor at hip level, trigger guard downwards, muzzle pointing downrange and with the fingers outside the trigger guard, as demonstrated
Start Position	Feet touching the start line
Time starts: audible or visual signal	Audible
Procedure	After the signal shoot at the targets









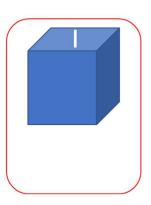
# **SHOTGUN - STAGE 2 (Pista 10 CTA)**

Targets (type & number)	3 IPSC Poppers + 3 IPSC Plates + 2 Disappearing clays
Minimum number of rounds	6 + 2 Bonus
Ammo	Bird
The shotgun ready condition	Unloaded (Option 3)
Competitor Ready Condition	Gun on the table on mark, as demonstrated
Time starts audible or visual signal	Audible
Procedure	After the signal shoot at the targets.  Popper on left will release the left bonus clay, popper on right will release the right bonus clay, each bonus will score10 points









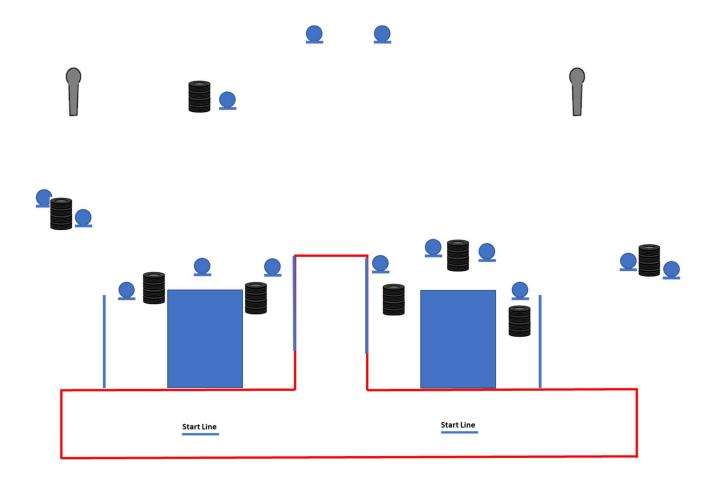






# **SHOTGUN - STAGE 3 (Pista 11 CTA)**

Targets (type & number)	14 IPSC Plates + 2 IPSC Poppers
Minimum number of rounds	16
Ammo	Bird
The shotgun ready condition	Loaded with chamber empty (Option 2)
Competitor Ready Condition	Standing erect with the shotgun in the ready condition held in both hands, stock touching the competitor at hip level, trigger guard downwards, muzzle pointing downrange and with the fingers outside the trigger guard, as demonstrated
Start Position	Foot touching the Start Line
Time starts: audible or visual signal	Audible
Procedure	After the signal shoot at the targets



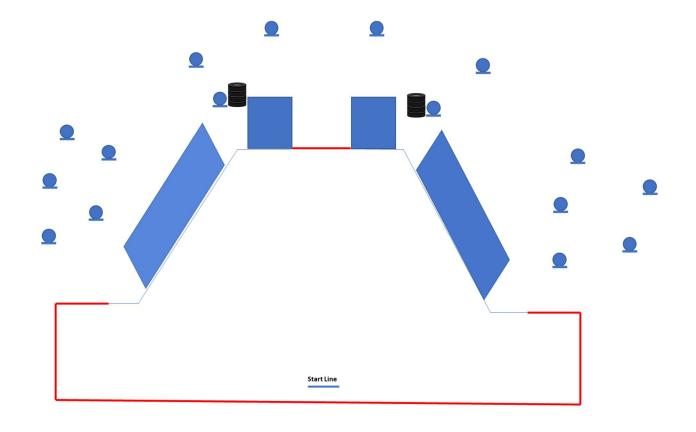






# **SHOTGUN - STAGE 4 (Pista 12 CTA)**

Targets (type & number)	16 IPSC plates
Minimum number of rounds	16
Ammo	Bird
The shotgun ready condition	Loaded (Option one)
Competitor Ready Condition	Standing erect with the shotgun in the ready condition held in both hands, stock touching the competitor at hip level, trigger guard downwards, muzzle pointing downrange and with the fingers outside the trigger guard, as demonstrated
Start Position	toes touching the start line
Time starts audible or visual signal	Audible
Procedure	After the signal shoot at the targets







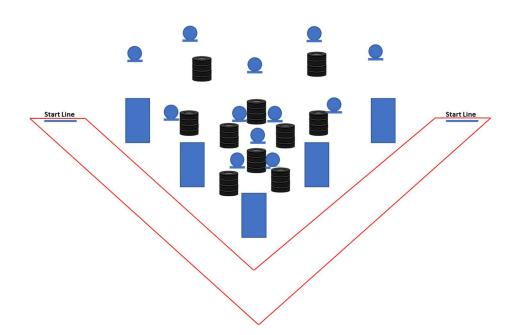


# **SHOTGUN - STAGE 5 (Pista 13 CTA)**

Targets (type & number)	16 IPSC Plates
Minimum number of rounds	16
Ammo	Bird
The shotgun ready condition	Loaded (Option one)
Competitor Ready Condition	Standing erect with the shotgun in the ready condition held in both hands, stock touching the competitor at hip level, trigger guard downwards, muzzle pointing downrange and with the fingers outside the trigger guard, as demonstrated
Start Position	toes touching the start line
Time starts: audible or visual signal	Audible
Procedure	After the signal shoot at the targets









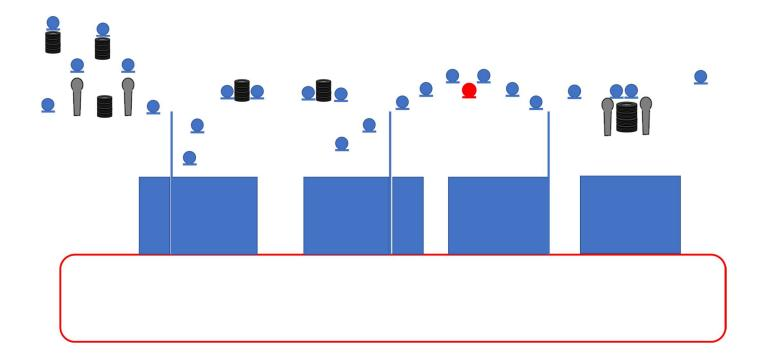




# **SHOTGUN - STAGE 6 (Pista 7 CTA)**

Targets (type & number)	24 IPSC Plates + 4 IPSC Poppers + 1 Noshoot
Minimum number of rounds	28
Ammo	Bird
The shotgun ready condition	Loaded (Option one)
Competitor Ready Condition	Standing erect with the shotgun in the ready condition held in weak hand, stock touching the competitor at hip level, trigger guard downwards, muzzle pointing downrange and with the fingers outside the trigger guard, as demonstrated
Start Position	
Time starts: audible or visual signal	Audible
Procedure	After the signal shoot at the targets.
	Open the door with your hands only.

Pista 6



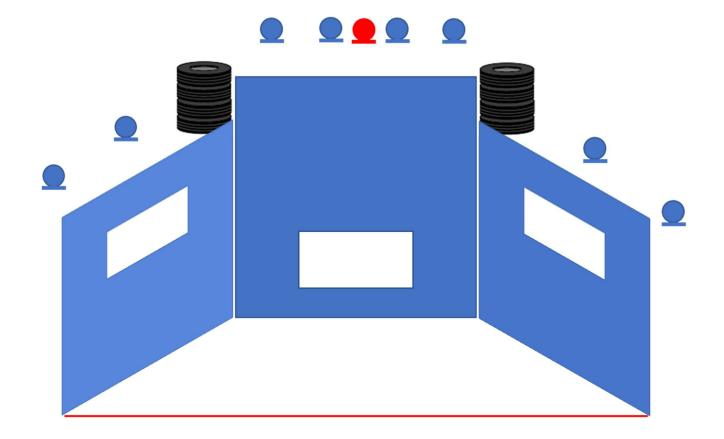






# **SHOTGUN - STAGE 7 (Pista 6 CTA)**

Targets (type & number)	8 IPSC Plates and 1no-Shoot
Minimum number of rounds	8
Ammo	Bird
The shotgun ready condition	Loaded (Option one)
Competitor Ready Condition	Standing erect with the shotgun in the ready condition held in both hands, stock touching the competitor at hip level, trigger guard downwards, muzzle pointing downrange and with the fingers outside the trigger guard, as demonstrated
Start Position	
Time starts: audible or visual signal	Audible
Procedure	After the signal shoot at the targets



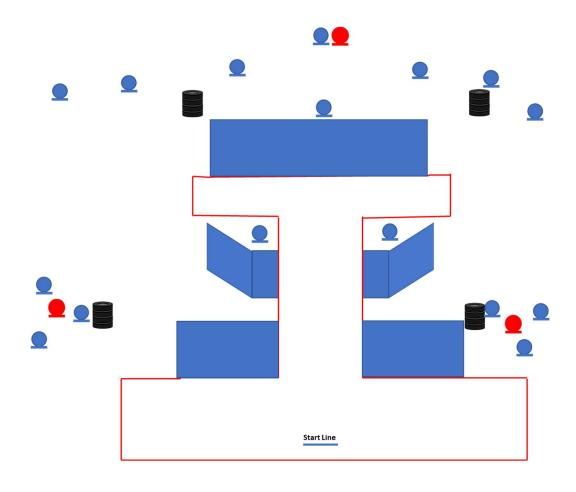






# **SHOTGUN - STAGE 8 (Pista 14 CTA)**

Targets (type & number)	16 IPSC Plates + 3 no-Shoots
Minimum number of rounds	16
Ammo	Bird
The shotgun ready condition	Loaded (Option one)
Competitor Ready Condition	Standing erect with the shotgun in the ready condition held naturally in the strong hand only, barrel parallel to the ground, trigger guard downwards, muzzle pointing downrange with fingers outside the trigger guard and weak hand hanging naturally at the side., as demonstrated
Start Position	Foot touching the start line
Time starts: audible or visual signal	Audible
Procedure	After the signal shoot at the targets,



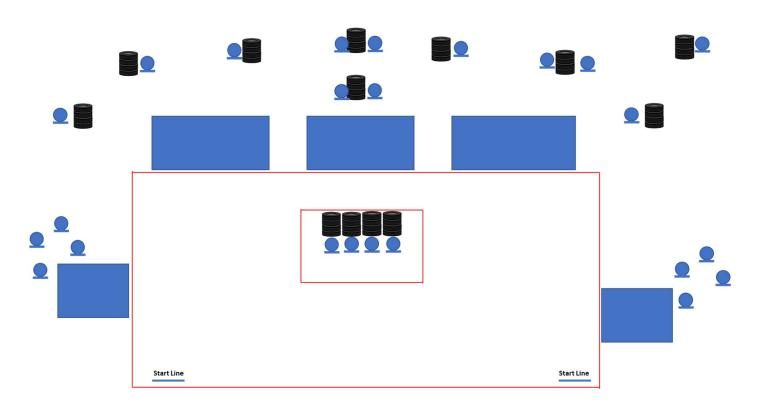






# **SHOTGUN - STAGE 9 (Pista 15 CTA)**

Targets (type & number)	24 IPSC Plates
Minimum number of rounds	24
Ammo	Bird
The shotgun ready condition	Loaded (Option one)
Competitor Ready Condition	Standing erect with the shotgun in the ready condition held in both hands, stock touching the competitor at hip level, trigger guard downwards, muzzle pointing downrange and with the fingers outside the trigger guard, as demonstrated
Start Position	Heels touching the start line
Time starts: audible or visual signal	Audible
Procedure	After the signal shoot at the targets



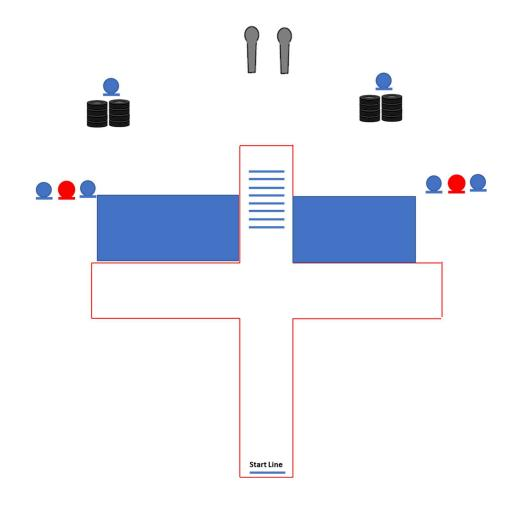






# **SHOTGUN - STAGE 10 (Pista 17 CTA)**

Targets (type & number)	6 IPSC Plates + 2 Poppers + 2 no-Shoots
Minimum number of rounds	8
Ammo	Bird
The shotgun ready condition	Loaded with chamber empty (Option 2)
Competitor Ready Condition	Standing erect with the shotgun in the ready condition held in both hands, stock touching the competitor at hip level, trigger guard downwards, muzzle pointing downrange and with the fingers outside the trigger guard, as demonstrated
Start Position	Heels touching the start line
Time starts: audible or visual signal	Audible
Procedure	After the signal shoot at the targets
	Be careful with the Cooper Tunnel



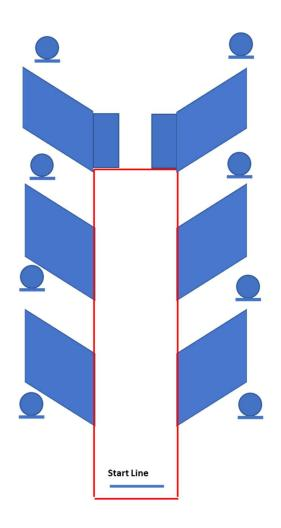






# **SHOTGUN - STAGE 11 (Pista 18 CTA)**

Targets (type & number)	8 IPSC Plates
Minimum number of rounds	8
Ammo	Bird
The shotgun ready condition	Loaded (Option one)
Competitor Ready Condition	Standing erect with the shotgun in the ready condition held in both hands, stock touching the competitor at hip level, trigger guard downwards, muzzle pointing downrange and with the fingers outside the trigger guard, as demonstrated
Start Position	Heels touching start line
Time starts: audible or visual signal	Audible
Procedure	After the signal shoot at the targets









# **SHOTGUN - STAGE 12 (Pista 31 CTA)**

Targets (type & number)	3 IPSC Targets + 3 IPSC Poppers
Minimum number of rounds	6
Ammo	Slug
The shotgun ready condition	Loaded (Option one)
Competitor Ready Condition	Standing erect with the shotgun in the ready condition held in both hands, stock touching the competitor at hip level, trigger guard downwards, muzzle pointing downrange and with the fingers outside the trigger guard, as demonstrated.
Time starts: audible or visual signal	Audible
Procedure	After the signal shoot at the targets

